

Provider Support Manual for 2017 to 2018

Version 3.1

This document contains guidance to support providers to meet requirements and make ILR data returns during the 2017 to 2018 funding year.

Febuary 2018

Of interest to those responsible for collection of ILR data, making data returns, data specification implementation, and MI system design.

Document history

- **Version 1** Published July 2017. Changes from the 2016 to 2017 provider support manual are highlighted in yellow.
- Version 2 Published September 2017. Changes from version 1 are highlighted in green. This version includes the apprenticeship guidance in section 6 and field collection tables for apprenticeships in section 13.
- **Version 3** Published Febuary 2018. Changes from version 2 are highlighted in blue.

For 2017 to 2018, references to the Education Funding Agency (EFA) and the Skills Funding Agency (SFA) have been updated to reflect the merger of these agencies into the Education and Skills Funding Agency (ESFA). This means that some descriptions have changed slightly, but the ILR codes behind them have not changed. The table below summarises the changes:

Previous description	New description				
Funding models					
16-19 EFA	16-19 (excluding apprenticeships)				
Other SFA	Other Adult				
Other EFA	Other 16-19				
Source of f	Source of funding				
Skills Funding Agency (SFA)	Education and Skills Funding Agency (ESFA) – Adult				
Education Funding Agency (EFA)	Education and Skills Funding Agency (ESFA) – 16-19				

Contents

Section	ection 1 How to use this manual		8
Section	ո 2	Introduction to the ILR	9
2.1	Wh	at is the ILR?	9
2.2	Wh	at is ILR data used for?	9
2.3	Wh	o is required to make ILR data returns?	10
2.4	Co	verage of the ILR	11
2.4	4.1	16-19 funding (excluding apprenticeships)	11
2.4	4.2	Adult skills funding	12
2.4	4.3	Other 16-19 and Other Adult skills funding	12
2.4	4.4	Apprenticeships	12
2.4	4.5	Community Learning	12
2.4	4.6	European Social Fund (ESF)	13
2.4	4.7	Traineeships	14
2.4	4.8	Learning that is not funded by the ESFA	14
2.4	4.9	Subcontracted provision	16
Section	า 3	Collecting and submitting ILR data	17
3.1	Dat	ta management principles for ILR completion	17
3.2	Ho	w should I collect ILR data?	18
3.3	Ho	w do I send data to the ESFA?	19
3.3	3.1	File compression	19
3.3	3.2	ILR file transmission	20
3.3	3.3	The impact of incomplete information	20
3.3	3.4	The Funding Information System (FIS)	20
3.3	3.5	Combining ILR files: amalgamation	21
3.3	3.6	Data validation	22
3.3	3.7	Earnings adjustment statement (EAS)	24
3.4	Wh	en do I send data to the ESFA?	25
Section	ո 4	Completing the ILR: guidance for all provision	26
4.1	Wh	at to include	26
4.1	1.1	Completing the final return for 2017 to 2018	27
4.2	The	e ILR data model	28

4.	3	Lea	rner details: completing the Learner entity	28
	4.3	.1	Learner reference numbers	29
	4.3	.2	Pre-merger UKPRN	29
	4.3	.3	Ethnicity	30
	4.3	.4	Planned learning hours	30
4.	4	Red	ording learner contact details	32
	4.4	.1	Postcode prior to enrolment	32
4.	5	Red	ording learner contact preference	32
4.	6	Red	ording learner learning difficulties, disabilities (LLDD) and health problems	33
4.	7	Red	ording Learner Funding and Monitoring	34
4.	8	Emp	ployment status	35
	4.8	.1	Structure of the Employment status records	35
	4.8	.2	Recording employment status	36
	4.8	.3	Collecting employment status data	37
	4.8	.4	Learner eligibility	39
4.	9	Red	ording learning aims: completing the Learning Delivery entity	40
	4.9	.1	Recording programme aims	40
	4.9	.2	Recording non-regulated provision	41
	4.9	.3	Searching for learning aims	42
	4.9	.4	Recording proxy learning aims	42
	4.9	.5	Subcontracted or partner UKPRN	43
	4.9	.6	Additional delivery hours	43
	4.9	.7	Funding adjustment for prior learning and Other funding adjustment	44
	4.9	.8	Completion status	45
	4.9	.9	Withdrawal reason	45
4.	10	R	ecording Learning Delivery Funding and Monitoring	46
	4.1	0.1	Recording source of funding	50
4.	11	R	ecording work placements	52
4.	12	R	ecording Higher Education (HE) data	53
4.	13	R	ecording Learner Destination and Progression	55
	4.1	3.1	When to collect and return Destination and Progression data	56
	4.1	3.2	Updating destination and progression records	57

Section	า 5	Completing the ILR: recording learner changes	59
5.1	Со	rrecting errors	59
5.1	1.1	Correcting data errors after 2016 to 2017 hard close	59
5.1	1.2	Correcting data for reasons other than data errors	60
5.2	Re	cording changes to a learner's details	60
5.3	Re	cording changes to a learner's programme or learning aim	61
5.3	3.1	Changes to learning aims within the funding qualifying period	61
5.3	3.2	Changes to the Learning start and end dates	61
5.3	3.3	Recording learner absence or withdrawal	61
5.4	Re	cording breaks in learning, transfers and restarts	62
5.4	1.1	Recording agreed breaks in learning	62
Qι	ıalifi	cation Achievement Rates (QARs) and breaks in learning	64
5.4	1.2	Recording learner transfers	64
5.4	1.3	Recording restarts (without an agreed break in learning)	67
5.5	Re	cording learning outcomes	68
5.5	5.1	Recording retakes and resits	68
5.6	Но	w to delete records	69
Section	n 6	Completing the ILR: recording apprenticeship programmes	70
6.1	Gu	idance for all apprenticeship programmes	70
6.1	1.1	Recording employment status for apprenticeships	70
6.1	1.2	Recording learning aims for apprenticeship programmes	72
6.1	1.3	Recording apprenticeship frameworks	74
6.1	1.4	Recording apprenticeship standards	74
6.1	1.5	Recording Higher Education (HE) data	74
6.1	1.6	Apprenticeship training agencies (ATAs)	75
6.1	1.7	Recording changes to learning aims	76
6.1	1.8	Recording higher and degree apprenticeships	76
6.1	1.9	Requirements for Higher Education Institutions (HEIs)	76
6.2	Ad 77	ditional guidance for apprenticeship frameworks recorded on Funding i	model 35
6.3	Ad 82	ditional guidance for apprenticeship standards recorded on Funding mo	odel 81

6.4 Fundi	ng mo	onal guidance for apprenticeship frameworks and standards record del 36	ea on 91
6.4	.5 Fı	unding model 36: recording changes	97
Section	7 C	ompleting the ILR: recording traineeship programmes	105
7.1	Traine	eeships for 16 to 18 year olds	105
7.2	Traine	eeships for 19 to 24 year olds	106
7.3	Work	experience	106
7.4	Work	preparation	107
7.5	Traine	eships that spread across more than one teaching year	107
7.6	Recor	ding completion, achievement and retention	108
7.7	Recor	ding early leavers and transfers	109
7.8	Recor	ding destination and progression information	109
Section	8 C	ompleting the ILR: recording 16-19 study programmes	111
8.1	Plann	ed hours fields	111
8.1	.1 C	hanges to planned hours	112
8.2	GCSE	qualification grades	113
8.3	GCSE	maths and English condition of funding	113
8.4	Recor	ding a core aim	113
8.5	Recor	ding High Needs Students	114
8.5	.1 A	dditional guidance for special post-16 institutions	115
8.6	Recor	ding work experience	116
8.6	.1 <mark>W</mark>	ork experience and planned hours	116
8.6	.2 R	ecording work experience that crosses multiple teaching years	117
8.7	Early	leavers and transfers	117
Section	9 C	ompleting the ILR: ESF funded learning aims	118
9.1	Recor	ding ESF data in the ILR	118
9.1	.1 R	eturning ESF data and destination data	120
9.2	ESF v	alidation and eligibility checks	120
9.3	Suppl	ementary data collection	120
9.4	Amen	ding submitted data	121
9.5	Match	funding	121
Section	10	Completing the ILR: Recording A and AS levels	122

Section 11 Completing the ILR: Recording Household situation		126
11.1 \	When to use the Household situation codes	127
11.2	Definitions used for Household data	128
Section 12	Further information	129
12.1 F	Related documents	129
12.2	Support available	129
12.3	Top tips	130
Section 13	Field collection requirements tables	131
13.1	16-19 funded learning (excluding apprenticeships)	131
13.2 A	Adult skills funded learning	133
13.3 E	ESF funded learning	134
13.4	Community Learning funded learning	135
13.5 A	Advanced Learner Loans funded learning	136
13.6 N	Non-funded learning	137
13.7	Traineeship programmes	138
13.8 App	prenticeships	142

Section 1 How to use this manual

- 1. This manual is intended to provide additional guidance to support you to meet the requirements for Individualised Learner Record (ILR) data returns in 2017 to 2018. The document includes detailed guidance and examples for completing the ILR for different types of learning provision and in different scenarios, in some cases worked examples relating to funding are provided.
- 2. Not all of the guidance in this document will be relevant for all training organisations or learning providers, and you do not need to read all of the guidance in the document. For example, if you do not deliver traineeships then you do not need to read the guidance about recording traineeship programmes. You should refer to the sections that are relevant to you, the training you deliver and the data you need to record on the ILR.
- 3. We recommend that new providers read *Section 2 Introduction to the ILR*. Existing providers should be familiar with the content of this section, but may find it useful for new staff or to refresh your knowledge.
- 4. As identified in the Document History section at the start of this manual, changes are made in each new version. It is highly recommended that you check the changes made in each version as these may impact on the ILR data you return.

1.1 **Terminology**

- 5. In the guidance that follows, the terms 'we', 'our', 'us' and 'ESFA' all refer to the Education and Skills Funding Agency.
- 6. When we refer to 'you' or 'providers' this includes colleges, Higher Education Institutions, training organisations, local authorities and employers who receive funding from us or through Advanced Learner Loans from the Student Loans Company (SLC) to deliver education and training.
- 7. For 'direct grant funded' employers and 'employer-providers', any guidance addressed to 'you' or 'providers' applies to your organisation and the training you are delivering.
- 8. The generic term 'apprenticeship' is used to refer to all types of apprenticeship (frameworks and standards), unless we state otherwise.

Section 2 Introduction to the ILR

2.1 What is the ILR?

- 9. The Individualised Learner Record (ILR) is an on-going collection of data about learners and the learning undertaken by them from learning providers in the Further Education (FE) and Skills sector.
- 10. The FE and Skills sector includes: Further Education Colleges, former External Institutions, Sixth Form Colleges, Training Organisations, Local Authorities, Academies, and Voluntary and Community Organisations.
- 11. The data collected in the ILR for each teaching year is detailed in the *Specification* of the *Individualised Learner Record* and the associated documents. The <u>ILR</u> documents for 2017 to 2018 are listed below:

Document	Description
ILR specification for 2017 to 2018	Technical specification of the Individualised Learner Record for 2017 to 2018
Validation rules	Spreadsheet of validation rules and accompanying guidance
Learning delivery monitoring codes	List of the Learning delivery monitoring (LDM) codes for use in the Learning Delivery Funding and Monitoring fields
Appendix A	Data collection timetable
Appendix B	Migration mapping from 2016/17 to 2017/18 format
Appendix C	Valid postcode format
Appendix D	Higher Education Domicile codes
Appendix F	Privacy notice
Appendix G	Prior attainment levels
Appendix H	Learning aim class codes
Appendix L	Standard occupational classification (SOC) 2000/2010 codes
Appendix Q	List of codes for learning outcome grades

12. The ILR specification defines what data is collected for each teaching year. For ILR purposes, the teaching year runs from 1 August to 31 July.

2.2 What is ILR data used for?

- 13. Data underpins funding and commissioning decisions, and also underpins and informs the work of Ofsted and other agencies. When aggregated, it presents the progress and position of the sector to sponsoring departments and to the Government, thereby informing policy making decisions.
- 14. Data recorded on the ILR return is used to calculate funding earned by providers and to enable comparison of actual volumes and costs against contracted levels.
- 15. The data provides management information, including performance indicators, which are used to manage the current programmes and also to assist with the development of future programmes.

- 16. The data gathered provides information about the effectiveness of the learning programmes in terms of who they reach, what learning they receive and what outcomes are subsequently achieved.
- 17. The data collected in the ILR is also used to ensure that the public money distributed through the ESFA is being spent in line with government targets for quality and value for money, for planning, and to make the case for the sector in seeking further funding. Specifically, the data is used to:
 - monitor individual providers' delivery against allocation or contract
 - inform local decisions about plans and provision
 - monitor progress to targets
 - to give the ESFA assurance that the funding rules are being followed
 - inform national planning, including policy development and modelling
 - calculate actual funding earned
 - monitor quality of provision and evaluate the effectiveness of providers across the sector
 - make the case to government for levels of funding appropriate to the sector
 - demonstrate the outcomes of distribution of government funds.
- 18. The data will be analysed in relation to:
 - demographic trends
 - participation and achievement rates
 - local labour market requirements
 - strategic planning targets.
- 19. These analyses will enable the funding bodies to:
 - influence curriculum and capital investment within providers for the benefit of the local economy
 - engage with providers in medium and long term strategic planning.
- 20. The ESFA holds ILR data in a single national data collection database. This database contains the most up-to-date ILR data for each provider. At certain points in the year, the ESFA will extract data from this national ILR database for the purposes above.

2.3 Who is required to make ILR data returns?

- 21. ILR returns are required from providers who receive funding directly from the ESFA, or through Advanced Learner Loans.
- 22. Providers are grouped into two broad types for ILR collection purposes, these are:
 - Colleges (also referred to as 'grant funded' providers in some cases) this type covers:
 - Further education corporations established under the Further and Higher Education Act 1992, covering GFE's, Tertiary, Sixth-form, Specialist Colleges, and Academies
 - Sixth Form Colleges established under the ASCL Act 2009
 - Local authorities (county, borough, district and city councils and unitary authorities in England)
 - Higher Education Institutions (HEIs).

- Training organisations (also referred to as 'contract funded' providers in some cases) – this type relates to:
 - An organisation whose main area of business is education and/or training, but which is not a college or local authority
 - A 'loans only' training provider with a facility to deliver only Advanced Learner Loans funded provision.

2.4 Coverage of the ILR

- 23. All providers must return ILR data for learners for whom they receive direct funding from the ESFA through any of the following funding models:
 - 16-19 (excluding apprenticeships)
 - Adult skills
 - Community learning
 - European Social Funding (ESF)
 - Apprenticeships (from 1 May 2017)
 - Other Adult funding, or
 - Other 16-19 funding
- 24. This includes learners who are subcontracted out to other providers, see *section* 2.4.9.
- 25. There are some circumstances in which learners who are not funded by the ESFA must be included in ILR returns. See *section 2.4.8* for more details.
- 26. Providers must also return ILR data for learners who are financed by Advanced Learner Loans. See the *Advanced Learner Loans* section for further details about the data requirements for loans learners.

2.4.1 16-19 funding (excluding apprenticeships)

- 27. The 16-19 funding model (previously called '16-19 EFA funding') funds non-apprenticeship provision for:
 - 14 to 16 year olds who are directly recruited into eligible FE institutions,
 - electively home educated (EHE) students of compulsory school age who are enrolled at any FE institution,
 - 16 to 19 year olds,
 - learners aged 19 or over who are continuing a programme they started aged 16, 17 or 18, and
 - non-apprenticeship learners aged 19 to 24 who have an Education Health and Care Plan.
- 28. See the ESFA 16 to 19 education funding regulations for full details of 16-19 ESFA funding, and the high needs funding arrangements 2017 to 2018.
- 29. All learning aims undertaken as part of a study programme must be recorded on the ILR.
- 30. ESFA 16-19 funded study programmes are recorded using code 25 in the Funding model field.
- 31. See Section 8 Completing the ILR: recording 16-19 study programmes for further details about recording data for ESFA 16-19 funded study programmes.

2.4.2 Adult skills funding

- 32. The Adult skills funding model supports flexible and responsive provision to learners and employers, including:
 - Qualifications and non-regulated learning including traineeships for 19 to 24
 year olds, and learning and learner support funding that is funded through
 the Adult Education Budget, and
 - Apprenticeship frameworks (including 16-18 apprentices) started prior to 1 May 2017.
- 33. Adult skills funded learning is recorded using code 35 in the Funding model field.
- 34. If the learner is 19 years old or over when they start, the learning is at level 3 to 6, and it is not an Advanced-Level or Higher Apprenticeship, then the provision is not supported by the Adult skills funding model but may be supported by a Loan (see the Advanced Learner Loans section below).

2.4.3 Other 16-19 and Other Adult skills funding

- 35. Funding model code 81 must be used to record all learning aims for:
 - Apprenticeship standards started prior to 1 May 2017, funded through the Trailblazer funding model
 - All other Adult skills funded provision that is not funded by the Adult skills, ESF or Community learning funding models.
- Learning aims started on or after 1 August 2013 that are delivered through funding models 81 and 82 should be identified using a Learning Delivery Monitoring code recorded in the Learning Delivery Funding and Monitoring (FAM) fields. You will be informed which code to use. This does not apply to apprenticeship standards.

2.4.4 Apprenticeships

- 37. Apprenticeship frameworks and standards can be delivered at different levels, including: Intermediate-level Apprenticeships, Advanced-level Apprenticeships, and Higher and Degree Apprenticeships.
- 38. All apprenticeship programmes on the ILR are comprised of a programme aim and one or more component aims. For apprenticeship frameworks, these component aims are: competency, knowledge and functional skills aims.
- 39. See *Section 6* for guidance about recording apprenticeship programmes on the ILR.
- 40. For new apprenticeship programmes started on or after 1 May 2017, these must be recorded using Funding model code 36. This includes both apprenticeship frameworks and apprenticeship standards.

2.4.5 Community Learning

- 41. Community Learning funding is for learners aged 19 and over. Learners who are under 19 years old should only be funded where they are the parent, guardian or carer on a family learning programme. If the parent, guardian or carer is under 16 years of age, providers should keep documentation for audit purposes, as this is an 'exceptional case'.
- 42. The funding rules for Community Learning are set out in the <u>Adult education</u> budget funding rules 2017 to 2018.

- 43. For Community Learning activity claimed using the 'non-formula funded' approach, ILR data must be recorded using Funding model code 10 and Learning Delivery FAM records to identify Personal and Community Development Learning (PCDL), Neighbourhood Learning in Deprived Communities (NLDC), Wider Family Learning (WFL), or Family English, Maths and Language (FEML).
- 44. For activity similar to Community Learning delivered through the Adult Education Budget (AEB) formula funded approach, you do not need to record these Learning Delivery FAM codes, but must follow the requirements for the Adult skills funding model (Funding model 35) set out in the ILR specification and this guidance document.
- 45. Community Learning provision that is subcontracted to an FE College by a local authority must be recorded by the College using code 99 in the Funding Model field, with a Learning Delivery FAM code of SOF108.
- 46. The data collection requirements are the same for all non-formula Community Learning provision, regardless of whether it is directly funded or subcontracted by a local authority (Funding model 10, or Funding model 99 and Source of funding 108).

Recording Family English, Maths and Language

- 47. All provision recorded as Family English, Maths and Language (FEML) must meet the definition of FEML provision in the ILR specification.
- 48. FEML provision must be identified in the Learning Delivery FAM fields using the applicable codes:
 - For FEML, learning aims delivered and formula funded through the AEB (Funding model 35) are recorded using code FLN1
 - For non-formula funded FEML learning aims delivered through the Community Learning funding model (Funding model 10), record using code ASL3.

2.4.6 European Social Fund (ESF)

- 49. ESF funded learning is identified in the ILR using Funding model code 70.
- 50. ILR data provides information to manage and calculate ESF funding. The data derived is also used to manage and monitor ESF funded provision and to inform the development of future policy. Where relevant, the data is also used to substantiate ESF funding claims.
- 51. ILR data is also used to produce the ESF Programme Management Information (MI), which is submitted with each ESF claim to the ESF Managing Authority and then to the European Commission. For the 2014 to 2020 ESF Programme, the MI for common outputs and results indicators is set by Regulation (EU) No 1304/2013 of the European Parliament and Council. The ESFA has a statutory obligation to collect this information for ESF funded learners and those learners that are used, or could potentially be used, as match funding.
- 52. Section 9 contains guidance on ESF funded learning aims, including match funding and amending data.

2.4.7 Traineeships

- 53. The traineeship programme helps unemployed young people aged 16-24 to develop the necessary skills and experience to progress to an apprenticeship or long-term work.
- 54. Traineeships are funded through both the 16-19 funding model and Adult skills funding model.
- 55. See Section 7 for full details of how to record a traineeship on the ILR.

2.4.8 Learning that is not funded by the ESFA

- 56. All providers must return an ILR for Higher Education Funding Council for England (HEFCE) funded learners.
- 57. There are also some circumstances, detailed below, in which non-funded learners are included in the ILR.

Requirements for Further Education (FE) colleges

- 58. FE colleges must send data for <u>all</u> learners, including those that are not funded by the ESFA. This learning should be recorded as follows:
- 59. Subcontracted-in learning aims that are delivered by the college on behalf of another college or training provider who is in receipt of direct ESFA funding must be recorded using Funding model code 99 and Source of funding code 998 'Other'.
- 60. Community Learning provision that is subcontracted-in to the college by a local authority (LA) must be recorded using Funding model code 99 and Source of funding 108.
- 61. Provision where the full cost of the learning is met by the learner or their employer must be recorded on the ILR using Funding model code 99. The Source of funding does not need to be returned for this learning.

Example

A training organisation receives funding from the ESFA but subcontracts provision for 10 learners to Casterbridge College (i.e. the provision is subcontracted-in to Casterbridge).

Casterbridge College includes the 10 learners in their ILR return with the following coding:

- Funding model = 99
- Source of funding = SOF998

Non-funded apprenticeships

- Training organisations are asked to send details of apprenticeships that are not funded by the ESFA in the following circumstances:
 - where the apprenticeship programme is delivered within the terms of an ESFA contract, and
 - on a voluntary basis in other cases
- These non-funded apprenticeships need to meet the collection requirements for frameworks or standards, but don't need the Financial dataset to be recorded.

Requirements for Higher Education Institutions (HEIs)

- 64. The following requirements apply to non-apprenticeship provision only. If you are delivering apprenticeships, see *Section 6* for the data return requirements.
- 65. All HEIs that receive funding from the ESFA should make returns to the Higher Education Statistics Agency (HESA), which collects data on behalf of HEFCE.
- 66. Ideally, HEIs should send a record for a learner to one data collection agency (either in the form of student records to the HESA or in the form of ILRs to the ESFA). Where this is not possible, due to the mix of provision the learner is following, care must be exercised to ensure that records for any particular instance of study ('instance') are included in the data sent to only one of the agencies.
- 67. Where HEIs make returns to both data collection agencies, you should be aware that the EFSA will use only data returned on the ILR for funding purposes.
- 68. For learners funded through Advanced Learner Loans, HEIs <u>must</u> return ILR data to the ESFA for all Advanced Learner Loans funded provision.

Advanced Learner Loans

- 69. Advanced Learner Loans help people aged 19 or over to undertake FE learning aims at levels 3 to 6. Please refer to the <u>Advanced learner loans funding and performance management rules 2017 to 2018</u> for further information.
- 70. All providers must send ILR records for all learners and learning aims financed by an Advanced Learner Loan.
- 71. Learning aims that are financed by an Advanced Learner Loan must be recorded using Funding model code 99 and a Learning Delivery FAM code of ADL1.
- 72. Some learning aims financed by an Advanced Learner Loan may require HE data to be returned on the ILR. See *section 4.10* for the HE dataset requirements.
- 73. ILR data for Advanced Learner Loans must reflect the data held by the SLC.

Advanced Learner Loans Bursary

- 74. In addition to the Advanced Learner Loan, learners can also be in receipt of support funded through the Advanced Learner Loans Bursary Fund. The Loans Bursary Fund is a separate ESFA allocation.
- 75. The Advanced Learner Loans Bursary should be recorded on the ILR in the Learning Delivery FAM fields.
- 76. The dates for which the learner is receiving support through the loans bursary need to be recorded using the 'Date applies from' and 'Date applies to' fields. Further details of these fields are on *page 48*.
- 77. For contract funded providers and providers which only have a loans facility agreement with the ESFA, the bursary will be paid monthly based on ILR returns up to the level of your bursary allocation as set out in your loans facility agreement.
- 78. For providers funded through a grant, the bursary allocation is paid on profile and reconciled at the end of the year; any unspent funds must be repaid. If the learner requires learner support, this should also be recorded using the Learner support reason (LSR) codes in the Learner FAM fields.
- 79. Please refer to the Advanced learner loans funding and performance management

<u>rules 2017 to 2018</u> for payment and performance management arrangements.

OLASS funded learners

- 80. All learning aims delivered through the Offenders' Learning and Skills Service (OLASS) should be identified using code LDM034 in the Learning Delivery FAM fields.
- 81. These aims should be recorded with Funding model code 99.

2.4.9 Subcontracted provision

82. The requirements for returning ILR data for subcontracted provision are described below. See *section 4.9.5* for additional details about recording subcontracted provision.

Recording subcontracted-out provision (All providers)

- 83. You may deliver teaching and learning to learners that you enrol either directly or through a partnership or subcontracting arrangement with another organisation (subcontracted-out).
- 84. The Subcontracted or partnership UKPRN field must be completed to indicate if any proportion of the learning aim is delivered by a partner or subcontracted provider.
- 85. Provision funded through Advanced Learner Loans must not be subcontracted-out to other providers.

Recording subcontracted-in provision (FE colleges only)

- 86. The data requirements for subcontracted-in provision depend on the type of provider that you are subcontracted to. The following guidance applies to FE colleges only.
- 87. For provision subcontracted-in from a school or HEI:
 - You <u>should not</u> return ILR data for learners enrolled at a school even if the learners are studying provision delivered by you on behalf of the school at which they are enrolled.
 - You <u>must not</u> return ILR data for learners who are subcontracted-in from a HEI for provision at level 4 or above.
- 88. For provision subcontracted-in from another provider (not a school or HEI):
 - Learners who are subcontracted-in from another provider <u>should</u> be included in the ILR.
 - Learners who are undertaking HE provision and are subcontracted into an FE college from another FE college <u>must not</u> be included in the ILR.
 - Learning aims <u>must</u> be recorded using Funding model code 99. The Source
 of funding must be returned as code SOF998 unless the provision is
 Community Learning subcontracted from a local authority: in this case, the
 Source of funding must be SOF108.

Section 3 Collecting and submitting ILR data

3.1 Data management principles for ILR completion

89. You must adhere to the following five Data Management Principles when completing the ILR.

Principle 1: The ILR must accurately describe the provision delivered to each learner

- 90. The data you record on the ILR must accurately reflect the journey for the learner and what has happened. Inaccurate information must never be entered even where it is perceived that this would result in a more equitable claim for funding or accurate record of performance.
- 91. If no learning is delivered for a learner, then no learning should be recorded on the ILR. For example, if a learner withdraws without attending the first class, then this learner is not included on the ILR. You must not record this on the ILR with a Completion status of 'withdrawn'.

Principle 2: The ILR must accurately and comprehensively reflect what is recorded in the learner file or learning agreement

- 92. The learner file (or learning agreement) records the goals that the learner and provider have agreed. It is against these goals that provider performance, in terms of achievement rate, is measured.
- 93. It is recognised that the learning aim may be agreed during the initial period of learning for a long qualification. However, a learning aim must not be changed once set. It is reasonable to expect that the goal should be agreed as soon as possible.
- 94. Consequently, providers must agree and record the learning aim within the funding qualifying period as defined in the relevant ESFA funding documentation. There is one exception for English for speakers of other languages (ESOL).
- 95. Where a provider and learner agree to a change of aim after delivery of the aim has commenced and the funding qualifying period has passed, then this change must be recorded as a transfer in the ILR.

Principle 3: For any particular return, a provider must meet the timeliness specification

- 96. Where there is a collection reference date on the ILR data collection timetable (Appendix A), you must accurately describe in the ILR all provision delivered up to and including the collection reference date. The provider may include data for provision delivered after the collection reference date.
- 97. For ILR returns that do not have a reference date, you must return new starters, leavers and changes in a timely manner as described in *section 3.4 When do I send data to the ESFA?*
- 98. Where data describes provision to be delivered in the future, that is beyond the reference date or beyond that required to meet the timeliness standard, no one should assume this data is complete or accurate.

Principle 4: Basic pieces of information about a learner and their learning must remain constant once entered in the ILR except where the information has been entered in error.

- 99. The following fields in particular should not be changed without keeping a record of the reason for the change:
 - Planned learning hours
 - Planned employability, enrichment and pastoral hours
 - Postcode prior to enrolment
 - Learning aim reference
 - Funding model
 - Learning start date
- 100. The Learning planned end date field must not be changed once set and this is stated specifically in the ILR specification.
- 101. Where inaccurate data is sent, Principle 1 takes precedence: it is more important to correct inaccurate data than to not change fields.
- 102. Additional details about correcting data can be found in *section 5.1 Correcting* errors.

Principle 5: Providers should aim to implement data management best practice when processing learner data within their systems in order to deliver timely and accurate data in their ILR

3.2 How should I collect ILR data?

- 103. You can collect the data required to make an ILR return in whatever way you wish to and in the best way that supports your natural business processes. For example, information about a learner may be gathered on a paper enrolment form or through an online enrolment process. Much of the information about the learning aims and programmes being undertaken may be held within a Management Information System (MIS) and can be exported directly from this.
- 104. You must ensure that you collect data in line with the ILR data management principles in *section 3.1*, particularly Principle 2: the ILR must accurately and comprehensively reflect the evidence recorded in the learner file or learning agreement.
- 105. To assist you in collecting the correct data for different types of learners, a list of the fields required for each funding model is given in *Section 13*.

Data protection requirements

- 106. You should make sure that all learners have seen the Privacy Notice, which informs them about how their data will be used. The Privacy Notice can be found in Appendix F of the ILR Specification.
- 107. You should ask learners if they do not wish to be contacted for marketing, survey or research purposes and record this information in the Learner contact preference fields in the ILR.
- 108. You are required to ensure that the requirements of the Data Protection Act are maintained at all times.

Learner Files

- 109. This was previously called 'Learning Agreements'. All learners must have a learner file.
- 110. The ESFA funding rules and Advanced learner loans funding and performance management rules 2017 to 2018 provide detailed information about the requirements for the learner file for ESFA and Advanced Learner Loans funded further education.
- 111. The <u>ESFA 16 to 19 education funding regulations</u> document provides funding compliance guidance in relation to learner recruitment, existence, retention and achievement.

Paper forms

- All ILR data is required to be reported electronically to the ESFA, however you may use a paper form at the point of contact with the learner to capture data about the learner and this may form part of the learner file or learning agreement.
- 113. You are encouraged to use your own processes to gather ILR data which best meet the needs of your organisation. This may not involve the use of paper forms at all.

3.3 How do I send data to the ESFA?

- 114. ILR data must be sent to the ESFA by uploading a file in XML (extensible mark-up language) format to ESFA's secure online portal: The Hub
- 115. It is best practice to send data to the ESFA regularly and not wait until a return date to upload a file. You should upload an ILR file to the Hub early in a return period to allow enough time to resolve any validation errors and warnings.
- 116. You should produce this XML file from your MI system and upload it to the ESFA via the Hub.
- 117. If you do not have an MI system capable of generating an XML file, the ESFA provide an ILR Learner Entry Tool which can be used to create an ILR file for upload to the Hub. The Learner Entry Tool can be downloaded from the 'Useful links' section on the Hub homepage. Documentation for the tool can be accessed via the ILR webpage.
- 118. If you experience problems uploading an ILR file, you should contact the <u>ESFA</u> service desk as soon as possible.

3.3.1 File compression

- 119. We recommend that ILR files are uploaded as compressed files; compressed files, sometimes referred to as archives or .zip files, contain a version of the ILR data that is significantly smaller than the uncompressed XML file. Upload times for compressed files are shorter, which benefits all providers and contributes to maximum reliability of the service.
- 120. Each compressed file should contain one ILR XML file only. The file must not be encrypted or password protected. The name of the .zip file should be the same as the name of the XML file but with the extension .zip instead of .xml.

3.3.2 ILR file transmission

- 121. Your file transmissions must contain all Learner records, Learning Delivery records and Learner Destination and Progression records for all learners across all funding models for the year to date, for that ILR return.
- 122. Each file you submit to the Hub overwrites all previously submitted records from your organisation. This means that you cannot split your data into separate files and transmit each file separately. You cannot send records for learners funded from different funding models in separate files as these will overwrite one another.
- 123. Destination and Progression data cannot be sent in a separate file to Learner and Learning Delivery data: doing so would cause the Learner and Learning Delivery records to be deleted from the ILR database.
- 124. You must submit a single file containing all of your learner, learning and destination records for all funding models, for the year to date.
- 125. Take care to ensure that data is not overwritten in error: reports such as the 'Rule Violation Summary Report' are useful for checking that the expected number of learners and learning delivery records are in your file.
- Once you have submitted a file to the Hub it cannot be deleted, if the file contains incorrect data this can only be corrected by submitting another ILR file to overwrite the incorrect one.
- 127. The last file you submit prior to the close of an ILR return will be the one loaded into the national database for that particular return.
- 128. You may need to use the amalgamation facility in the Funding Information System (FIS) in order to create a single ILR file containing all learner records for all funding models. See *sections 3.3.4 and 3.3.5* for more information about the FIS and amalgamation.

3.3.3 The impact of incomplete information

- 129. If you sent ILR data that contains incomplete, incorrect or omitted data, this may result in the learner record not being accepted onto the national ILR database. It is essential that ILR data is completed and returned promptly, fully and accurately.
- 130. Any data for individual ESFA funded learners that is not accepted by the national ILR database will mean that the Provider Funding Report (PFR) will not show the learner's details and may result in non-payment or clawback of funding in that period for providers paid on actuals.
- 131. Funding calculations and provider payments for all ESFA funded learning aims are based directly on the data provided in the ILR. Inaccurate or late information may result in payments not being made.
- 132. You must ensure that all documentation relating to the enrolment of the learner and the record of learning activity is completed accurately and conforms to the eligibility rules of the appropriate type of learning. Funding compliance actions may be taken by the ESFA if your data and documentation do not support the eligibility of a funding claim.

3.3.4 The Funding Information System (FIS)

133. The FIS is a standalone piece of software produced by the ESFA that you can download from the Hub.

- 134. The software contains the ILR Validation rules and allows you to check your ILR data before sending it to the Hub. The FIS also contains most of the funding calculations for the ESFA and a number of funding reports which may be run and exported based on your data.
- The funding reports generated by the FIS are indicative reports. Please note that, in some cases, the results of the funding calculation for Funding model 36 may be incorrect because not all data required to accurately calculate funding can be made available in the FIS. You should refer to the Hub for your actual earnings and payments reports.
- 136. Some validation rule checks are not included in the FIS and only take place when data is uploaded to the Hub. These are rules that check external tables, such as the Unique Learner Number (ULN), Employer identifier and postcode validation.
- 137. The FIS includes a facility to amalgamate separate files to create a single XML file for all of your learners and learning delivery.
- 138. <u>Documentation</u> about the FIS including installation/uninstallation instructions and user guidance is available on GOV.UK.

3.3.5 Combining ILR files: amalgamation

- 139. If you have multiple MI systems across your organisation you will need to combine the ILR data from these separate systems into a single ILR file before you submit it to the Hub. For example, you may hold apprenticeship learners and learning aims in a separate system to Adult skills funded learners and learning aims, or have multiple internal departments that hold data separately. If this is the case, you will need to amalgamate these separate files into a single ILR file for submission to the Hub.
- 140. The FIS includes an amalgamation facility to combine multiple files to create a single XML file for all learners. You can also use your own software to create a single file.
- 141. The amalgamation facility in the FIS joins together records from multiple ILR files for learner records that have the same Learner reference number. For the records to be successfully combined into a single learner record, all the data in the Learner fields on all of the records must be the same. Any conflicting learner data will result in an amalgamation error which will need to be corrected. For example, if the Date of birth has been incorrectly recorded on one record and does not match the Date of birth on the other record then an amalgamation error will be generated and the records will not be combined.
- 142. Where data for the same learner is held in separate systems but with different Learner reference numbers, you should combine these into a single learner record. If you merge two or more records for the same learner, you may use any one of the learner's previous Learner reference numbers.
- 143. Any changes to a learner's Learner reference number from one ILR year to the next must be recorded using the Learner reference number in previous year field. This will enable data matching over multiple ILR years for a learner to be carried out for purposes such as achievement rate calculations. See the ILR Specification for 2017 to 2018 for further details and collection requirements for this field.

3.3.6 Data validation

- 144. ILR data is subject to validation checks to help ensure that the data received by the ESFA is accurate and complete. ILR files are validated at the point of transmission to the Hub or through the FIS against both the XML schema definitions and validation rules.
- 145. If any data fails the validation checks, then the learner record and all associated records for that learner are rejected. Rejected records are not loaded into the national ILR database and do not generate funding; these records are reported on the rule violation report.
- 146. The FIS does not run all validation checks: rules that rely on external tables such as postcode or Unique Learner Number tables are not included in the FIS. These checks only take place when you upload data to the Hub.
- 147. The <u>ILR validation rules for 2017 to 2018</u> document includes details about the error condition for each rule and the ILR data it checks. The validation rule document includes a column named "Hub Only", which identifies rules that are not included in FIS and are only run when data is submitted to the Hub.

XML schema validation

- 148. XML schema validation ensures that your file is in the correct format and that the data complies with the definitions in the ILR specification. There are two stages to the XML schema validation
- 149. Stage 1: The ILR file is checked for the following:
 - That the XML is well-formed. Well-formed means that the file adheres to XML's strict syntactical rules for open and close tags and the nesting of data elements
 - Elements are presented in the expected sequence, as defined in the schema
 - An element conforms to its data type. Examples of this would include where a numeric item contains alpha characters, or where a date contains invalid values
- 150. If any part of the file fails any of these checks, then the whole file will be rejected and not processed further, the errors will be reported on the rule violation report.
- 151. Stage 2: The individual elements (fields) within the file are checked for the following:
 - All mandatory fields have been returned
 - Field lengths are adhered to
 - Data patterns are adhered to
- 152. If a field fails any of these checks, then the learner record, and associated records for that learner only, will be rejected, reported on the rule violation report and not processed further.
- 153. The published XML schema contains all the definitions and requirements for both stages of schema validation.
- 154. Schema errors are reported on the rule violation report, however, the error messages generated are generally briefer than those for other validation errors.

155. Only learner records, and associated records for that learner, that have passed schema validation will be passed through to the validation rules.

Validation rules

- 156. The final data checks are made by applying the validation rules, which include business validation and funding eligibility checks.
- 157. **Validation errors** are produced where data does not make sense or cannot be correct. You will need to correct any records that produce validation errors.
- 158. If any part of a learner or associated learning delivery record triggers a validation error, then the learner and all of their learning delivery records will be rejected and not processed further. Only valid learner records are loaded into the national ILR database.
- 159. Validation errors are reported on the validation error reports which are produced on the Hub and in the FIS. You should check these reports after uploading an ILR file. Validation errors that start "FD_" indicate data that is breaking schema restrictions. You should check this data against the definition of the field in the ILR specification.
- 160. All learning aims returned for a learner must be valid, regardless of the type of funding. For example, if funded learning aims are included alongside non-funded aims in a return at the start of the year (before December 2017), then all of these aims must be valid in order for the learner records to be accepted.
- 161. **Validation warnings** are produced where the data is unusual or where the data is allowed under certain circumstances. Records that produce warnings are loaded into the national database, however you should check these records to ensure the data is correct.

Postcode validation

- 162. It is important that postcodes are correctly formatted, this includes the space between the two parts of the postcode. Postcodes with two spaces will fail validation when the data is uploaded to the Hub. Appendix C of the ILR
 Specification 2017 to 2018 contains further information on the postcode format.
- 163. Most postcode fields in the ILR are mandatory fields and cannot be left blank. For mandatory postcode fields, if the postcode is unknown or does not apply then a value of ZZ99 9ZZ should be recorded.

Monitoring the funding rules

- As part of financial assurance processes, we review how the funding system and funding rules are operating to identify possible errors in funding claimed and areas requiring further investigation. The outcomes of this also allow us to confirm that policy specifications are working and achieving the desired outcome(s). As part of this funding monitoring process, we also aim to improve the overall quality of the data being reported to the ESFA.
- The <u>funding monitoring plan</u> lists the current areas that are being monitored during the course of the funding year. You can access regular monitoring reports through the <u>Hub</u> which will highlight any potential issues to you.

- 166. If we identify records in a monitoring area, you must review this data to investigate and determine whether you need to make any data corrections in your next ILR submission. Where there is an explicit statement of the action you must take, then you must comply with this guidance: actions to take can be found within the funding rules, ILR guidance or the monitoring reports user guide.
- 167. If you have data errors at the end of the funding year that have not been corrected by the R14 ILR hard close, the following actions may be taken:
 - Funding recovered where funding has been claimed in error,
 - Assurance visits conducted for specific issues before the end-of-year reconciliation statements are issued, and/or
 - Issues used to inform the monitoring process for selecting providers for audit in future funding years.
- 168. Further details and guidance documents about funding monitoring can be found on the ESFA financial assurance webpage.

Provider data self-assessment toolkit

- 169. The <u>provider data self-assessment toolkit (PDSAT)</u> produces a suite of reports to test the integrity of ILR data in order to assist you with identifying potential anomalies or errors in your data.
- 170. Within the suite, the ESFA includes reports that enable providers to identify errors relating to its monitoring of the funding rules. The ESFA uses a similar set of reports to routinely monitor the ILR data, to identify potential errors, and for assurance that providers are complying with the funding rules.
- 171. We encourage you to use the PDSAT frequently throughout the year as part of your routine data cleansing, for identifying errors and preparing for financial assurance visits. PDSAT is designed to give you a toolkit to review your ILR data and to assist auditors in the audit of providers' data.
- 172. The current PDSAT download and guidance can be found through the link above.

3.3.7 Earnings adjustment statement (EAS)

- 173. The Earnings Adjustment Statement (EAS) is an online process that providers can use to claim ESFA funding that is not reported on the ILR.
- 174. The ESFA funding rules 2017 to 2018 give further information on categories within the EAS and their evidence requirements.
- 175. The EAS is available for collection periods corresponding to the 12 months of the funding year. Funding for period 1 is added to funding from the ILR from August on the Funding Summary Report, period 2 funding is added to funding from the ILR for September, and so on. The total amount of funding claimed in each of the collection periods' EAS will be summarised to calculate the total for the funding year.
- 176. There are different expectations on how regularly EAS returns are submitted depending on whether the return is for a contract-funded provider or a grantfunded provider. See the <u>EAS guidance</u> for further details.

3.4 When do I send data to the ESFA?

- 177. ILR data must be returned according to the data collection timetable in <u>Appendix A</u> of the ILR Specification for 2017 to 2018.
- 178. The ILR timetable sets out:
 - The return date by which you must send complete data for the purposes described in the timetable
 - The data uses and purpose of the return
 - Which types of provider need to send data for each particular return
- 179. The return date in the timetable is the hard close date for including data in the national database for that return and represents the last opportunity to send data for each return. You must ensure that the data held on the national database is complete and fit for purpose by these dates.
- 180. You must ensure that the data held by the ESFA is up-to-date for the purposes described in the timetable by 6pm on the fourth working day of the month. Any data sent after 6pm on the return date will not be processed for the purposes of that particular return.
- 181. Where the timetable includes a 'reference date' for any particular return, your ILR data must accurately describe all provision delivered up to and including this date. You may include data for provision delivered after the reference date. For returns that do not have a reference date, you must return new starters, leavers and changes in a timely way.
- 182. **ILR timeliness requirements:**
 - New starts must be reported within 2 reporting months of their start date
 - Achievements must be reported within 3 reporting months of the point of achievement
- 183. The type of provider you are determines what data returns are required. In broad terms, FE colleges are required to send data on a quarterly basis and training organisations on a monthly basis, however there are exceptions to this.
- Data is required monthly from <u>all providers</u> for the following. You must ensure that the data is complete and error-free for:
 - ESF funded learning
 - 16-18 apprenticeships (frameworks and standards)
 - 19+ apprenticeship standards
 - Apprenticeships started on or after 1 May 2017 (Funding model 36)
- 185. FE colleges and other grant funded providers must decide for themselves what data is sent in addition to the data essential to meet that required for any particular return date. The data required monthly (detailed above) must be complete and error free while data for other provision that is sent in the same file can be incomplete and contain errors.

ESFA actual earned process

186. The Actual Earned process is scheduled to run overnight following the close of business on the return deadline date. You will receive any payment due on the eleventh working day following the end of the month. This represents the value earned to date, subject to a maximum contract value.

Section 4 Completing the ILR: guidance for all provision

4.1 What to include

- 187. You must include on the ILR all learners who have attended one episode of learning.
- 188. If a learner withdraws without completing one episode of learning for example, without attending the first class then they must not be included on the ILR.
- 189. The following paragraphs describe the Learning Delivery data that should be included in the 2017 to 2018 ILR data returns.
- 190. Your ILR returns must include all aims that meet the criteria below, and any aims for the previous year that have since been corrected (see section 5.1.1 Correcting data errors after 2016 to 2017 hard close). For example, you must return learning aims where a learner was originally recorded at the start of the year with a Learning actual end date before 1 August and on a break in learning (Completion status = 6) and this record is updated during the year because the learner has since been identified as withdrawn and the Completion status changed to code 3.
- 191. Any aims reported as continuing in the final return (R14) for 2016 to 2017 that are not reported in 2017 to 2018 will be treated as withdrawn in the qualification achievement rates (QARs) for 2017 to 2018.
- Details about migrating data from 2016 to 2017 into 2017 to 2018 can be found in Appendix B of the ILR specification, including details about changes that may affect learners continuing from 2016 to 2017. Migration is the process by which ILR data is converted from the 2016 to 2017 ILR format into the 2017 to 2018 ILR format.

Aims that are not part of a traineeship or apprenticeship programme

- 193. The 2017 to 2018 ILR must include:
 - Aims that are continuing (Completion status = 1 and Learning actual end date is null)
 - Aims that are completed or withdrawn from during the 2017 to 2018 ILR year (Completion status =2 or 3 and Learning actual end date is on or after 1 August 2017 and before 1 August 2018)
 - Aims that were completed in the previous ILR year where the outcome is not yet known (Learning actual end date is before 1 August 2017 and Outcome = 8)
 - Aims where the learner is on a break in learning (Completion status = 6)

Aims that are part of a traineeship or apprenticeship programme

- 194. For traineeship and apprenticeship programmes, the ILR must include the programme aim and all associated component aims (with matching Programme type, and Framework code and Pathway code, or Standard code) even if the component aims are completed and closed.
- 195. The completion status of the programme aim is used to determine whether the data should be returned, the 2017 to 2018 ILR must include all aims for:
 - Programmes that are continuing (Aim type =1, Completion status = 1 and Learning actual end date is null)

- Programmes that are completed or withdrawn during the 2017 to 2018 ILR year (Aim type = 1, Completion status = 2 or 3 and Learning actual end date is on or after 1 August 2017 and before 1 August 2018)
- Programmes that were completed in the previous ILR year where the outcome is not yet known (Aim type = 1, Learning actual end date has been completed and is before 1 August 2017, and Outcome = 8)
- Programmes where the programme aim is completed (Aim type = 1, Completion status = 2 and Learning actual end date is completed) and the learner is continuing with an English or maths aim
- Programmes where the learner is on a break in learning (Aim type = 1 and Completion status = 6)

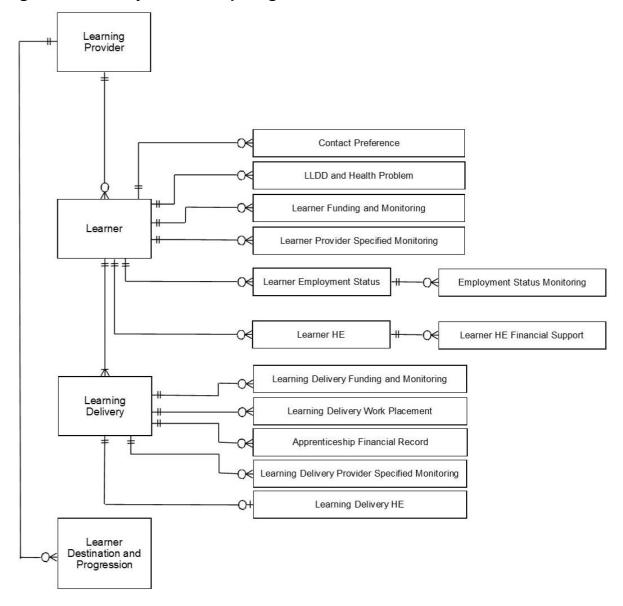
4.1.1 Completing the final return for 2017 to 2018

- 196. The final ILR return for the 2017 to 2018 year allows you to send details of the outcomes of learning aims that were completed up to and including 31 July 2018.
- 197. Your final ILR return must include all Learner, Learning Delivery and Learner Destination and Progression data that has been returned during the year, including all records as described above and any records that have been amended during the year (for example, to correct data errors).
- 198. Achievement funding and Job outcome funding for learning aims funded through the Adult skills funding model that are completed in 2017 to 2018 (with a Learning actual end date up to and including 31 July 2018) will only be paid if the achievement is reported in the 2017 to 2018 ILR returns.
- 199. For traineeship programmes that start and are completed in 2017 to 2018, the learner must demonstrate a positive destination within 6 months of completing the programme in order to record a programme achievement. If the Achievement date is before 1 August 2018, then the positive destination must be reported in the 2017 to 2018 ILR returns in order to earn achievement funding.
- 200. The following should <u>not</u> be returned in the final ILR return for 2017 to 2018, but should be returned in the 2018 to 2019 ILR returns:
 - Learning aims that start after 31 July 2018
 - Actual end dates after 31 July 2018
 - Achievement dates after 31 July 2018
- 201. In the final ILR return of the year, you should return a status of 'withdrawn' (Completion status code 3) for any learning aims planned to continue into the following year where the learner does not return in the following year.

4.2 The ILR data model

202. The ILR is based on a data model which defines the entities covered by the ILR and the relationship between these entities. A simplified version of the entity relationships is shown in *Figure 1* below.

Figure 1 ILR entity relationship diagram



4.3 Learner details: completing the Learner entity

- 203. The data recorded in the Learner entity contains basic information about the learner such as their name, date of birth, sex and ethnicity.
- 204. You should only return one record on the Learner entity for each learner.
- 205. The learner's name, date of birth and sex should match the data held by the Learning Records Service (LRS). If any of the learner's details change, this should be recorded on the ILR and the data held by the LRS updated.

- 206. For 2017 to 2018, the Learner Contact entity has been removed, learner contact details are collected as fields within the Learner entity rather than as a separate entity from 2017 to 2018. A new field for the Pre-merger UKPRN has also been added. For a full list of changes to the ILR for 2017 to 2018, please refer to the Summary of Changes in the ILR Specification for 2017 to 2018.
- 207. The following entities contain data that may not be required for all learners. See the individual field pages in the specification for data requirement details.
 - Contact Preference indicates the learner's wishes about contact for marketing, research and survey purposes
 - LLDD and Health Problem additional information about a learner's disabilities, learning difficulty and/or health problem
 - Employment Status and Employment Status Monitoring monitoring of a learner's employment status
 - Learner Funding and Monitoring additional data to support funding and learner monitoring
 - Learner Provider Specified Monitoring additional provider data used as required and specified by the provider
 - Learner HE and Learner HE Financial support HE data fields

4.3.1 Learner reference numbers

- 208. You must allocate a Learner reference number to each learner. This Learner reference number must be unique for each learner and must remain allocated to the learner for all study with you including during periods of absence. A learner should not be allocated more than one Learner reference number.
- 209. You must never reuse a Learner reference number for a different learner.
- 210. The Learner reference number is used for data reporting between years for continuing learners and for the calculation of achievement rates.
- 211. Changes to the Learner reference number between years for continuing learners should be avoided if at all possible.
- 212. If a change to the learner reference number is unavoidable and a learner's reference number is different from the previous year, you must complete the Learner reference number in previous year field to record the learner's previous reference number.
- 213. In addition to allocating a Learner reference number, you should also obtain a Unique Learner Number (ULN) for each learner from the Learning Records Service. This is mandatory in the ILR for the majority of funded learner s and for learners in receipt of an Advanced Learner Loan. The ULN enables the learner to build a lifelong record of their learning participation and achievements, which they can access and choose to share.

4.3.2 Pre-merger UKPRN

- This is a new field for 2017 to 2018. The field is used to record the UKPRN of the original organisation reporting a learner when the provider is now reporting ILR data under a different UKPRN due to a merger.
- 215. This field should only be returned where you have been instructed to do so by the ESFA.

4.3.3 Ethnicity

216. When collecting data about learner ethnicity, we advise using the code sequence and layout below on your enrolment forms. This is designed by the Office for National Statistics (ONS) to maximise correct completion.

White

- 31 English / Welsh / Scottish / Northern Irish / British
- 32 Irish
- 33 Gypsy or Irish Traveller
- 34 Any Other White background

Mixed / Multiple ethnic group

- 35 White and Black Caribbean
- 36 White and Black African
- 37 White and Asian
- 38 Any Other Mixed / multiple ethnic background

Asian / Asian British

- 39 Indian
- 40 Pakistani
- 41 Bangladeshi
- 42 Chinese
- 43 Any other Asian background

Black / African / Caribbean / Black British

- 44 African
- 45 Caribbean
- 46 Any other Black / African / Caribbean background

Other ethnic group

- 47 Arab
- 98 Any other ethnic group
- 99 Not provided

4.3.4 Planned learning hours

- 217. This field collects the total planned timetabled hours for learning activities for the teaching year. This field is completed at the start of the year or programme, and updated annually.
- 218. It is collected for all learners with learning aims funded by the following funding models, except for apprenticeships: planned learning hours are not collected for apprenticeship programmes.
 - 16-19 funded (Funding model 25)
 - Adult skills funded (Funding model 35)
 - Other Adult skills funded (Funding model 81)
 - Community Learning funded (Funding model 10)
 - Non-funded (Funding model 99)
- 219. For learners who are undertaking a 16-19 funded study programme, the planned hours fields are only updated in-year if the planned hours for a study programme change within the first 6 weeks.

- 220. See Section 8 Completing the ILR: recording 16-19 study programmes for further details about recording planned hours for 16-19 study programmes.
- 221. For learners with only Adult skills funded aims, this field can be updated in-year where a learner progresses to subsequent learning in the same teaching year.
- 222. If a learner has learning aims that are both 16-19 and Adult skills funded during a single teaching year, then <u>only</u> the planned hours for the 16-19 funded learning are recorded in the Planned learning hours field. The Planned employability, enrichment and pastoral hours field is also completed.
- 223. If a learner progresses from a 16-19 study programme or traineeship onto an Adult skills funded aim or apprenticeship in the same ILR year, then the hours fields must not be amended. Only the hours for the 16-19 funded aims must be returned.
- 224. If a learner has a mixture of apprenticeship and non-apprenticeship learning aims planned at the start of the teaching year (or start of learning), then only the planned hours for the non-apprenticeship learning aims are recorded in the Planned learning hours field.

Planned hours for learning aims returned in multiple teaching years

- 225. If a learning aim continues across more than one teaching year, the Planned learning hours field only records the planned hours for that teaching year (from 1 August until the following 31 July).
- 226. Learners who are continuing on a study programme or on learning aims from 2016 to 2017 must update the planned hours fields at the start of 2017 to 2018 with the planned hours for the new teaching year.

Examples

- A learner starts an aim on 1 September 2017 with a planned end date of 1 April 2019. The Planned learning hours field for 2017 to 2018 will record the planned hours for the period 1 September 2017 until 31 July 2018. The Planned learning hours field for 2018 to 2019 will record the hours remaining from 1 August 2018 to 1 April 2019.
- A learner starts a learning aim on 1 September 2017 with a planned end date of 31 July 2018, and is planning to start a second aim on 1 December 2017. The Planned learning hours field records the total planned hours up to and including 31 July 2018 for both aims.
- A learner started a learning aim on 1 September 2016 with a planned end date
 of 14 July 2017. The learner did not finish the learning aim on the Learning
 planned end date and will continue in learning in the 2017 to 2018 year. The
 planned hours fields must be completed in 2017 to 2018 with the remaining
 hours that are planned to be delivered in 2017 to 2018 to enable the learner to
 complete the learning aim. If the learner is 16-19 funded and the total planned
 hours for 2017 to 2018 is less than 540, then an employment status record
 must also be returned.

Where data is migrated into 2017 to 2018 but all of the learner's aims are closed, then the planned hours fields must not be returned unless the learner is undertaking additional aims in the current year that meet the collection requirements for these fields. Do not return a value of zero if the learner is not undertaking any provision in the current year that requires the planned hours fields to be returned.

4.4 Recording learner contact details

- 228. For 2017 to 2018, learner contact details are recorded on the Learner entity instead of on the Learner Contact entity, the Learner Contact entity has been removed. There has been no change to the data items required for learner contact details except where they are held in the ILR file structure.
- 229. The following contact information is collected on the ILR:
 - Postcode prior to enrolment
 - Current postcode
 - Current Address lines 1-4
 - Current Telephone number
 - Current Email address

4.4.1 Postcode prior to enrolment

- 230. The Postcode prior to enrolment is completed when the learner first enrols on a programme of learning with a provider. It should be updated if the learner moved house during their programme of learning (which includes between teaching year if the programme of learning extends over more than one teaching year).
- 231. The Postcode prior to enrolment is used to calculate disadvantage funding, you must ensure that this field is not changed to influence funding for learning aims that are already in progress.
- 232. If the learner progresses to a new programme of learning, then the Postcode prior to enrolment should be updated is applicable.

4.5 Recording learner contact preference

- 233. Data collected in the Learner Contact Preference entity is used to record any restrictions on the use of the learner's record to contact them about learning opportunities or for survey and research purposes. It also details any restrictions on what methods can be used to contact the learner, for example: telephone, email or post.
- 234. It is important that learner contact preferences are captured using the "opt out" questions illustrated in Appendix F.
- 235. Please refer to *section 3.2* for information about the data protection requirements in regards to the collection of this data.

- 236. The contact preferences captured on the ILR do not apply in the following two circumstance:
 - Where learners may be contacted as part of a sampled survey to inform the
 effectiveness of the ESF 2014 to 2020 Programme. This only applies to
 ESF funded learners and Adult skills funded learners who could be used as
 match for the ESF Programme (including 16-18 apprenticeships on Funding
 model 35).
 - Where providers need to contact learners to collect Destination and Progression data. The only exception to this is where the Contact preference is recorded as 'Learner is not to be contacted' (RUI code 3, 4 or 5).

4.6 Recording learner learning difficulties, disabilities (LLDD) and health problems

- 237. Data collected in the LLDD and Health Problem entity is used to collect details about the nature of the learning difficulties, disabilities and health problems of the learner.
- 238. This entity contains the following two fields:
 - LLDD and health problem category
 - Primary LLDD and health problem
- 239. The LLDD and health problem data is completed on the basis of the learner's self-assessment. A learner may record as many categories as apply.
- 240. The Primary LLDD and health problem field must be returned against one of the LLDD and health problem records. The Primary LLDD and health problem field is used to indicate the most significant or primary learning difficulty, disability or health problem that impacts on the learner's education. This indicator must only be returned against one of the LLDD and health problem records for each learner.
- 241. The Primary LLDD and health problem field is not completed where the LLDD and health problem category is returned as code 98 'Prefer not to say' or code 99 'Not provided'.

Example

A learner has social and emotional difficulties and also dyslexia. Dyslexia has been identified as the primary difficulty affecting the learner's education.

Two LLDD and Health Problem records are returned: one recorded with a category of code 1 'Social and emotional difficulties', and the other with a category of code 12 'Dyslexia'.

The Primary LLDD and health problem indicator is returned against the record with category code 12 'Dyslexia'.

The XML for these LLDD and Health Problem records is as follows:

4.7 Recording Learner Funding and Monitoring

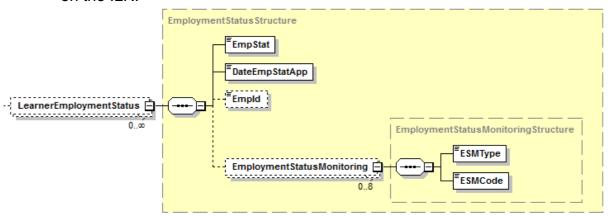
- 242. Data collected in the Learner Funding and Monitoring entity is used to identify additional attributes of the learner to inform funding or for additional monitoring.
- 243. The Funding and Monitoring (FAM) type identifies the type of data to be collected and is recorded with an associated FAM code. Both a FAM type and FAM code are required for this data to be unique.
- 244. The ILR Specification gives further details on when FAM data should be returned.
- There are eleven Funding and Monitoring types, as shown in the table below. For 2017 to 2018, the FAM type for Learning Difficulty Assessment (LDA) has been removed.

FAM Type	FAM Type Description	Definition
HNS	High needs students	To indicate if a local authority has paid element 3 'top-up' funding for a 16-19 funded student whose agreed support costs are greater than £6,000
EHC	Education Health Care plan	To indicate if the learner has an Education Health Care Plan
DLA	Disabled students allowance	To indicate if the learner is in receipt of disabled students allowance
LSR	Learner support reason	Identifies categories of other learner support for the learner
SEN	Special educational needs	Identifies a learner with a learning difficulty or disability which calls for special educational provision to be made
NLM	National learner monitoring	To identify any additional monitoring characteristics required for the learner
EDF	Eligibility for 16-19 (excluding apprenticeships) disadvantage funding	To indicate if the learner is eligible for 16-19 disadvantage funding
MCF	GCSE maths condition of funding	To indicate if the learner is exempt from or has met the GCSE maths condition of funding
ECF	GCSE English condition of funding	To indicate if the learner is exempt from or has met the GCSE English condition of funding
FME	Free meals eligibility	Learner eligibility for free meals
PPE	Pupil premium funding eligibility	Learner eligibility for Pupil Premium Funding

4.8 Employment status

4.8.1 Structure of the Employment status records

246. The figure below illustrates the structure of the Learner Employment Status entity on the ILR.



- 247. The fields within the Employment status entity are described in further detail below.
- 248. The fields Employment status and Date employment status applies must be completed on all employment status records.

Employment status

249. The Employment status field described the learner's employment status and has the following categories:

Code	Description
10	In paid employment
11	Not in paid employment, looking for work and available to start work
12	Not in paid employment, not looking for work and/or not available to start work
98	Not known/not provided

250. Employment status is required for ESF match funding so you must only return an employment status of "Not known/not provided" (code 98) in exceptional circumstances.

Date employment status applies

- 251. Each employment status record must have an associated Date employment status applies.
- 252. There can only be one record for any given date and therefore only one employment status for a learner on any given date.

Employer identifier

- 253. The Employer identifier must be recorded for every learner who is employed at the start of learning and is undertaking an apprenticeship or ESF funded learning aim.
- 254. If the learner is unemployed at the start of an apprenticeship programme and subsequently becomes employed, then a new record <u>must</u> be returned with the Employer identifier.

- 255. If a learner was employed with a different employer prior to starting their apprenticeship programme, then a new record must be returned with the Employer identifier of the new employer with whom they are undertaking the apprenticeship.
- A valid employer identifier from the Employer Data Service (EDS) must be obtained if the apprentice is employed at a school or academy.
- 257. As schools have now been added to the Employer Data Service (EDS), please use the school Employer Identifier if this is the learner's place of work and not the local authority Employer Identifier.

Employment status monitoring

- 258. The Employment Status Monitoring fields should be completed with the relevant monitoring type where applicable.
- 259. For 16-19 funded learners, only the Employment intensity indicator (EII) must be completed. No other employment status monitoring is required for these learners.
- 260. There are seven Employment status monitoring types, the details of when you should return these is illustrated in the table below:

			Employment status			
			10	11	12	98
	SEI	Self-employment indicator	If applicable	Х	Х	-
Туре	EII	Employment intensity indicator	√ Returned for all records	Х	X	-
itoring	LOU	Length of unemployment	Х	$\sqrt{}$	V	-
Employment Status Monitoring Type	LOE	Length of employment	√ Returned for all apprentices	Х	X	-
ment S	BSI	Benefit status indicator	If applicable		-	
Employ	PEI	Previous education indicator	If applicable		-	
Ш	SEM	Small employer	√ If applicable: apprenticeships only	Х	Х	-

4.8.2 Recording employment status

- Data about a learner's employment status is collected in the ILR to demonstrate how the FE sector is contributing to improving the employability of the learners. This data is also used to monitor funding eligibility and so care must be taken to ensure that employment status records are completed accurately.
- 262. An Employment status record must be created for all adult learners, apart from

- OLASS funded learners and those with only Community Learning funded learning aims. Employment status records are required for all apprenticeship and ESF funded learners of all ages.
- 263. 16-19 funded learners on part-time programmes of study (with less than 540 planned hours in the teaching year) must have an Employment status record. This record must include the Employment intensity indicator (EII) type and relevant code in the Employment Status Monitoring fields.
- Data about a learner's employment status prior to enrolment must be collected in all cases when a learner first enrols with a provider. There is no defined time period for "prior to enrolment", unless defined by the learner's programme. If there is any doubt as to what should be recorded, you are expected to use your judgement based on the individual learner's circumstances.

Examples

If a 16-year-old has left education in July and enrolled on a course the following September, they would be classed as previously in education.

If a learner is employer and has been on holiday or otherwise temporarily away from a job prior to starting a learning aim, they should be classes as being 'In paid employment'.

- 265. The Employer identifier field is not collected for an Employment status prior to enrolment, unless the learner is entering into an apprenticeship with <u>that</u> employer.
- 266. Refer to *Section 6* for details and examples of recording employment status for apprentices.
- 267. You should only send records that relate to a learner's current learning. You must ensure that the 'Date employment status applies' of the earliest Employment status record is before the earliest learning aim start date (from the Learning start date or, if completed, the Original learning start date) recorded for the learner.
- 268. You should not send historic employment status records that have a 'Date employment status applies' that is earlier than the employment status record that applies <u>immediately</u> before the earliest learning sim start date for the learner. You must return all employment status records with a date subsequent to this.
- 269. For traineeship work placements, data about the work placement employer must be recorded in the Work placement record.

4.8.3 Collecting employment status data

270. It is recommended that you collect learner employment status data through the use of a number of layered questions, similar to the approach taken for surveys. If possible the questions should be asked in person during enrolment. An example of layered questions is provided below, the ordering of these question is important, i.e. Q1 must be asked first.

Example of layered question approach

- Q1) Did you do any paid work before joining the course, either as an employee or as self-employed? Yes/No
- Q2) You said you were not doing any paid work before this course were you looking for paid work? Yes/No
- Q3) Which of the following types of benefit are you claiming?
 Jobseekers Allowance
 Employment Support Allowance (Work Related Activity Group)
 Universal Credit
 Any other state benefit (includes all state benefits not just those related to unemployment)?
- Q4) How long have you been out of work?

 Either provide the bands on the ILR or let learner give a number and define bands later
- Q5) You said you were doing some paid work in your main job, were you?

 An employee

 Self-employed
- Q6) How many hours per week do you work?

 Either provide the bands on the ILR or let learner give a number and define bands later
- Q7) For apprentices only: How long have you been in employment with your current employer prior to starting your apprenticeship?

 Either provide the bands on the ILR or let learner give a number and define bands later
- Q8) Were you in full-time education before starting this course? Yes/No

Updating the employment status

- 271. New employment status records should be added for a learner in the following circumstances:
 - For all learners with employment status records, if there is a change in a learner's employer, employment status or employment status monitoring (for example, a change in the learner's benefit status) during their learning or at the start of a new learning aim or programme
 - For 16-19 funded learners, at the start of each teaching year if the details have changed since the previous teaching year
- 272. See *Section 6* for details about updating employment status records for apprentices.
- 273. If there has been no change in the learner's employment status, employer, or employment monitoring since the previous employment status record was added then a new record does not need to be returned.
- 274. Where the only change since the previous employment status record is the length of employment (LOE) or length of unemployment (LOU), then a new employment status record does not need to be added.

- 275. A learner may undertake several learning aims within a single learning agreement or plan, there is no need to review or add new employment records at the start of each aim.
- 276. Validation rules prevent consecutive employment status records being returned where the only change since the previous record is the Date employment status applies. For example, records with consecutive dates in the Date employment status applies field with the same values of Employment status, Employer identifier (including where the Employer identifier has not been returned), and Employment status monitoring types and codes will fail validation.

4.8.4 Learner eligibility

- 277. You must ensure that the learner meets any employment related eligibility criteria for the learning aims being undertaken and that the learner's employment and benefit status prior to starting their learning is recorded accurately.
- 278. The ESFA will use the employment status data to monitor funding eligibility for adult skills fully funded learning as follows:
 - Learners in receipt of Job Seekers Allowance (BSI code 1) or Employment and Support Allowance – Work Related Activity Group (BSI code 2) are eligible for full funding
 - Learners in receipt of Universal Credit (BSI code 4) are eligible for full funding where they are determined by Jobcentre Plus (JCP) as being in one of the following groups: All Work-Related Requirements Group, Work Preparation Group, or Work-Focussed Interview Group
 - Individuals in receipt of Job Seekers Allowance, Employment and Support Allowance Work Related Activity Group, and the Universal Credit groups stated above can be employed for up to 16 hours per week and recorded with employment status code 10 and an Employment intensity indicator of EII code 2. Learners who are unemployed will normally be required to demonstrate an employment status of code 11 "Not in paid employment, looking for work and available to start work" as a condition of receiving that benefit. There may be some circumstances where an individual can be recorded with code 12 "Not in paid employment, not looking for work and/or not available to start work".
 - In order to be eligible for full funding at the provider's discretion, learners in receipt of any other state benefits (BSI code 3) must be either unemployed and want to be employed, or earn either less than 16 times the National Minimum Wage a week or £330 a month and want to progress into more sustainable employment. Learners with an Employment intensity indicator (EII) of greater than 16 hours per week are ineligible. The provider must be satisfied that the learning is directly relevant to their employment prospects and the local labour market needs.
- 279. Details about the most common other state benefits can be found on GOV.UK

4.9 Recording learning aims: completing the Learning Delivery entity

- 280. The following data item has been added to the Learning Delivery entity for 2017 to 2018, further details about this field can be found in Section 6.
 - End point assessment organisation
- 281. The Learning Delivery entity contains information such as learning start and planned end date, funding information, and learning outcome.
- 282. For certain types of programme (as listed in the Programme type field), a Learning Delivery record is returned to describe the programme being followed. This is known as the 'programme aim'. The programme aim contains information about the overall learning programme being followed and comprises a subset of data fields required for a learning aim.

Examples

- Where a learner is studying three GCE A levels, there would be three Learning Delivery records
- Where a learner is studying a competency-based qualification and a functional skill, there would be two Learning Delivery records
- Where a learner is studying on an apprenticeship framework programme comprising of a competency-based qualification, three functional skills and a knowledge-based qualification, there would be six Learning Delivery records: one programme aim and five component learning aims
- Where a learner is studying on a traineeship programme comprising work preparation, work experience, English and maths learning aims, there would be five learning aims: one programme aim and four component learning aims
- 283. The following entities, linked to the Learning Delivery entity, contain data that may not be required for all learners:
 - Learning Delivery Funding and Monitoring additional data to support funding and learning delivery monitoring
 - Learning Delivery Work Placement additional data about work placements/work experience learning aims
 - Apprenticeship Financial Record additional data to support funding for apprenticeship standards funded through the trailblazer model and for apprenticeships funded through the apprenticeship funding model. For 2017 to 2018, this entity has been renamed from 'Trailblazer apprenticeship financial record' to 'Apprenticeship financial record'.
 - Learning Delivery Provider Specified Monitoring additional provider data used as required and specified by the provider
 - Learning Delivery HE HE data fields

4.9.1 Recording programme aims

- 284. A programme aims must be recorded for the following programmes:
 - Traineeships (see Section 7)
 - Intermediate-level, Advanced-level, and Higher apprenticeship frameworks
 - Apprenticeship standards
- 285. See Section 6 for details about recording apprenticeship programmes.

- 286. A programme aim is not recorded for a 16-19 funded study programme unless it is a traineeship.
- 287. The Aim type field distinguishes programme aims from other learning aims. Programme aims must be recorded with Aim type code 1 and Learning aim reference code ZPROG001
- 288. The programme aim records the start date, planned end date, actual end date, and completion and outcome data relating to the overall programme. For apprenticeship standard programmes, the Learning planned end date includes both the training and the end point assessment period.
- 289. Not all Learning Delivery fields need to be returned for a programme aim. See the individual programme sections and *Section 13* for details of which fields are required for the different programme types.

4.9.2 Recording non-regulated provision

- 290. Appendix H of the ILR Specification details how non-regulated provision should be recorded. Generic learning aim references are used to record non-regulated provision or in a small number of circumstances for regulated learning for which there is no other learning aim reference listed in the LARS database.
- 291. Please note:
 - You should only use non-regulated provision in areas already identified and agreed by the ESFA as detailed in the published funding documentation.
 - The LARS database holds details of all learning aims but their funding eligibility is determined by the funding policies of the ESFA.
- 292. The full set of generic learning aim codes can be found in the LARS database.
- 293. You should only use generic learning aim codes if there is no appropriate, regulated qualification learning aim available for the learner.
- 294. The generic learning aims have sequential numeric codes prefixed by the letter 'Z', these generic learning aim references are also known as *class codes*. You will need to search the LARS database using the sector subject area, level and, where applicable, funding band to identify the correct code to use.
- 295. For example, the learning aim code Z0001543 is for the following learning aim:
 Non regulated Adult skills formula funded provision, Entry Level, Preparation for Work, 101 to 196 hrs, PW A
- 296. You can search for class codes using the <u>Learning Aims search</u> funding on the Hub; the Category search filter (see screenshot below) can be found within the 'Additional filters' section on the Learning Aims search page.

Class Code Category J: Supported Internship Class Code Category K: Programme Aim Class Code Category L: ESF Co-financed Class Code Category M: Conversion Codes b Class Code Category O: Education Assessme

- 297. The example in the image above shows the Category L class code highlighted.

 This search will produce all of the learning aims that are available within Category L.
- 298. You can select multiple categories by holding the Ctrl key and selecting all applicable categories. To search all class codes, select the 'All Class Code Categories' option in the Category search filter.

299. For learning aims funded through the Adult skills funding model, if the actual hours delivered for a learning aim change from the planned hours band recorded for the Learning aim, then the ILR is not updated.

Example

A learner undertaking an entry level course in work skills with planned guided learning hours of 150hrs, is recorded using the following aim Z0001543 – Non-regulated Adult skills formula funded provision, Entry Level, Preparation for Work, 101 to 196 hrs. If, after the qualifying period, the guided learning hours are increased to 200hrs for this learning aim due to revised delivery arrangements, then the learning aim is not updated or amended.

4.9.3 Searching for learning aims

- 300. The LARS database holds information about learning aims and their validity, as well as funding data where applicable. It is maintained by the ESFA. Updates to the database are made regularly. It can be downloaded or searched online using the Learning Aims Search facility on the Hub.
- 301. Each learning aim on the database has a reference code that is used to record it in the Learning aim reference field on the ILR. The database holds all the learning aim specific information that you will need. Further details can be found on GOV.UK.
- 302. If a learning aim is not included on the database, you should request a new learning aim code from the ESFA as soon as the learner is enrolled on the learning aim. If you do not request codes until after the year is completed, after July 2018, you may not be able to make returns in time because the software may not recognise the codes.
- 303. A form to request a new HE learning aim is available on <u>GOV.UK</u>. This form is not required to request the addition of a unit into the LARS database for non-funded learning; you should raise a call with the <u>Service Desk</u> and give them the Ofqual reference number of the unit required.
- 304. You can record a learning aim on the ILR once it has been accredited by the awarding organisation and approved for funding.
- 305. The validation rules will only allow aims with start dates after the funding validity start date and before the last date for new starts in the LARS database to be recorded.
- 306. You should ensure that the Learning start and Learning planned end dates for the learning aim are within the validity start and end dates in the LARS database.

4.9.4 Recording proxy learning aims

- 307. If there is a delay with the publication of information in the LARS database for a learning aim code that had been accredited by the awarding organisation, then you can temporarily enter the nearest equivalent aim code (in terms of type of provision and funding rate) into the Learning aim reference field.
- 308. Code LDM118 must be recorded in the Learning Delivery Funding and Monitoring fields for this aim to indicate that the learning aim reference recorded is being used as a proxy for the actual learning aim that is being undertaken.

- 309. Once the actual learning aim reference is published, you must update the code recorded in the Learning aim reference field and remove code LDM118 from the Learning Delivery Funding and Monitoring fields.
- 310. In all cases, the proxy aim details must be removed and the actual aim details recorded before the end of the teaching year or before the learner completes or withdraws from the learning aim, otherwise the data will be rejected.
- There is no guarantee that aims accredited by the awarding organisation will be approved for funding, so you should use proxy learning aims with caution.

4.9.5 Subcontracted or partner UKPRN

- 312. The Subcontracted or partner UKPRN field is completed where you are the lead provider and any part of the aim is subcontracted.
- 313. Where the individual parts of the aim are subcontracted to numerous providers, the UKPRN for the provider delivering the greatest proportion of the aim should be recorded in this field.
- 314. If the subcontracting partner changes, this field should be updated with the new subcontractor's UKPRN. No other changes to the record are required. Do not record this as an aim transfer.
- 315. If the subcontractor is no longer delivering the aim, then the aim must be closed on the subcontractor's ILR return with an appropriate Withdrawal reason.
- 316. FE colleges who are delivering subcontracted aims on behalf of another provider should include these aims as non-funded learning (Funding model 99) on their ILR and do not complete the Subcontracted or partner UKPRN field.

4.9.6 Additional delivery hours

- 317. This field records the additional guided learning hours (GLH) delivered for Adult skills funded and ESF funded ESOL units or qualifications where a learner needs additional learning to that funded through the applicable matrix rate. The ESFA will use the matrix in place in the year that the learning aim started to calculate additional funding. For example, if the learning aim started in 2015 to 2016, the matrix in place at the time will be used. For learning aims that start on or after 1 August 2016, we will use the Single Activity Matrix (SAM) to calculate additional funding.
- 318. The additional hours are determined by calculating the difference between the total GLH planned for delivery of the unit or qualification and the maximum value for the GLH range that corresponds to the matrix rate for that unit or qualification (see the Funding rates and formula 2017 to 2018).
- 319. Guided learning hours are defined as:
 - 'All times when a member of staff is present to give specific guidance towards the qualification or module being studied on a programme. This includes lectures, tutorials, and supervised study in, for example, open learning centres and learning workshops. It also includes time spent by staff assessing learner's achievements, for example in the assessment of competence for NVQs. It does not include time spent by staff in the day-to-day marking of assignments or homework where the learner is not present. It does not include hours where supervision or assistance is of a general nature and is not specific to the study of the learners.'

General study time, for example in a library, should not be included even though a member of staff is in attendance.

- 320. The additional delivery hours will generate funding by matching the value of the additional hours to the matrix. The matrix value for that funding band will be added to the original rate of the aim to give an overall rate. All ESOL aims are assumed to have the base programme weighting (A) for the calculation of the additional amount.
- 321. The Additional delivery hours field may be used for approved ESOL units or qualifications and must not be used for non-regulated ESOL or any other ESOL qualifications.
- 322. For ESOL learning aims which start before 1 August 2015, the Additional delivery hours must not be returned. The previous interim arrangements detailed in the ESOL guidance continue to apply for these aims, this may include recording additional non-regulated learning aims.

Example

The learning aim being delivered is an ESOL Skills for Life. This has a matrix rate of £600. The aim is being delivered in a total of 150 guided learning hours.

The matrix rate of £600 maps to the activity type 'Medium provision (3)', highlighted below:

Funding		Programme weighting (PW)				
band – hours	Activity type	A – Base (unweighted)	B – Low	C – Medium	D – High	E or G* (specialist)
Up to 2	Very small provision (1)	£14	£16	£18	£22	£24
3 to 4	Very small provision (2)	£21	£24	£27	£34	£36
5 to 6	Very small provision (3)	£35	£39	£46	£56	£60
7 to 12	Small provision (1)	£50	£56	£65	£80	£86
13 to 20	Small provision (2)	£100	£112	£130	£160	£172
21 to 44	Small provision (3)	£150	£168	£195	£240	£258
45 to 68	Medium provision (1)	£300	£336	£390	£480	£516
69 to 92	Medium provision (2)	£450	£504	£585	£720	£774
93 to 100	Medium provision (3)	£600	£672	£780	£960	£1,032
101 to 196	Large provision (1)	£724	£811	£941	£1,159	£1,246

The maximum GLH for this band is 100 hours. The difference between the total GLH being delivered for the qualification and the maximum GLH for the aim's funding band is 150 - 100 = 50 GLH.

The value of 50 is therefore recorded in the Additional delivery hours field and will generate an additional £300 for the delivery of this learning aim (based on the funding band for 50 hours in the funding rates document)

The total funding for this aim is: £600 + £300 = £900

4.9.7 Funding adjustment for prior learning and Other funding adjustment

323. The Funding adjustment for prior learning field should be completed with the proportion of the learning aim that is still to be delivered if the learner is not undertaking the full scope of the learning aim because of prior learning. This can be because of a break in learning, a transfer from another provider, or because of prior learning when they join as a new learner on a new learning aim.

- 324. If you are delivering all of the learning for the aim and no adjustment to funding is required, then the field is not returned.
- 325. If the learner is returning from a break in learning or has transferred from another provider, as identified in the ILR as a 'restart', then the adjustment is based upon the time they have been in learning as a proportion of the time originally planned for this learning aim. This is based upon the percentage difference between the original planned duration and the proportion of that time that they have already been in learning. The funding adjustment is applied to the monthly funding instalments but not to the achievement element.
- 326. For a learner who starts a learning aim with prior learning and is not a restart, in other words they do not need to undertake the full scope of the learning, you must record the percentage of learning left to undertake. This calculation is at your discretion and you must retain evidence of the calculation for audit. It could, for example, be based upon the percentage of credits left to deliver, time left to deliver or learning left to deliver. The funding adjustment is applied to the monthly funding instalments and to the achievement element.
- 327. The Other funding adjustment field must only be completed if requested by the ESFA with the amount required to increase or decrease the funding for the learning aim, for reasons other than prior learning. If no adjustment to the funding of the learning aim is required, then this field must not be returned. The ESFA will inform providers of the factor to be used in this field if required.
- 328. For Adult skills funded A levels, if a learner undertakes both an AS and an A level in the same subject, you will need to record a funding adjustment on the ILR for the A level to take into account the prior learning completed for the AS learning aim. See Section 10 for additional details about recording AS and A levels on the ILR.

4.9.8 Completion status

- This field describes the degree of completion of the learning activities leading to the learning aim. You should ensure that this field is kept updated throughout the year.
- Details about how to record the completion status in various scenarios including transfers, breaks in learning and withdrawals, can be found in *Section 5*.
- 331. The final ILR return of the year should be updated with a status of 'withdrawn' (Completion status code 3) for any learners who do not return for a second or subsequent year.

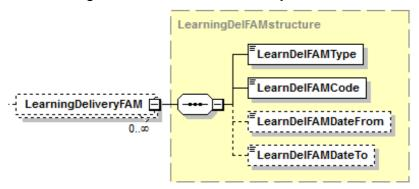
4.9.9 Withdrawal reason

Withdrawal reason data is used to exclude aims from the ESFA's qualification achievement rate (QAR) calculations and the learner from the DfE's completion and attainment measure. Full details about aim exclusions from the QAR calculations can be found in the QAR business rules. Details about learner exclusions from the DfE's completion and attainment measure are published in the Performance Tables' technical guidance.

Aims will only be excluded where a Learner Destination and Progression record is returned that identifies that the learner has started an apprenticeship, traineeship or supported internship.

4.10 Recording Learning Delivery Funding and Monitoring

- 334. For 2017 to 2018, the following type has been removed from the Learning Delivery Funding and Monitoring fields:
 - Special projects and pilots (SPP)
- 335. Data collected in the Learning Delivery Funding and Monitoring entity is used to identify additional attributes of the learning delivery to inform funding or for additional monitoring. The structure of this entity can be seen in the image below.



- 336. The Funding and Monitoring (FAM) type identifies the type of data to be collected and is recorded with an associated FAM code. Both a FAM type and FAM code are required for this data to be unique.
- 337. The Learning Delivery Funding and Monitoring entity is only required if any of the FAM type characteristics apply to that learning aim, please refer to the information on individual FAM types in the ILR specification for collection requirements.
- 338. There are sixteen Funding and Monitoring types as shown in the table below:

FAM Type	FAM Type Description	Definition
SOF	Source of funding	The organisation or source from which funding has been received directly for this learning aim in this teaching year
FFI	Full of co-funding indicator	Indicates whether Adult skills learning is fully funded of co-funded by the ESFA
EEF	Eligibility for enhanced apprenticeship funding	Indicated eligibility for enhanced apprenticeship funding
RES	Restart indicator	Identifies whether the learner has restarted the learning aim
LSF	Learning support funding	Identifies whether the learner requires learning support funding for this learning aim
ADL	Advanced Learner Loans indicator	Identifies whether the learning aim is financed by an Advanced Learner Loan
ALB	Advanced Learner Loans Bursary funding	Identified whether the learner is in receipt of Advanced Learner Loans Bursary funding for this aim

ASL	Community Learning provision type	Identifies the type of Community Learning activity being undertaken
FLN	Family English, Maths and Language	Identifies regulated English, Maths and Language courses that are delivered through the Adult skills funding model
LDM	Learning delivery monitoring	Indicates participation in programmes or initiatives
NSA	National Skills Academy indicator	Identifies delivery of learning by a National Skills Academy
WPP	Work programme participation	Identifies learning aims that are delivered as part of a DWP Work Programme
POD	Percentage of online delivery	The proportion of the curriculum design (scheme of work) delivered by computer mediated activity rather than by a lecturer
HEM	HE monitoring	The HE monitoring codes should be used if they apply for aims where Learning Delivery HE data is returned
HHS	Household situation	Information about the household situation of the learner
ACT	Apprenticeship contract type	Identifies the party with whom a Contract for Services to deliver an apprenticeship programme is held. Refer to Section 6 for further details

339. The ILR Specification provides further details about when FAM data is required.

Examples

 A learner is on an Adult skills funded apprenticeship programme and employed by an Apprenticeship Training Agency (ATA), the learner is fully funded and undertaking an apprenticeship framework programme in Construction with learning delivered at a National Skills Academy.

The following FAM records would be returned on the programme and component aims:

- 1. Source of funding code SOF105
- 2. Full or co-funding indicator code FFI1
- 3. Learning delivery monitoring code LDM130

The following FAM record would be returned on the programme aim only:

- 1. National Skills Academy code NSA4
- A learner is funded through Community Learning and undertaking Wider Family Learning. The following FAM records would be returned:
 - 1. Source of funding code SOF105
 - 2. Community Learning provision type code ASL4

Restart indicator

340. This must be used to indicate that the learner has restarted a learning aim or apprenticeship programme. The Restart indicator should only be used if the learner is returning to a learning aim they have previously started on, for example after a break in learning or if the learner has transferred from studying the same learning aim with another provider.

- 341. This indicator <u>must not</u> be used where the learner has transferred to a different learning aim or programme with either the same or a different provider.
- 342. If the learner has restarted their entire programme, then the Restart indicator must be recorded against the programme aim and all the learning aims within the programme that are restarted. If only one of the aims within the programme has been restarted, then the Restart indicator is only recorded against that aim.
- 343. For learners who have had a break in learning from 1 August 2013, you should record the Original learning start date in addition to the Restart indicator.

Learning support funding

- 344. Learning Support is provided to help providers to work flexibly and provide supporting activity to meet the learning needs of learners with an identified learning difficulty and/or disability. This will enable these learners to achieve their learning goal. Learning Support also provides funding to meet the cost of reasonable adjustments as set out in the Equality Act 2010.
- 345. The Learning Support Funding (LSF) FAM type should be recorded against one of the learning aims for learners who need learning support funding. For apprenticeship and traineeship learners, this is recorded on the programme aim record only.
- 346. For traineeship learners, once the Programme aim has ended the LSF is recorded against one of the remaining component aims if applicable: see *paragraph 754* for further details.
- 347. For Apprenticeship Standards under Funding Model 36 the LSF type can also be recorded under English/maths component aims. This is only the case where the English/Maths component aim extends beyond the programme aim, and the learner still requires learning support. This must still only be recorded on one aim at any point in time.
- 348. The LSF FAM type is used by all types of providers for learning aims funded through the Adult skills funding model and for all funded apprenticeships (including FE colleges, local authorities and private training providers) and should be recorded for all learners who require learning support funding.
- 349. If the learner's LSF status changes during their learning, this should be indicated by using the Date applies from and Date applies to fields on the LSF FAM record. The learning aim should remain unchanged.

Date applies from / Date applies to

- 350. The Date applies from and Date applies to fields must be completed when a Learning Delivery FAM type of Learning support funding (LSF) or Advanced Learner Loans Bursary funding (ALB) is recorded. These fields indicate when the funding is effective from and effective to.
- When a Learning Delivery FAM type of Apprenticeship Contract Type (ACT) is recorded, the Date applies from must be completed. The Date applies to must only be completed if the learning aim has a Learning actual end date or if there is another ACT record with a later Date applies from. See the *Section 6* for further details about recording these fields for ACT records.
- 352. If the status changes during the funding year, then new FAM records should be

added with new corresponding dates. You do not need to close the learning aim and open a new one.

Examples

- A learner has a learning aim start date of 1 September 2017 and the learner is in receipt of Learning support funding for two months. A Learning Delivery FAM record will be recorded with a FAM type of LSF, the Date applies from will be recorded as 1 September 2017, and the Date applies to will be 31 October 2017.
- If the learner received Learning support funding a month later, and is in receipt
 of the funding for three months, a second Learning Delivery FAM record of type
 LSF will be recorded with a Date applies from 1 December 2017, and a Date
 applies to 28 February 2018.
- 353. If the Learning support funding or Advanced Learner Loans Bursary funding is required for the entire duration of the learning aim, then the Date applies to field should be completed with the Learning planned end date. If this changes and the Learning support or Advanced Learner Loans Bursary funding is no longer required until the Learning planned end date, then the Date applies to field should be updated with the new earlier date.
- 354. If the period of time recorded on the ILR is less than one calendar month, then you will need to claim the Learning support funding through the EAS as detailed in the Funding Rules.
- 355. If Learning support funding or Advanced Learner Loans Bursary funding is required beyond the planned end date of the learning aim, then the Date applies to field should be updated to reflect this.

Family English, Maths and Language

- 356. The purpose for all Family, English, Maths and Language (FEML) learning aims is to support parents, guardians or carers, and their children's learning and improve their home environment. The full requirements for FEML learning aims can be found in the ILR Specification 2017 to 2018.
- 357. The Learning Delivery FAM type 'Family English, Maths and Language' (FLN) should be completed by providers only to record FEML learning aims that are delivered through the Adult skills funding model (Funding model 36).
- Where FEML learning aims are funded through the Community Learning funding model (Funding model 10), providers must record this using the Learning Delivery FAM type 'Community Learning provision type' (ASL).

Percentage of online delivery

- 359. The percentage of online delivery recorded in this field is the proportion of the curriculum design (scheme of work) delivered by computer mediated activity rather than by a lecturer. This is activity that replaces face-to-face lecturing type and is not time spent on researching information on the web.
- This field must be returned for all non-apprenticeship learning aims funded through the Adult skills funding model (Funding model 35) that start on or after 1 August 2014.

- 361. The percentage of online delivery recorded on the ILR should be what is planned as part of the curriculum design of the scheme of work for each learning aim. You do not need to track actual time spent online by individual learners. It is teaching and learning that is delivered through an online medium and replaces what would otherwise be delivered by a lecturer.
- 362. This data will be used to inform future policy and funding decisions. It will not be used directly for funding in 2017 to 2018 and will not form part of a provider's audit. Consequently, there are no specific evidence requirements that you need to meet for this data.
- 363. The following are examples of online learning:
 - Learning materials that the learner accesses on a college virtual learning environment such as Moodle
 - Video demonstrations or PowerPoint presentations accessed outside the classroom
 - Structured learning packages that are not facilitated by a lecturer
- 364. The following are examples of activities that do not constitute online learning and should not be included in calculation of the Percentage of online delivery:
 - A video of a practical demonstration that is shown in the classroom with the lecturer present
 - Work undertaken on a computer with a lecturer present
 - An online webinar delivered by a lecturer
 - Homework assignments that are undertaken online
 - Email/telephone or online tutorials or feedback discussions

4.10.1 Recording source of funding

The Source of funding code is closely linked to the funding model recorded for an aim. The table below gives an indicator of the most likely code combinations for Funding model and Source of funding:

Funding model	Source of funding
10	105
<mark>25</mark>	Usually 107, see guidance below for details
<mark>35</mark>	105
<mark>36</mark>	105
<mark>70</mark>	105
81	105
82	107
99	Any code except 105 or 107, if applicable

- This section sets out how the Source of funding (SOF) should be completed in the Learning Delivery Funding and Monitoring fields.
- This is particularly important for learners who turn 19 during their course of study or for learners aged 19 to 24 who have an Education Health Care Plan (EHC).

Learners who turn 19 during their learning aim or programme

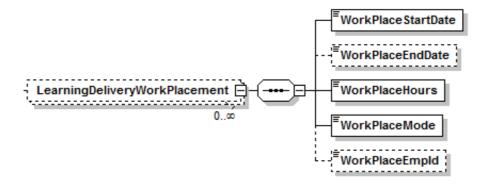
- 368. For 16 to 18 apprenticeships, no change to the learner's data is required if the learner turns 19 during the programme. The learner should continue to be recorded using Funding model code 35 and Source of funding code 105. A Learning Delivery FAM record does not need to be returned for Eligibility for enhanced apprenticeship funding (EEF).
- From 2017 to 2018, if the learner turns 19 whilst undertaking a 16-19 funded study programme (we class these learners as '19+ continuers'), then they will continue to be funded through the 16-19 funding model (code 25) and Source of funding (code 107) until they complete their study programme. This is a change from previous years where the majority of 19+ continuers were coded SOF105.

Learners aged 19 to 24 who have an Education Health Care Plan (EHC)

- 370. All learners aged 19 to 24 who have an Education Health Care Plan (EHC) must be recorded using Funding model code 25 and Source of funding code 107, unless they are on an apprenticeship programme. See *Section 6* for details about how to record Source of funding for 19 to 24 year old apprentices who have an EHC plan.
- 371. If any of these learners are also defined as high needs students, then this must be recorded in the Learner FAM fields using the High Needs Student (HNS) FAM Type.
- Once the learner becomes 25, the Source of funding code 105 should be recorded from the start of the next teaching year. The Source of funding must not be changed in-year. The funding model for these learners is unchanged: code 25.
- 373. The table below outlines how the Funding model and Source of funding fields should be completed for different combinations of age at start, current age, and whether or not the learner has an EHC plan.

Age on 31 August of teaching year in which learning started	Age on 31 August of current teaching year	EHC plan recorded	Funding model	Source of funding (SOF)
16-18	16-18	Yes or no	25	SOF107
16-18	19+	No	25	SOF107 (for all types of provider)
16-18	19-24	Yes	25	SOF107
16-18	25+	Yes or no	25	SOF105
19+	19+	No	35	SOF105
19-24	19-24	Yes	25	SOF107
19-24	19-24	No	35	SOF105
19-24	25+	Yes	25	SOF105

4.11 Recording work placements



- 374. The Learning Delivery Work Placement entity is used to collect additional data about individual work experience placements that are being undertaken by a learner as part of a traineeship, Supported Internship or 16-19 study programme. See *Section 8* for details of recording work experience for 16-19 funded study programmes and *Section 7* for details of work experience within a traineeship.
- 375. When a work experience learning aim is returned as part of a traineeship, Supported Internship or 16-19 study programme the aim must have one or more work placement records associated with it. If a learner undertakes multiple work placements during their learning programme, then separate work placement records will be recorded for each placement.
- Work experience learning aims are recorded using the non-regulated learning aim reference ZWRKX001 as listed in Appendix H of the ILR Specification.
- 377. The Work Placement entity is not required for ESF work placements: work placement records do not need to be sent for ESF funded work placements.
- 378. For 2017 to 2018, a new field to collect the planned work placement hours has been added to the Work Placement entity.
- 379. The Learning Delivery Work Placement entity has the following five fields:

Work placement start date

380. This is the start date of the individual work placement. This must be a valid date on or after the start date of the work experience learning aim.

Work placement end date

381. This is the actual end date of the individual work placement and must be a valid date on or before the actual end date of the learning aim. This field should record the actual end date of the work placement once the placement has finished.

Work placement hours

- 382. This is the planned number of hours for the individual work placement.
- 383. You must record the total planned hours associated with each individual work placement in this field.

Work placement mode

- 384. This describes the type of work placement being undertaken.
- 385. An external work placement is time spent with an external employer, external to the learning environment and at an external site.

- 386. A simulated environment in an education institution, such as a college restaurant run by an external organisation or experience in a college-based crèche that is a commercial enterprise, do not count as external work placements and should be recorded as internal.
- 387. Both internal and external work placements should be recorded on the ILR.

Work placement employer identifier

- 388. This field must be recorded for all learners undertaking a work experience placement as part of a traineeship or Supported Internship. It is not required for work placements that are part of other 16-19 study programmes.
- This field must contain a valid employer number from the <u>Employer Data Service</u> (<u>EDS</u>). To obtain a new employer number, contact the EDS helpdesk:

Phone: 01242 545 346

Email: Sde.servicecentre@education.gov.uk

4.12 Recording Higher Education (HE) data

- 390. The ILR contains two HE datasets: the Learner HE entity and the Learning Delivery HE entity. This HE data is requested by HEFCE and HESA.
- 391. These datasets are collected for learners and learning aims that meet the following criteria and where the collection requirements for the field apply:

For all providers

 Learning aims that are HEFCE funded as indicated in the Learning Delivery FAM fields using code SOF1

For grant funded provision (FE colleges and other grant funded providers):

- Learning aims that are level 4 or above in the LARS database and are funded by 16-19 funding (Funding model 25), Adult skills funding (Funding model 35) – non-apprenticeships only, or are not funded by the ESFA (Funding model 99).
- Learning aims that are identified as prescribed HE in the LARS database (using the EnglPrscID field) and are part of a higher apprenticeship programme (Programme type 20-23, 25)*
 *HEIs do not need to complete the Learner HE and Learning Delivery HE datasets on the ILR for higher and degree apprenticeship as this data will be included on your HESA return.

For contract funded provision (private training providers and all apprenticeships started from 1 May 2017)

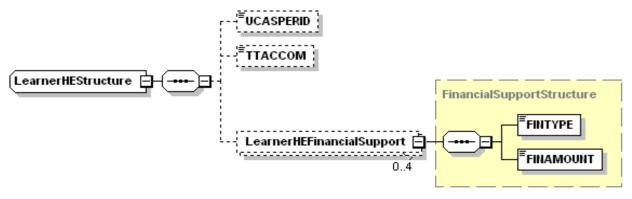
 Learning aims that are identified as prescribed HE in the LARS database (using the EnglPrscID field)

For Advanced Learner Loans provision (all grant funded, contract funded and loans only providers)

Learning aims that are level 4 or above in the LARS database and are funded through an Advanced Learner Loan (Funding model 99 and Learning Delivery FAM = ADL1)*
 *This applies in addition to the requirements above for all providers, grant funded and contract funded provision

- For learners with apprenticeship learning aims that are not prescribed HE, Community Learning or ESF funded learning aims, the HE data is not returned.
- 393. The Learner HE and Learning Delivery HE fields should be completed as accurately as possible: the use of default values should be avoided. Returning values such as 'not known' or 'not in HEIFES population' may adversely affect HEFCE funding and should only be used where appropriate.
- 394. In addition to the Learning Delivery HE fields, providers may also need to complete the HE monitoring data in the Learning Delivery FAM entity.
- 395. The Learner HE entity also contains the Learner HE Financial Support entity. The Learner HE Financial Support entity is completed annually. At the start of each academic year, any records relating to the previous academic year should be removed and are not returned.

Structure of the Learner HE entity



4.12.1 Recording Learner HE Financial Support

- 396. The Learner HE Financial Support entity collects details of the financial support received by the student for the year. This data will be used to understand the role that bursaries and other in-kind support play in determining the choice of where students study and the impact this has on their likelihood of continuing studies.
- 397. There are four financial types which can be collected. Each type can only be recorded once but the corresponding financial amounts are updated during the year.
- 398. Each Financial support type and Financial support amount pair should be recorded once per applicable Financial support type. Where the student is in receipt of multiple forms of a Financial support type (for example, two forms of cash support) these amounts should be summed and recorded under a single occurrence of the appropriate Financial support type.

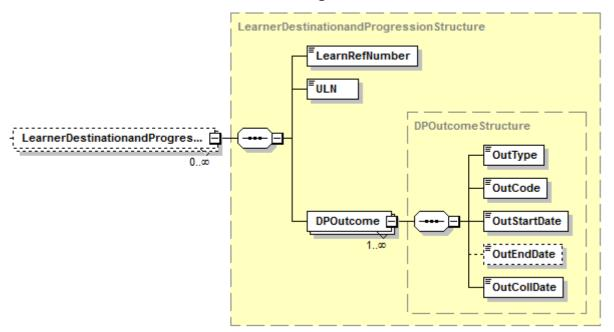
Examples

- A HE learner is in receipt of a scholarship and receives a payment on 15 September 2017 for £200. A Financial support type of Cash is recorded with a corresponding Financial support amount of £200.
- During the year, the same learner is in receipt of another scholarship payment of £400 and an accommodation discount of £300. A Financial support type of Accommodation discount is recorded with a corresponding Financial support amount of £300. The existing record with a Financial support type of Cash is updated to have a value of £600 (to include both scholarship payments).

4.13 Recording Learner Destination and Progression

- 399. This data is collected in the ILR to demonstrate how the FE sector is contributing to the future success of learners. Destination and Progression outcomes for a learner include gaining employment or going on to further study.
- 400. Destination and Progression data is required for all learners except Community Learning, non-funded learners, apprenticeship standards, and apprenticeships funded through the Apprenticeship funding model (Funding model 36).
- 401. The Learner Destination and Progression entity records the destination or progression outcomes for a learner, these outcomes will usually be reported after the learner has completed or withdrawn from the activities on their original learning agreement or plan. You do not need to complete a Destination and Progression record at the end of every learning aim: see *section 4.13.1* for further details about when to record and return destination data.

Structure of the Learner Destination and Progression record



- 402. The Learner Destination and Progression entity has been designed to be a standalone dataset which can be returned either:
 - In the same ILR file as the Learner and Learning Delivery records for the learner, or
 - On its own in the following teaching year.
- 403. The Learner reference number and Unique Learner Number (ULN) are included to enable data from this dataset to be matched to Learner and Learning Delivery data for reporting purposes.
- 404. For each Learner Destination and Progression record, you must return the following fields:
 - Outcome type
 - Outcome code
 - Outcome start date this must be the date that the outcome started
 - Outcome collection date this is the date on which you received the information about the learner's destination

- 405. The Outcome end date field does not need to be returned if the destination is ongoing.
- 406. The Outcome type identifies the type of destination or progression outcome being recorded and is returned with an associated Outcome code. Both an Outcome type and Outcome code are required for the record to be unique.
- 407. You can return as many Destination and Progression records for a learner as necessary, there is no limit. More than one destination record can be recorded with the same Outcome start date, however these records cannot have the same Outcome type and code combination.

4.13.1 When to collect and return Destination and Progression data

- 408. Destination and progression data is required to be collect for all types of learning apart from apprenticeship standards.
- 409. The learner Destination and progression is collected when the learner has completed or withdrawn from all the activities on their original learning agreement or plan.
- 410. Desitnation and progression data is required to be returned within two months of the learning being completed.

Point of destination data collection	Provision type	Notes
When learner leaves the learning provider	Adult skills funded apprenticeships (Funding model- 35, including 16-18- apprenticeships) Adult skills funded non- apprenticeship provision (Funding model 35 and 81)	For ESF matching purposes
6 months after the learner leaves the learning provider	Traineeship learners (Programme type 24)	
During the year after the learner leaves the learning provider	16-19 funded learners (Funding- model 25 and 82)	
As detailed in the ESF contract	ESF funded learners (Funding-model 70)	
When the learner progresses to a new programme of learning with the same learning provider	All learners, as applicable	The destination should be recorded when the learner starts their next programme of study

- 411. For learners who complete a traineeship, refer to *Section 7* for additional guidance about completing the destination data. For ESF funded learners, refer to *Section 9*.
- 412. As with Learner and Learning Delivery records, you must continue to include Destination and Progression records in each ILR file that you send for the teaching year.
- 413. Your 2017 to 2018 ILR returns should include all Learner Destination and

- Progression records where the collection date is between 1 August 2017 and 31 July 2018. This may be for learners who completed their learning in 2016 to 2017 or in 2017 to 2018.
- 414. You can continue to record and update data about a learner's destination and/or progression until the end of the teaching year following the ILR year in which their learning ended.
- 415. If a learner is no longer in learning with you in the following year and you are returning Destination data for that learner, then you do not need to return their Learner or Learning Delivery data from the previous year unless the learner was ESF funded or on a traineeship.
- 416. If a Destination record of 'Apprenticeship' is recorded, then an outcome record of employment does <u>not</u> also need to be added.
- 417. For Adult skills job outcome payments, you must complete the Employment outcome field in the Learning Delivery entity. The data recorded in this field should be consistent with the information recorded for that learner in the Destination and Progression entity. Further details about these job outcome payments can be found in the funding rules.
- When a learner was employed prior to learning and remains employed with the same employer following their learning, or where the learner was unemployed prior to learning and remains unemployed following their learning, then the Outcome start date should be recorded as the day after the Learning actual end date.
- 419. Outcomes that are due to occur in the future can be recorded, for example where a learner has a place on a course that is due to start in two months' time. A future outcome should only be recorded if it has a definite start date within the following year: aspirational outcomes must not be recorded. You should be aware that future outcomes will not count as positive destinations unless they are later confirmed to have taken place. See *section 4.13.2* below for details about how to update destination and progression records.

4.13.2 Updating destination and progression records

420. If you record a destination or progression outcome for a learner that you later wish to update, for example if the learner confirms that they are still in a job at a later date, then you can update the original record and amend the collection date. A new destination record with the same outcome type and code does not need to be added.

Examples

- An unemployed Adult skills funded learner finishes all of their aims in March 2018, their training provider contacted them on 1 July 2018 to learn that they progressed into full-time employment and had started working on 12 June 2018.
 A Destination and Progression record is returned in the 2017 to 2018 ILR for this learner. The record will contain:
 - Outcome type = EMP
 - Outcome code = 1
 - Outcome start date = 12 June 2018
 - Outcome collection date = 1 July 2018
- A learner completes a traineeship on 1 September 2017 and progresses onto an apprenticeship with the same provider on 14 November 2017.
 In addition to the Learner and Learning Delivery records, the provider must return the following Destination and Progression record:
 - Outcome type = EDU
 - Outcome code = 2
 - Outcome start date = 14 November 2017
- A 16-19 year old learner finishes a study programme on 20 March 2018 and progresses into full-time employment. The provider must return a Destination and Progression record as follows with an Outcome start date of the date the learner started working:
 - Outcome type = EMP
 - Outcome code = 1

On 4 May 2018 the learner enrols back with the provider onto a further full-time programme of study having left employment. The provider must add an Outcome end date onto the previous Destination and Progression record and update the Outcome collection date with the date that they received the updated information.

In addition to this, a new Destination and Progression record must be added with the relevant Outcome start and collection dates to reflect the education destination:

- Outcome type = EDU
- Outcome code = 4

Section 5 Completing the ILR: recording learner changes

- 421. Information recorded in the ILR may change as a result of either a change in circumstances of the learner or a change to the learning aims they are studying. This section contains guidance about:
 - Correcting errors
 - Recording changes to a learner's details
 - Recording changes to a learner's programme or learning aim
- 422. Specific guidance about recording changes that only apply to apprenticeship or traineeship programmes, such as how to record a transfer from one apprenticeship to another, can be found in *Section 6 Completing the ILR:* recording apprenticeship programmes or *Section 7 Completing the ILR:* recording traineeship programmes as applicable.

5.1 Correcting errors

- 423. Data entry errors found in ILR data can usually be corrected as soon as the error is found, as long as the error was made in the current teaching year.
- 424. Any changes that are made outside of the funding qualifying period must be due to administrative errors only and <u>not</u> due to a learner changing courses.
- 425. Contact the <u>Service Desk</u> on 0370 2670001 if you need advice about correcting data.

5.1.1 Correcting data errors after 2016 to 2017 hard close

- 426. If data is found to be incorrect after the hard close (R14) of the previous year and the data is incorrect due to an administrative error, then the data should be corrected in the ILR data for the current year and continue to be returned for the duration of the current ILR year. The previous year's ILR file must not be amended.
- 427. Outlined below are various scenarios of incorrect data and the process for correcting these errors.
- 428. Please note that data from the previous year must only be amended in the current year if it is incorrect due to an administrative error.
- 429. You must not amend the following fields (see section 5.3.2 for further details):
 - Learning start date
 - Learning planned end date
- 430. If an aim that was recorded as complete in the 2016 to 2017 R14 ILR file and continues to be returned in 2017 to 2018, then the Learning actual end date must not be changed between the 2016 to 2017 R14 file and the data returned in 2017 to 2018.

Continuing learners who have an incorrect learning aim reference, or funding model

431. On the incorrect learning aim, set the Completion status to code 3 'withdrawn' and the Withdrawal reason to code 40 'Learner has transferred to a new learning aim with the same provider'. Record the Learning actual end date with the same date as the Learning start date (this date will be in the previous ILR year).

432. Record a new learning aim with the correct Learning aim reference and/or funding model. The Learning start date and Learning planned end date must be the same as on the original (incorrect) aim. Do not amend the Learning start date or Learning planned end date. The new aim record should not be recorded as a restart.

Learners reported in 2016 to 2017 as continuing who have now been identified as withdrawn

- 433. On the learning aim, set the Completion status to code 3 'withdrawn' and complete the Withdrawal reason field with the relevant code. Record the Learning actual end date as the last day the learner was in learning: this will be in the previous ILR year, do not use 1 August 2017.
- 434. You must add a Destination and Progression record for this learner if applicable.

Learners on a break in learning in 2016 to 2017 who have now been identified as withdrawn

- 435. On the learning aim, set the Completion status to code 3 'withdrawn' and complete the Withdrawal reason with the relevant code. <u>Do not</u> amend any of the date or other aim data.
- 436. You must add a Destination and Progression record for this learner if applicable.

Continuing learners whose Learning planned end date has now been identified as significantly incorrect

- 437. On the learning aim, set the Completion status to code 3 'withdrawn' and complete the Withdrawal reason using code 40 'Learner has transferred to a new learning aim with the same provider'. Record a Learning actual end date of 1 August 2017.
- 438. Record a new learning aim with the same Learning aim reference and a Learning start date of 1 August 2017 and the correct Learning planned end date. Record this aim as a restart (Learning Delivery Funding and Monitoring Type = RES), and complete the Funding adjustment for prior learning field with the percentage of learning that is still to be delivered.
- 439. This data should only be changed when it is identified as incorrect due to administrative errors. The Learning planned end date must not be changed to take into account a revised planned end date due to a change in circumstances such as illness, slow progress or unemployment.

5.1.2 Correcting data for reasons other than data errors

- 440. If learning recorded as funded is identified in-year as ineligible for funding, the ESFA may require you to amend the records to ensure no funding is claimed.
- 441. To correct data errors due to a funding compliance issue in-year, you must:
 - Update the funding model recorded on the aim that has been deemed ineligible for funding to Funding model code 99 (Non-funded)
 - Continue to accurately record the learning you are delivering. You must not simply record the aim as withdrawn and continue to return it on the original funding model.

5.2 Recording changes to a learner's details

Where there is a change in the learner's circumstances which does not lead to a change in their learning programme, for example a new address or a change in

contact details, then the learner's data can be updated.

5.3 Recording changes to a learner's programme or learning aim

443. All changes to learning objectives and aims must be recorded in the learner file (previously called 'Learning Agreement').

5.3.1 Changes to learning aims within the funding qualifying period

- For Adult funded learners (Funding model 35 and 81), the funding qualifying period is defined in the <u>Adult education budget funding and performance</u> management rules 2017 to 2018 and is based on the number of days in learning for each learning aim.
- For 16-19 funded learners (Funding model 25 and 82), the qualifying period to be eligible for funding each year is defined in the 16-19 rates and formula guide 2017 to 2018, and is based upon the number of weeks in learning at Learner level.
- 446. If the learner changes their learning aim during the funding qualifying period, then the learning aim details can be amended on the original ILR record.
- 447. Any changes to learning aims after the funding qualifying period must be recorded as a withdrawal or transfer.

5.3.2 Changes to the Learning start and end dates

- 448. These fields inform the funding received. You <u>must not</u> make any changes to the start or planned end dates after the funding qualifying period, except to correct errors.
- 449. If the learner is transferring to a new learning aim or programme, then the existing programme aim or learning aim must be closed and a new programme and/or learning aim(s) created.
- 450. The Learning planned end date must be entered at the start of the learning aim. It is important that this date is set realistically based on a range of factors including the learner's initial assessment, delivery patterns and historic performance.
- 451. You <u>must not</u> update the Learning planned end date once it has been entered, even if the learner continues on the learning aim beyond that date. If a learner continues their learning beyond the planned end date this should be reflected in the Learning actual end date field; the Learning planned end date must remain unchanged.
- 452. The Learning start date and Learning planned end date must remain the same between teaching years as they are used in the calculation of funding and achievement rates. If an aim was returned in 2016 to 2017 with a Learning actual end date and continues to be returned in 2017 to 2018, then the date in the Learning actual end date field must not be changed between the two ILR years.

5.3.3 Recording learner absence or withdrawal

453. You must determine the intent of learners who are absent from learning, whether the learner expects to return to learning, and the reason for the absence. You are expected to have robust absence monitoring and an absence and withdrawal policy, which you implement to ensure that the progress of all learners is monitored.

- 454. A learner must be considered to have withdrawn from a programme of learning when they have:
 - Made known a decision to withdraw from the learning,
 - Exceeded the training provider's absence and withdrawal policy, or
 - Been removed from learning by their training provider.
- When a learner withdraws, the programme aim (where applicable) and any learning aims should be closed as in *Table 1*.

Table 1: A learner has withdrawn from learning with no intention to return

Field name	Data returned
Employment outcome	Returned if applicable
Completion status	3
Learning actual end date	Date of last learning activity for the aim
Withdrawal reason	Relevant code
Outcome	3
Outcome grade	Data not returned

- 456. You must include learners in the ILR who have attended one episode of learning. If a learner withdraws within the funding qualifying period, the learner must still be included in the ILR.
- 457. If a learner withdraws <u>without</u> completing one episode of learning, for example without attending the first class, then they <u>must not</u> be included in the ILR.
- 458. Further guidance about recording absence or withdrawal for apprentices can be found in *Section 6*.

5.4 Recording breaks in learning, transfers and restarts

- 459. There are various circumstances where a learner may restart their learning, these include:
 - Restarts after an agreed break in learning: section 5.4.1
 - Restarts after a learner has transferred: section 5.4.2
 - Restarts after withdrawing: section 5.4.3
- 460. Specific guidance about recording transfers and withdrawals for AS and A level learning aims can be found in *section 10.2*.
- Additional guidance about recording breaks, transfers and restarts for apprentices can be found in *Section 6*.
- When an agreed break in learning occurs on the same date as aims being completed, the agreed date for the break in learning should be recorded as the following day.

5.4.1 Recording agreed breaks in learning For Adult skills funded learners

463. If the learner is taking an <u>agreed</u> break in learning <u>and intends to return</u>, for example for economic reasons, long term sickness, maternity leave or religious trips, then this should be recorded by closing the aims in the ILR as in *Table 2*.

- 464. You must not record a break in learning unless you and the learner have agreed this, the learner intends to return to learning at a later point, and there is supporting evidence in the learner file.
- 465. You must continue to report a learner on a break in learning in your ILR until either the learner returns and restarts their learning, or you report the learner as having withdrawn.
- 466. If the learner does not return from an agreed break in learning, then the learning aim record(s) must be updated to indicate that the learner has withdrawn (see *Table 1*).
- 467. If the learner began an agreed break in learning in 2016 to 2017, is still on this break in 2017 to 2018 and they still intend to return, then the learning aims should continue to be returned in the 2017 to 2018 ILR as described in Appendix B.

Table 2: A learner is Adult funded and taking an agreed break in learning

Field name	Data returned
Employment outcome	Data not returned
Completion status	6
Learning actual end date	Date of last learning activity for the aim
Withdrawal reason	Data not returned
Outcome	3
Outcome grade	Data not returned

- 468. If the learning aim that the learner was following is no longer available when they return (in other words, the certification date has passed), then you cannot class this as a break in learning. This limits the length of time that a learner can have as a break in learning.
- When the learner returns to learning, a new programme aim (if required) and learning aim(s) should be created as in *Table 3*. The original learning aims <u>must not</u> be reopened.

Table 3: Recording new aims when a learner returns from an agreed break in learning

Field name	Programme aim	Other aims
Learning start date	Date on which the learner restarts the programme after the break	Date on which the learner restarts the learning aim after the break
Original learning start date (from 1 August 2013)	Date on which the learner originally started the programme	Date on which the learner originally started the learning aim
Learning planned end date	New planned end date for the programme	New planned end date for the learning aim
Funding adjustment for prior learning	Not returned	Proportion of the learning aim still to be delivered
Restart indicator (Learning Delivery FAM)	Use code RES1	Use code RES1

470. Guidance about recording agreed breaks in learning for apprenticeship programmes can be found in *Section 6*.

For 16-19 funded learners

- 471. The ILR does not record breaks in learning for 16-19 funded learners (Funding model 25 and 82).
- 472. If a 16-19 funded learner has agreed a leave of absence with you, then the learning aim record(s) should be left open. When the learner completes their learning aim(s), these are closed in the normal way.
- 473. If the learner withdraws from learning, then the learning aims are closed (see section 5.3.3 above). If this learner later returns to the same programme of study, these aims can be reopened at your discretion depending upon the timing. For example, if a learner withdraws in May 2017 and does not return until November 2017, then the aim in the 2016 to 2017 ILR will be recorded as withdrawn and new aims must be recorded in the 2017 to 2018 ILR with a Learning start date in November.
- 474. If a learner is absent on an agreed leave of absence at the start of a new teaching year, then you must continue to submit an ILR record for the learner and should record the planned hours that the learner will undertake for the year when they return to learning.

Qualification Achievement Rates (QARs) and breaks in learning

- 475. Aims recorded as on a break in learning (Completion status 6) will be excluded from QARs according to the hybrid end year. However, they will be included in the following hybrid end year as a withdrawal if:
 - They do not have a corresponding restart record in the same academic year as the agreed break was recorded, or
 - They do not have a corresponding restart record in the following academic year, or
 - They do not have a corresponding restart record in the R04 ILR return of the year after that.
- 476. For example, if an aim with a Learning planned end date in July 2016 was recorded with an agreed break in learning in April 2016 but did not have a restart record in 2015 to 2016, or 2016 to 2017, or by R04 of 2017 to 2018, then it will be treated as a withdrawn aim in the 2016 to 2017 academic year.
- 477. Where the completion status of an aim recorded as an agreed break has been updated, we will use that information when calculating QARs and have amended the definition of the hybrid end year to become the later of the planned or actual end date or reported year. See the <u>business rules for qualification achievement rates</u> for further details.

5.4.2 Recording learner transfers

A learner transfers to a different learning aim within the same provider

478. If a learner changes their learning aim during the funding qualifying period, then the learning aim details (including the start and planned end date) can be amended on the ILR record.

479. If a learner transfers to another programme or learning aim after the funding qualifying period, then the original learning aim record(s) will need to be closed and new learning aim(s) added: see *Table 4*. You should not just amend the details on the original learning aim(s).

Table 4: Recording a learner transfer to a new learning aim within the same provider

Closing aims

Recording new aims after a transfer within the same provider

Field name	Data returned	Field name	Data returned
Employment outcome	Data not returned	Learning start date	Date on which the learner starts the new
Completion status	3		learning aim
Learning actual end date	Date of the last learning activity for the aim	Original learning start date (from 1 August 2013)	Data not returned
Withdrawal reason	40	Learning planned end date	Planned end date for the new aim
Outcome	3	Funding adjustment for prior learning	If applicable
Outcome grade	Data not returned	Restart indicator (FAM)	Data not returned

480. The start date of the new learning aim cannot be earlier from than the actual end date of the learning aim that the learner has transferred from or may be slightly later if there is a delay in the learner starting the new aim.

A learner transfers from Adult skills funded non-apprenticeship learning to a funded apprenticeship with the same provider

- 481. Any learning aims that the learner will continue to study are left open and will continue to be recorded as non-apprenticeship learning. The Programme type, Framework code, Apprenticeship pathway and Standard code fields are not completed for these aims. The funding model and other details (including the planned end date) of the learning aim must not be changed.
- 482. Any learning aims that the learner is not continuing with must be closed as in *Table 4*.
- Any new aims required for the apprenticeship, including a programme aim and associated financial details, should be added to the learner's record. Refer to Section 6 for details about recording aims for apprenticeships.
- 484. Start and planned end dates for the programme aim and component aim(s) of the apprenticeship need to be agreed and recorded. The start dates for these aims will be after the start date of the non-apprenticeship aim.
- This <u>does not</u> apply to 16 to 18 year old learners who transfer from a <u>16-19 funded</u> study programme to an apprenticeship or vice versa within the same provider. In this situation, all the aims should be closed as in *Table 4* and new aims started. Prior learning must be taken into account when agreeing a price for an apprenticeship programme.

A learner transfers to a different provider

- 486. This guidance applies where an individual learner transfers to a different provider. For transfers of cohorts of learners due to contracting changes and changes in a provider's organisational structure such as mergers and take-overs, see *A cohort of learners transfers to a new provider (due to a merger)* below.
- 487. Learners who transfer to a new provider before completing their learning aim or programme are recorded as shown in *Table 5* below.

Table 5: Closing aims when a learner transfers to a different provider

Field name	Scenario 1: Learner transfers to different learning aims with a different provider	Scenario 2: Learner is continuing the same learning aims with a different provider
Employment outcome	Data not returned	Data not returned
Completion status	3	3
Learning actual end date	Date of the last learning activity for the aim	Date of the last learning activity for the aim
Withdrawal reason	2 or 41 (as applicable) See <i>paragraph 489</i> below for details of when to use code 41	2 or 7 (as applicable)
Outcome	3	3
Outcome grade	Data not returned	Data not returned

- 488. The new provider will create new learning aims for the learner (with new start dates and new planned end dates where applicable); see *Table 6*.
- 489. Withdrawal reason code 41 should only be used to identify where a learner has transferred from a 16-19 funded study programme or Adult skills funded learning in order to take up an apprenticeship programme, traineeship or Supported Internship.
- 490. For provider changes due to minimum contract levels, code NLM18 should be recorded in the Learner FAM fields. For a merger or take-over, code NLM17 should be recorded: see *A cohort of learners transfers to a new provider (due to a merger)* below.

Table 6: Recording new aims when a learner transfers to a different provider

3 :			
Field name	Scenario 1: Learner transfers to different learning aims with a different provider	Scenario 2: Learner is continuing the same learning aims with a different provider	
Learning start date	Date on which the learner starts the new learning aim	Date on which the learner restarts the learning aim (or date of merger or take-over, if applicable)	
Original learning start date (from August 2013)	Data not returned	Data returned if known for mergers or take-overs	
Learning planned end date	Planned end date for the new learning aim	New planned end date for the learning aim	
Funding adjustment for prior learning	If applicable	The proportion of the learning aim still to be delivered (non-programme aims only)	
Restart indicator (Learning Delivery FAM)	Data not returned	Use code RES1	
National Learner Monitoring (Learner FAM)	Use code NLM17 or NLM18 (if applicable)	Use code NLM17 or NLM18 (if applicable)	

491. For OLASS learners, a change in unit of procurement that results in a change in provider is recorded in the same way as a learner transfer to a different provider (see above). The learning aims with the original unit of procurement must be closed and new learning aims recorded with the new unit of procurement. Where the learner is continuing the same learning aims with the new unit of procurement see Scenario 2 in *Table 6*.

A cohort of learners transfers to a new provider (due to a merger)

- When providers merge, the approach required to record the learners on the ILR is dependent on the provider type.
- 493. For Training Organisations (contract funded providers), Learners must be transferred individually following the guidance in the section above (A learner transfers to a different provider). On the new provider's ILR data, the Learner FAM code NLM17 must be recorded for all learners who transferred due to the merger.
- 494. For Colleges (grant funded providers), Colleges merging in-year in 2017 to 2018 can continue to submit separate ILRs for the rest of the academic year. However, all new Apprenticeship provision starting after the merger date must be recorded against the new merged UKPRN.
- 495. Further guidance for 2018/19 and beyond will be issued, in due course next year, once the ESFA has carried out a full review of options for merging colleges.

5.4.3 Recording restarts (without an agreed break in learning)

496. The following guidance applies in scenario such as where a learner has withdrawn

- from their learning for a reason other than an agreed break in learning or transfer, and subsequently returns to learning on the same aim(s). See *sections 5.4.1* and *5.4.2* above for details about how to record agreed breaks in learning and transfers.
- When the learner withdraws, their learning aims must be closed as in *Table 1*, with the relevant code in the Withdrawal reason field.
- 498. If the learner later returns to learning, the new aims must be created as in *Table 7*. The original learning aims must not be re-opened.

Table 7: Recording new aims when a learner restarts learning without an agreed break

Field name	Programme aim	Other aims
Learning start date	Date on which the learner restarts the programme	Date on which the learner restarts the learning aim
Original learning start date (from 1 August 2013)	Not returned	Not returned
Learning planned end date	New planned end date for the programme	New planned end date for the learning aim
Funding adjustment for prior learning	Not returned	Proportion of the learning aims still to be delivered (if applicable)
Restart indicator (Learning Delivery FAM)	Use code RES1	Use code RES1

5.5 Recording learning outcomes

- 499. The ILR must be completed and updated regularly to reflect progress in the learner file (previously called 'Learning Agreement'). Information should be updated when the outcome of the learning is known.
- 500. See *Table 8* below for recording continuing and achieved aims.

Table 8: Recording continuing and achieved aims

Field name	Continuing aims	Achieved aims
Employment outcome	Data not returned	Return if applicable
Completion status	1	2
Learning actual end date	Data not returned	Date of the last learning activity for the aim
Withdrawal reason	Data not returned	Data not returned
Outcome	Data not returned	1
Outcome grade	Data not returned	Relevant grade, see Appendix Q

501. The Employment outcome field is only completed for learning aims which are either part of a programme that is funded to deliver employment outcomes or a programme where separate employment outcome payments are made.

5.5.1 Recording retakes and resits

502. If a learner undertakes a learning aim, finishes learning, takes the final

- assessment and fails, then this aim should be closed and recorded as 'not achieved' (Outcome code 3).
- 503. Where this learner is then identified as needing further support or additional learning in order to pass the assessment, then a new learning aim should be recorded as a restart with a Funding adjustment for prior learning to account for the new learning required to pass the resit. You <u>must not</u> amend the original, closed learning aim.
- 504. Where no further learning is required and the learner is <u>only</u> resitting the assessment or exam, then this is not funded by the ESFA and a new aim <u>must not</u> be recorded.

5.6 How to delete records

- 505. Erroneous learner records can be deleted from the ILR data held by the ESFA by sending an ILR file with the erroneous Learner and associated Learning Delivery and/or Learner Destination and Progression records removed from the file.
- 506. Learner records should not be deleted unless the learner withdraws without completing one episode of learning, for example the learner withdraws without attending the first class.
- 507. Where files have been merged using the amalgamation facility in FIS, care should be taken to ensure that the learner is deleted correctly.
- 508. You should keep a record of any learner deletions.

Section 6 Completing the ILR: recording apprenticeship programmes

- For 2017 to 2018, the guidance about recording apprenticeships started on or after 1 May 2017 has been incorporated into this support manual. This was previously published as a separate document.
- The following section contains guidance for recording apprenticeship framework and apprenticeship standard programmes, which include Intermediate-level Apprenticeships, Advanced-level Apprenticeships, and Higher and Degree Apprenticeships.
- 511. This guidance is divided into the following sections:
 - Guidance that applies to all apprenticeship programmes (including guidance for recording Higher and Degree apprenitceships, and requirements for Higher Education Institutions)
 - Additional guidance for apprenticeship frameworks recorded on Funding model 35
 - Additional guidance for apprenticeship standards recorded on Funding model 81
 - Additional guidance for apprenticeship frameworks and standards recorded on Funding model 36
 - Additional guidance for apprenticeship frameworks and standards recorded on Funding model 99

6.1 Guidance for all apprenticeship programmes

- 512. The following applies to <u>all</u> apprenticeship programmes. This guidance is in addition to the information in <u>Section 4</u> which applies to all types of learning provision (unless otherwise stated).
- 513. The term 'assessment' in the following guidance is used to refer to the end point assessment portion of an apprenticeship standard programme. This does not refer to continuous assessment, e.g. continuous assessment conducted as part of National Vocational Qualification (NVQ) learning aims.

National Insurance number

- 514. All apprentices must have a National Insurance (NI) number. The NI number does not need to be returned until the apprentice starts on their programme or shortly after: you should make this clear on any enrolment system or data collection form.
- 515. NI numbers <u>cannot</u> be issued on request to young people below the age of 15 years 9 months. HMRC issues NI numbers to all young people between the ages of 15 years 9 months and 15 years 11 months so that they have a number when they reach the age of 16 and can start an apprenticeship.

6.1.1 Recording employment status for apprenticeships

- 516. Employment status data is used to monitor and ensure eligibility for funding for apprentices; you must complete the employment status records accurately.
- 517. For all apprentices, you must return an employment status record for the

- apprentice's employment status prior to the start of their apprenticeship programme. For details about how to record employment status on the ILR, refer to section 4.8.
- 518. A new employment status record with a Date employment status applies of the first day of the apprenticeship programme must be added if:
 - The apprentice was unemployed prior to starting the programme, or
 - The apprentice was employed with a different employer prior to starting their programme.
- All apprentices must have an employment status record that applies on the first day of their programme with an employment status of 'In paid employment' (Employment status code 10).
- 520. If there is <u>any</u> change in the apprentice's employment status or employment status monitoring during their programme, then a new employment status record must be added to accurately record this. For example, a new record must be added if the apprentice changes employer, changes their hours of work, or ceases to be employed.
- 521. There are circumstances in which a change to an apprentice's employment status will make the apprentice ineligible for funding; refer to the applicable Funding Rules for details.
- 522. Small employers (as defined in the <u>Funding Rules</u>) should be identified on the ILR by recording the code SEM1 in the Employment Status Monitoring fields. You <u>do not</u> need to identify small employers on the ILR for frameworks recorded on Funding Model 35.

Examples

1. Apprentice who is unemployed prior to starting the programme

A learner starts an apprenticeship programme on 15 September 2017 with ABC Engineering. The learner was unemployed and looking for work prior to starting the apprenticeship.

- An Employment status record with a date prior to 15 September 2017 is recorded with a status of 'Not in paid employment and looking for work and available to start work' (code 11).
- A second Employment status record with a date of 15 September 2017 is recorded with a status of 'In paid employment' (code 10). The Employer identifier for ABC Engineering is recorded.

2. Apprentice who is employed with a <u>different</u> employer prior to starting the programme

A learner starts an apprenticeship programme on 28 September 2017 with ABC Engineering. The learner was employed in the week prior to starting the apprenticeship with a different employer.

- An Employment status record with a date prior to 28 September 2017 is recorded with a status of 'In paid employment' (code 10). No Employer identifier needs to be recorded.
- A second Employment status record with a date of 28 September 2017 is recorded with a status of 'In paid employment' (code 10). The Employer identifier for ABC Engineering is recorded.

3. Apprentice who changes employer and progresses to a second apprenticeship programme

A learner progresses from an Intermediate-level apprenticeship framework to an Advanced-level apprenticeship framework. On 4 June 2018 with a new employer (DEF Engineering).

 A new Employment status record with a date of 4 June 2018 is recorded with a status of 'In paid employment' (code 10). The Employer identifier for DEF Engineering is recorded.

6.1.2 Recording learning aims for apprenticeship programmes

- 523. For apprenticeship programmes, you must record an aim that describes the overall apprenticeship programme. This aim is known as the 'programme aim' and is recorded using the Learning aim reference 'ZPROG001'.
- You must record all learning undertaken as part of the apprenticeship programme, including regulated qualifications and non-regulated learning activity; this learning is recorded as 'component aims' using the appropriate Learning aim references from the LARS database.
- 525. All apprenticeship programmes must be recorded with one programme aim and at least one component learning aim.
- 526. For an apprenticeship framework programme, the component aims will be the competency, knowledge and functional skills elements of the framework. Details of

- whether a qualification is the competency or knowledge element of an apprenticeship framework are held in the LARS database. An apprentice cannot be recorded as in learning on more than one competency aim at any one time.
- For an apprenticeship standard, if no regulated qualifications are undertaken, then you must record one of the non-regulated learning aims from Category E of Appendix H. Refer to sections 4.9.2 and 4.9.3 for further details about recording non-regulated aims and how to search for these aims in the LARS database.
- 528. If there is a delay in the publication of an accredited qualification specified for the apprenticeship programme, then you can temporarily record a proxy aim by following the guidance in section 4.9.4.
- 529. The Aim type field is used to identify whether a learning aim is a programme aim or component aim:
 - The programme aim is recorded with Aim type code 1
 - Component aims are recorded with Aim type code 3
- 530. The programme aim may have a start date, end date, completion status and outcome that differs from the component aims.
- 531. The table below highlights some of the key Learning Delivery fields recorded for apprenticeship aims and guidance about completing them. The full lists of fields required for apprenticeships can be found in Section 13.

Field name	Notes			
Learning aim reference number	This must be a valid code in the LARS database. For the programme aim, the code ZPROG001 must be used.			
Aim type	This identifies whether the learning aim is a programme aim or a component aim			
Funding model	For funded frameworks started, or originally started, before 1 May 2017, use code 35			
	For funded standards started, or original started, before 1 May 2017, use code 81			
	For funded frameworks or standards started on or after 1 May 2017, use code 36			
	For non-funded frameworks or standards, use code 99			
Programme type	This should be the same for all learning aims that comprise the programme			
Framework code	This is returned for apprenticeship framework programmes only and should be the same for all learning aims that comprise the programme			
Apprenticeship pathway	This is returned for apprenticeship framework programmes only and should be the same for all learning aims that comprise the programme			
Apprenticeship standard code	This is returned for apprenticeship standard programmes only and should be the same for all learning aims that comprise the programme			
Learning start date	This should reflect reality: for example, record the date when the specific aim starts, for component aims this date may be different to the Learning start date recorded for the programme aim			
Learning planned	This should reflect how long the apprentice is expected to be in learning on			

end date

the aim. This field affects how funding is calculated and is used in validation rules to enforce the minimum duration requirements for apprenticeship programmes as specified in the funding rules.

The Learning planned end date for an apprenticeship standard must include both the training and end point assessment period.

6.1.3 Recording apprenticeship frameworks

- The Apprenticeships, Skills, Children and Learning (ASCL) Act introduced the Specification of Apprenticeship Standards for England (SASE). The SASE sets out the minimum requirements to be included in an apprenticeship framework. Further information is available on the SASE website.
- 533. All apprenticeship framework starts in 2017 to 2018 must comply with the latest framework specification.
- You must complete the Framework code and Apprenticeship pathway fields with the appropriate codes from the LARS database.

6.1.4 Recording apprenticeship standards

- 535. All apprenticeship standard aims must be recorded using Programme type code 25 (apprenticeship standard).
- 536. You must complete the Apprenticeship standard code field with the code for the standard from the LARS database.
- 537. The Learning planned end date for an apprenticeship standard programme aim must include both the training and end point assessment period.

Example

- An apprentice is undertaking an apprenticeship in the Software Developer standard. As part of this, the apprentice is completing some IT learning that is not a regulated qualification. This non-regulated learning is recorded as a component learning aim with the appropriate learning aim reference from Appendix H: Z0001946 – 'Non regulated provision, Level 4, ICT Practitioners'. This apprenticeship is recorded on the ILR with the following two aims:
 - 1. Programme aim: LearnAimRef = ZPROG001, Aim type = 1
 - 2. Component learning aim: LearnAimRef = Z0001946, Aim type = 3
 The standard is recorded in the Apprenticeship standard code field using code
 2.
- 538. For 2017 to 2018, you must also record the End point assessment organisation identifier on apprenticeship standard programme aims once the assessment organisation has been selected. This identifier recorded in the EPAOrgID field must be a valid ID from the register of apprentice assessment organisations.
- Once an End point assessment organisation has been identified on the ILR, there must be a financial record for the price of the end point assessment. See sections 6.3.2 and 6.4.3 for details about how to record the end point assessment price.

6.1.5 Recording Higher Education (HE) data

540. The two HE datasets on the ILR are collected for apprentices and learning aims where the learning aims are identified as prescribed HE in the LARS database

(using the field EnglPrscID). HE data is not returned for apprenticeship learning aims that are <u>not</u> prescribed HE. Refer to <u>section 4.12</u> for further details about the HE datasets.

6.1.6 Apprenticeship training agencies (ATAs)

- Organisations that operate as ATAs employ apprentices who are then made available to employers for a fee. The reporting of apprentices employed with an ATA is subject to monitoring and ministerial reporting. You must ensure that this data is accurately completed on your ILR return.
- 542. Apprentices who are employed with an ATA should be recorded in the ILR in the same way as other apprentices, paying particular attention to the following:
 - Record code LDM130 in the Learning Delivery FAM fields against <u>all</u> aims delivered as part of the apprenticeship where the apprentice is directly employed by an ATA who then hires them out to a host employer. This applies to the programme aim and all component aims.
 - The employer number of the ATA <u>must</u> be recorded in the Employer identifier field. This field must not contain the employer number of the host employer.
 - The Delivery location postcode recorded for each learning aim must record where the learning delivery took place. For example, if the competency aim for an apprenticeship framework is delivered at the host employer's workplace, then the postcode of the host employer should be recorded for this aim. If the knowledge learning aim for the apprenticeship framework is delivered by the training provider, then the postcode of the provider should be recorded for this aim.

Examples

1. An apprentice is employed with an ATA that is working with a range of training providers

- The Employer identifier in the Employment status record applicable on the first day of learning is the employer number for the ATA.
- The Delivery location postcode for the learning delivered within the workplace, such as a framework competency aim, is the host employer's postcode.
- The Delivery location for learning aims delivered at a training provider is the postcode of the relevant training provider.
- The code LDM130 is recorded against all aims delivered as part of the programme, including the programme aim and all component aims.

2. An apprentice is employed with an ATA that is also a training provider

- The Employer identifier in the Employment status record applicable on the first day of learning is the employer number of the ATA. This must be a different number to the employer number of the training provider.
- The Delivery location postcode must be recorded as in Example 1 above.
- Code LDM130 must be recorded against all aims delivered as part of this apprenticeship programme, including the programme aim and all component aims.
- 543. Group training associations (GTAs) that offer an ATA service to employers must follow ATA-specific rules, but must record code LDM129 in the Learning Delivery

FAM fields instead of LDM130.

6.1.7 Recording changes to learning aims

- 544. All changes to learning objectives and aims must be recorded in the apprentice's apprenticeship agreement.
- 545. If the apprentice changes any of their learning aims <u>during</u> the funding qualifying period, then the learning aim details can be amended on the original ILR record.
- 546. The funding qualifying period is defined in the <u>funding rules</u> and is based on the number of days in learning for each learning aim.
- 547. Any changes to learning aims after the funding qualifying period must be recorded as a withdrawal or transfer. You must not amend the details on the original learning aim(s).
- Where the apprentice is transferring to a new aim, then the start date of the new learning aim cannot be earlier than the actual end date of the learning aim that the apprentice has transferred from, or may be slightly later if there is a delay in the apprentice starting the new aim.
- 549. If the Apprenticeship contract type (ACT) is recorded on a closed aim, then the Date applies to field on the latest ACT record must match the Learning actual end date of that aim.

6.1.8 Recording higher and degree apprenticeships

- Where the HE qualifications being undertaken within the apprenticeship are not listed on the LARS database, for example for a foundation or degree awarded by a HEI, you will need to request that the learning aim is added into the LARS database.
- To request HE learning aims for use within an apprenticeship, please complete the form that is available on the <u>ILR sources of data</u> webpage.
- 552. If you are delivering prescribed HE learning aims as part of an apprenticeship programme (identified using the field EnglPrscID in the LARS database), then you must return the Learner HE and Learning Delivery HE datasets. This requirement does not apply to Higher Education Institutions (HEIs), see section 6.1.9 below for the apprenticeship data requirements for HEIs.
- 553. If required, you must complete the HE datasets as accurately as possible and the use of default values should be avoided. Returning value such as 'not known' or 'not in HEIFES population' may adversely affect HEFCE funding and should only be used where appropriate.

6.1.9 Requirements for Higher Education Institutions (HEIs)

- 554. HEIs must send an ILR return for higher and degree apprenticeships to the ESFA for the following apprentices:
 - All 16-18 apprentices started before 1 May 2017
 - All 19+ apprentices on apprenticeship standards started before 1 May 2017
 - For 19+ apprentices on apprenticeship frameworks started before 1 May 2017, the ILR return is optional.
 - All apprentices started on or after 1 May 2017
- 555. In addition to returning an ILR, all learners undertaking higher or degree

apprenticeships must also be included within the HESA returns for 2017 to 2018.

- 556. There are different options available to you to create an ILR return:
 - a. Use your existing MIS software you may need to procure additional functionality to do this
 - b. Use the ILR Learner Entry tool provided by the ESFA on the Hub
 - c. Work with a partner, e.g. an FE college
 - d. Use the facility provided by HESA to create an ILR return from your HESA student record. Additional fields have been added to the HESA student record to enable an ILR return to be produced by HESA for you. You are responsible for ensuring the data meets all the ESFA's requirements as detailed in the ILR specification and that the validation rules are met.
- Where a HEI is the lead provider for the apprenticeship programme, the ILR return must include <u>all</u> of the learning delivered as part of the programme, including the HE learning aims, other qualification, any non-regulated qualifications, etc.
- 558. HEIs do not need to complete the Learner HE and Learning Delivery HE datasets on the ILR for higher and degree apprenticeships: this data will be included on your HESA return.

6.2 Additional guidance for apprenticeship frameworks recorded on Funding model 35

- 559. All funded apprenticeship framework programmes started before 1 May 2017 are recorded on Funding model 35. Funded apprenticeship framework programmes originally started before 1 May 2017 should be recorded on Funding model 35, for example where an apprentice restarts a framework programme, in line with the 2017 to 2018 apprenticeship funding rules.
- 560. A Source of funding of SOF105 must be recorded in the Learning Delivery FAM fields on all funded aims for these apprenticeships.

6.2.1 Funding model 35 frameworks: Eligibility for enhanced apprenticeship funding

For frameworks funded through Funding model 35, the Learning Delivery FAM type 'Eligibility for enhanced apprenticeship funding' (EEF) may be used in the following circumstances:

FAM type & code	Description	To be used where
EEF2	Entitlement to 16-18 apprenticeship funding where the learner is 19 or	The apprentice is restarting a programme on or after their 19 th birthday but is entitled to 16-18 funding. The apprentice is aged 19-24 and as an EHC plan.
	over	The apprentice is aged 19-24 and as an ETIC plan. The apprentice has transferred to a new apprenticeship pathway within the same framework and programme type, was aged 16-18 at the start of the programme, and is aged 19+ when they transfer to the new pathway.
EEF3	Entitlement to 19-23	The apprentice is restarting a programme on or after

	apprenticeship funding where the learner is 24 or over	their 24 th birthday but is entitled to 19-23 funding.
EEF4	Entitlement to extended funding for apprentices aged 19 to 24	The apprentice was aged 19-24 at the start of the apprenticeship and is eligible for extended funding. See the Funding Rules for details about extended funding.

- 562. If an apprentice started their programme aged 18 and then is 19+ when they start one of their component aims within the programme, an EEF code is not required.
- 563. Where EEF code 2 is recorded, then FFI code 1 (fully funded) must also be recorded. Where EEF code 3 is recorded then FFI code 2 (co-funded) must be recorded.
- If an apprentice is recorded with the Learning Delivery FAM type EEF due to restarting their programme, then the Restart indicator (RES) must also be recorded in the Learning Delivery FAM fields.

6.2.2 Funding model 35 frameworks: recording achievements

- 565. When all elements of the apprenticeship have been completed and the Apprenticeship Declaration and Authorisation Form has been signed, the following should be recorded on the ILR:
 - All learning aims within the programme must be closed with Learning actual end dates set to the date for the last learning activity of the aim(s).
 - The programme aim should be closed with the Learning actual end date recorded as the last learning activity for the entire programme.
 - The Outcome on the programme aim should be recorded as code 1 'Achieved'.
- All open and closed learning aims that are part of the framework should be returned on the ILR until the framework is completed. To calculate the framework achievement funding, both the competency and knowledge aims must be recorded when the framework is achieved.
- 567. Where a learner achieves their framework programme but is continuing with level 2 functional skills (having progressed from level 1 during the apprenticeship), the programme aim should be closed with an Outcome of 'Achieved' along with the competency and knowledge aims as detailed above. The level 2 functional skills aims can remain open and should continue to be recorded until they are completed.
- The ESFA will pay Funding model 35 apprenticeship framework achievements in the year in which the apprentice completed the framework (based on the Learning actual end date of the programme aim). The funding calculation will look at the Outcome field to determine if the framework is achieved.
- 569. Where the framework is completed and achieved before 31 July 2018, this should be recorded in the 2017 to 2018 ILR data returns.

6.2.3 Funding model 35 frameworks: recording changes Withdrawal from the apprenticeship programme

570. The programme aim and component learning aims should be closed, see section

Transfers to a different apprenticeship with the same provider

- 571. If an apprentice changes to a different framework or to a standard after 1 May 2017, and the new apprenticeship is funded, then the new apprenticeship will be recorded on Funding model 36. You must:
 - Close the programme aim and all component learning aims (see the 'Closing aims' column in *Table 4*).
 - Create a new programme and learning aims as required in accordance with the guidance for recording apprenticeships on Funding model 36 (see section 6.4).

If an apprentice changes to a new pathway within the same programme type and framework

- 572. Close the programme aim and any learning aims that the apprentice is no longer continuing with using Completion status code 3 and Withdrawal reason code 40. You may not need to close all of the aims on the original apprenticeship pathway; if any aims are continuing as part of the new pathway you must not close them.
- 573. Create a new programme aim and new learning aims as required, for example where the apprentice is starting a different competency aim. On the programme aim, you must:
 - record the Restart indicator in the Learning Delivery Funding and monitoring (FAM) fields using code RES1, and
 - complete the Original learning start date field with the date that the apprentice originally started on their framework (before the pathway transfer).
- Any continuing component aims must be updated with the new pathway code in the Apprenticeship pathway code field. **Do not** amend the Learning start date or Learning planned end date for these aims; you must not close aims if they are continuing.
- 575. Update the pathway code on any competency and/or knowledge aims relevant to the new pathway that the apprentice has already completed. This ensures that the achievement element for these aims is calculated correctly when the framework is achieved.
- 576. You do not need to amend the pathway code on completed functional skills aims: these should continue to be recorded with the previous pathway code
- 577. Record the Learning Delivery FAM type 'Eligibility for enhanced apprenticeship funding' (EEF) if applicable:
 - Record EEF code 2 if the apprentice was aged 16-18 when they started their apprenticeship programme but is aged 19 or over when they transfer to the new pathway
 - Record EEF code 3 if the apprentice was aged 19-23 when they started their apprenticeship programme but is aged 24 or over when they transfer to the new pathway
 - Record EEF code 4 if the apprentice was aged 19-24 when they started

their apprenticeship programme and is eligible for extended funding, refer to the <u>Funding Rules</u> for details about extended funding.

578. G For apprentices where learning support is being claimed, the 'Date applies to' for the Learning Delivery FAM type 'Learning support funding' (LSF) on the original programme aim should be equal to the Learning actual end date. If learning support is being claimed on the new pathway, then record Learning Delivery FAM type LSF on the new programme aim with the 'Date applies from' equal to the Learning start date.

Transfers to the same apprenticeship with a different provider

- 579. If the apprentice transfers to a new provider but continues with the same apprenticeship framework programme, then the original provider must close the programme aim and all component learning aims (see Scenario 2 in *Table 5*).
- 580. The new provider must record a new programme aim and aim component aims that the apprentice is continuing with. The aims must be recorded with the following:

Field name	Description
Learning start date	Date on which the apprentice restarts the aim
Original learning start date (from August 2013)	Date on which the apprentice originally started the programme with the previous provider, if known
Learning planned end date	New planned end date for the aim
Funding model	35
Funding adjustment for prior learning	The proportion of the learning aim still to be delivered (component aims only)
Restart indicator (Learning Delivery FAM)	Use code RES1
Eligibility for enhanced apprenticeship funding (Learning Delivery FAM)	Applicable code, if required

Transfers to a different apprenticeship pathway within the same framework

- The following guidance details how to record a transfer from one apprenticeship pathway to another within the same apprenticeship framework and programme type. This transfer may to with the same provider or to a different provider.
- 582. This guidance does not apply where an apprentice transfers to a pathway within a different apprenticeship framework.
- 583. Close the programme aim and any learning aims that the apprentice is no longer continuing with using Completion status code and Withdrawal reason code 40.
- 584. Create a new programme aim and new learning aims as required, for example where the apprentice is starting a different competency aim. On the programme aim you must:
 - Record the Restart indicator in the Learning Delivery FAM fields using code RES1, and
 - Complete the Original learning start date field with the date that the apprentice originally started on their framework (before the pathway

transfer).

- Any continuing component aims must be updated with the new pathway code in the Apprenticeship pathway field. <u>Do not</u> amend the Learning start date or Learning planned end date for these aims; you must not close aims if they are continuing.
- 586. Update the pathway code on any competency/knowledge aims relevant to the new pathway that the apprentice has already completed. This ensures that the achievement element for these aims is calculated correctly when the framework is achieved.
- 587. You do not need to amend the pathway code on completed functional skills aims: these should continue to be recorded with the previous pathway code.
- Record the Learning Delivery FAM type 'Eligibility for enhanced apprenticeship funding' EEF if appliaceble; see <u>section 6.2.1</u>.
- Any existing aims that are continuing as part of the new pathway do not need to be closed. The Apprenticeship pathway field should be amended to the new pathway. The Learning start and planned end dates for these aims should not be amended.

Progression from one apprenticeship framework level to another

- 590. If an apprentice progresses from an Intermediate-level apprenticeship to an Advanced-level apprenticeship during 2017 to 2018, then two programme aims should be recorded:
 - One closed and completed programme aim on Funding model 35 for the Intermediate-level apprenticeship, and
 - One open and current programme aim on Funding model 36 for the Advanced-level apprenticeship.
- 591. The Learning start date of the new apprenticeship programme aim must not overlap with the Learning actual end date for the closed apprenticeship programme aim.
- 592. If the apprentice is continuing with level 2 functional skills that they started during the Intermediate-level apprenticeship, then the learning aim records for the functional skills do not need to be closed or amended. The Programme type, Framework code and Apprenticeship pathway fields will remain the same.

Apprentice takes an agreed break in learning

- 593. If the apprentice is taking an agreed break in learning and intends to return, for example for economic reasons, long term sickness, maternity leave or religious trips, then the programme and component aims must be closed as in *Table 2*.
- 594. When the apprentice returns, a new programme aim and new component learning aim(s) are recorded. The original learning aims on the ILR <u>must not</u> be reopened.
- 595. If the apprentice does not return from an agreed break in learning, then the learning aims must be updated to indicate that the apprentice has withdrawn (see *Table 1*).
- 596. If the apprentice has already completed the competency and/or knowledge aims of an apprenticeship programme prior to a break in learning, then these should continue to be returned as part of the apprentice's ILR records to ensure that the

- achievement element of funding from these can be calculated correctly.
- 597. An apprentice on Funding model 35 who takes a break in learning may return to their apprenticeship on Funding model 35, or can transfer to a different apprenticeship framework or standard on Funding model 36 if it in the apprentice's best interests (see the 2017 to 2018 apprenticeship funding rules).
- If the apprentice transfers to a new programme on Funding model 36, then refer to section 6.4 for the Funding model 36 data requirements. The Funding model 35 apprenticeship aims will need to be updated to reflect that the apprentice has now withdrawn and transferred to a new programme. To do this, update the Completion status to code 3 and record Withdrawal reason code 40.

6.3 Additional guidance for apprenticeship standards recorded on Funding model 81

- 599. All funded apprenticeship standard programmes started before 1 May 2017 are recorded on Funding model 81. Funded apprenticeship standard programmes originally started before 1 May 2017 should also be recorded on Funding model 81, for example where an apprentice restarts a standard programme, in line with the 2017 to 2018 apprenticeship funding rules.
- A Source of funding of SOF105 must be recorded in the Learning Delivery FAM fields on all funded learning aims for these apprenticeships.
- Data about each apprenticeship standard must be reported in the ILR by a single lead provider as set out in the <u>Funding Rules</u>.

6.3.1 Funding model 81 standards: Eligibility for enhanced apprenticeship funding

For standards funded through Funding model 81, the Learning Delivery FAM type 'Eligibility for enhanced apprenticeship funding' (EEF) may be used in the following circumstances:

FAM type & code	Description	To be used where
EEF2	Entitlement to 16-18 apprenticeship funding where the learner is 19 or over	The apprentice is restarting a programme on or after their 19 th birthday but is entitled to 16-18 funding. The apprentice is aged 19-24 and as an EHC plan.
EEF4	Entitlement to extended funding for apprentices aged 19 to 24	The apprentice was aged 19-24 at the start of the apprenticeship and is eligible for the additional 16-18 employer incentive. See the <u>Funding Rules</u> for details about the additional 16-18 employer incentive.

- 603. If an apprentice started their programme aged 18 and then is 19+ when they start one of their component aims within the programme, an EEF code is not required.
- 604. If an apprentice is recorded with the Learning Delivery FAM type EEF due to restarting their programme, then the Restart indicator (RES) must also be recorded in the Learning Delivery FAM fields.

6.3.2 Funding model 81 standards: recording financial data

- 605. You must record financial details about the programme in the Apprenticeship Financial Records entity. This information is used to calculate government funding for the apprentice.
- 606. Each apprenticeship standard programme will have a number of separate financial records associated with the programme aim.
- 607. The Apprenticeship financial record dataset contains the following fields:

Field Name	Definition	
Apprenticeship financial type	 Indicates the type of financial information being recorded: TNP identifies negotiated price details PMR identifies cash payment records 	
Apprenticeship financial code	Identifies different types of TNP or PMR records	
Apprenticeship financial record date	 The date associated with the financial record: The date on a TNP record is the date that the price applies from The date on a PMR record is the date on which the payment is received from the employer. For a reimbursement payment, the PMR date is the date on which the payment is sent to the employer. 	
Apprenticeship financial amount	The amount of money recorded on the financial record. This is the actual amount in pounds, to the nearest whole pound. This value does not include VAT.	

608. There are two Financial types that can be recorded:

- Total negotiated price (TNP): this is the total price agreed for delivery of all
 the training and assessment for the apprenticeship programme. This value
 is the cost to you as the provider for the delivery of the apprenticeship
 programme and must include both the employer co-payment contribution
 and the government co-payment funding.
- Payment record (PMR): the individual payment records of the cash contributions from the employer to the training provider or assessment provider. Cash payments reimbursed to the employer are also recorded as payment records.
- 609. The table below lists the codes available for each financial type:

Apprenticeship financial type	Apprenticeship financial code	Description and use	
TNP	1	Total negotiated training cost	
TNP	2	Total negotiated assessment cost	
PMR	1	Payment record of cash contribution made by employer to provider for training costs	
PMR	2	Payment record of cash contribution made by employer to provider for assessment costs	

Employer payment for training or assessment reimbursed by provider. This <u>must not</u> be used to record transfer of incentive payments to the employer.

- At the start of the apprenticeship, you should record two TNP records: one for the total negotiated price for the training (TNP1) and one for the total negotiated price of the assessment (TNP2) as agreed between the employer and provider. Set the Trailblazer financial record date on these records to the start date of the apprenticeship programme.
- 611. You <u>must</u> record an agreed training price (TNP1) at the start of the programme.
- 612. If the assessment price (TNP2) has not been agreed at the start of the programme, then this can be recorded at a later point: an estimated cost should not be recorded. This price must be agreed and recorded on the ILR before any assessment payments (PMR2) are recorded.
- 613. The Apprenticeship financial amount recorded against TNP1 and TNP2 must equal the total cost to the provider for delivery of the entire apprenticeship programme, this includes:
 - The employer co-payment contribution, and
 - The government co-payment funding.
- The values recorded in the TNP records must be the total cost for the delivery of the whole apprenticeship programme and not just the value for the current year.
- 615. If at any point during the apprenticeship programme a new price for training, assessment, or both is negotiated, then this must be recorded in a new price record (AFinType = TNP). You must record the date that the new price applies from in the AFinDate field.
- 616. You must agree a payment schedule with the employer for the required cash contributions.
- 617. When you have received a cash payment, you must record this on the ILR using a separate payment (PMR) record for each payment that the employer makes to you. This must include the date you received payment from the employer and the amount of the payment (in pounds, to the nearest whole pound).
- The payment records are used to calculate and trigger government funding. Each time a payment is recorded on the ILR, a CGC payment is triggered until either 2/3 of the agreed total price has been paid or the core government contribution cap has been reached.
- The amount entered on the payment records must not include the VAT element where this exists.
- 620. The payment records must only be used to record payments actually received from the employer. They should not be used to record what the employer is expected to pay, nor should it record the ESFA's contribution.
- 621. Cash contribution payments made by the employer must continue to be recorded on the ILR for the duration of the apprenticeship.

622. You must ensure that the Apprenticeship Financial Record dataset is accurate because this is used in the calculation and payment of government co-payment funding. In particular, please ensure that the financial amounts and dates recorded are correct as these will impact on funding.

Worked Example of a Funding model 81 Financial Record:

- An apprentice starts a Software Developer apprenticeship on 1 September 2016 with a planned end date of 30 September 2018. This apprenticeship standard has a funding cap of band 6.
- A price for training of £12,000 is agreed prior to the start of the programme, this value is the total cost to the provider and indicates an employer copayment contribution of £4,000 and government co-payment funding of £8,000.
- A price for assessment of £6,000 is also agreed prior to the start of the programme, this indicates an employer co-payment contribution of £2,000 and government co-payment contribution of £4,000.
- The lead provider records two financial records in the ILR; one with Financial type TNP code 1 and one with Financial type TNP code 2. Both of these records have a Financial record date of the start date of the apprenticeship programme (1st September 2016). See rows 1 & 2 in the table below.
- The employer makes cash contribution payments to the lead provider according to an agreed schedule. The lead provider receives a payment of £2,000 from the employer on 2 September 2016, as agreed, and records this in the Financial Record entity using Financial type PMR code 1 (see row 3 in the table below).
- A core government contribution (CGC) of £4,000 Is triggered for the learning provider.
- On 2 February 2017, the lead provider receives another payment from the employer and records this in the ILR. A second CGC is triggered.
- On 2 July 2017, the lead provider receives a payment from the employer towards the end point assessment of £2,000, as per the payment schedule. This is recorded in the ILR (see row 5 n the table below) and a CGC is triggered.
- The table below illustrates the Financial records for this example and the associated ESFA funding (CGC):

AFinType	AFinCode	AFinDate	AFinAmount	ESFA funding triggered	ESFA funding to date
TNP	1	01/09/2016	12,000		_
TNP	2	01/09/2016	6,000		
PMR	1	02/09/2016	2,000	£4,000	£4,000
PMR	1	02/02/2017	2,000	£4,000	£8,000
PMR	2	02/07/2017	2,000	£4,000	£12,000

623. The Apprenticeship Financial Record dataset must contain all payment records for the full duration of the programme. Where a programme is continuing across academic years, all Financial Record data from the previous year must be

migrated into the current ILR and continue to be returned until the programme ends.

6.3.3 Funding model 81 standards: recording eligibility for employer incentives

- The following guidance described what you need to record on the ILR in order to trigger the apprenticeship standard incentive payments. Further details about these incentives can be found in the Funding Rules.
- 625. The **16-18 apprentice incentive**, which is earned for 16 to 18 year old apprentices, is triggered based on the apprentice's age at the start of their apprenticeship standard programme. You do not need to record additional data on the ILR to trigger this incentive, the apprentice's age at the start of the programme is automatically calculated. This incentive is paid in two parts: 50% after 90 days on the programme and 50% after 12 months on the programme.
- The **small employer incentive**, which is earned for employers with fewer than 50 employees, is triggered based on the apprentice's employment status data. See section 6.1.1 for details about how to identify an employer as a small employer on the ILR. This incentive is paid in full after 90 days on the programme.
- The **completion incentive**, which is earned when an apprentice successfully completes their end point assessment and achieves the apprenticeship standard, is triggered based on data in the following Learning Delivery fields: Completion status, Outcome and Achievement date. This incentive is paid in full once the programme has been recorded on the ILR as completed (Completion status code 2) and achieved (Outcome code 1), the Achievement date is used as the trigger date for the incentive.
- 628. If you receive any incentive payments, these <u>must not</u> be recorded in the Apprenticeship Financial Record.

6.3.4 Funding model 81 standards: recording achievements

- When the apprenticeship standard has been achieved, the following should be recorded on the ILR:
 - All learning aims within the programme must be closed with Learning actual end dates set to the date for the last learning activity of the aim(s).
 - The programme aim should be closed with the Learning actual end date recorded as the last learning activity for the entire programme (including the end point assessment).
 - The Outcome on the programme aim should be recorded as code 1 'Achieved' and the Achievement date recorded on the programme aim as the date on which the apprentice met the criteria for achievement funding as set out in the funding rules.
- 630. All open and closed learning aims that are part of the standard should be returned on the ILR until the programme is completed.
- 631. Where the standard is completed and achieved before 31 July 2018, this should be recorded in the 2017 to 2018 ILR data returns.

6.3.5 Funding model 81 standards: recording changes

632. Refer to the Funding Rules for the rules regarding changes in circumstances, such

- as agreed breaks in learning, withdrawals, transfers from one provider to another, or changes in employment.
- 633. Following a change in circumstances, you may need to reimburse the employer for learning that has already been paid for but that has not yet been delivered. In this circumstance you should record a payment record using code PMR3, the amount of this record should reflect the payment returned to the employer. This will enable the ESFA to recover any overpayment of the core government contribution (CGC) that has been made.

Apprentice changes employer during the apprenticeship

- A new employment status record is added for the apprentice with the Employer identifier of the new employer.
- 635. No changes are made to the programme aim and component learning aim records for the apprentice.
- 636. New TNP records with code 1 and/or 2 should be recorded when the <u>total</u> training and/or assessment price for delivery of the whole apprenticeship programme has changed following re-negotiation with the new employer. The TNP records must continue to record the total training and assessment costs for the entire standard and <u>must not</u> be changed to reflect the proportion of the cost that remains to be paid by the new employer.

Changes in negotiated price during the programme

637. If a new price for training and/or assessment is negotiated at any point during the apprenticeship programme, then this must be recorded in a new price record (AFinType = TNP). You must record the date that the new price applies from in the AFinDate field.

Example:

An apprentice started an apprenticeship standard programme on 1 April 2017.
 A training price of £10,000 was agreed prior to the start of the programme. An end point assessment price of £2,000 is later agreed on 1 August 2017. This is recorded as:

AFinType	AFinCode	AFinDate	AFinAmount
TNP	1	01/04/2017	13000
TNP	2	01/08/2017	2000

 The assessment price is later re-negotiated (for example to include additional costs or further assessment). A new end point assessment price of £3,000 is agreed to apply from 1 May 2018. The financial details for the programme are updated to reflect this:

AFinType	AFinCode	AFinDate	AFinAmount
TNP	1	01/08/2017	13000
TNP	2	01/02/2018	2000
TNP	2	01/05/2018	3000

638. Where a price needs to change due to a data entry error, this must be amended on the original record before the R14 hard close deadline.

Withdrawal from the apprenticeship programme

- The programme aim and component learning aims should be closed, see <u>section</u> 5.3.3.
- 640. Any payment adjustments needed should be recorded using PMR records.

Example

• An apprentice starts on an apprenticeship standard on 15 September 2016 then withdraws on 20 May 2017:

Programme	Learning start date	Learning planned end date	Learning actual end date	Completion status	Outcome	Withdrawal reason
aim	15 Sep 2016	30 Nov 2018	20 May 2017	3	3	Relevant code

The Financial records for this apprentice are below:

When the apprentice withdraws, the employer has already paid all of their employer contributions for the training (£5,000) and the provider has received the full government contribution of £10,000 for the training.

However, only £12,000 of the total training has been delivered when the apprentice withdraws. The provider needs to reimburse the employer for an overpayment of £1,000 (recorded here as a PMR3 record), this will then enable the government contribution to be reclaimed.

AFinType	AFinCode	AFinDate	AFinAmount	ESFA funding triggered	ESFA funding to date
TNP	1	15/09/2016	15,000		
TNP	2	15/09/2016	3,000		
PMR	1	01/12/2016	3,000	£6,000	£6,000
PMR	1	01/04/2017	2,000	£4,000	£10,000
PMR	3	01/06/2017	1,000	-£2,000	£8,000

Transfers to a different apprenticeship with the same provider

- 641. If an apprentice changes to a different framework or standard after 1 May 2017, and the new apprenticeship is funded, then the new apprenticeship will be recorded on Funding model 36. You must:
 - Close the programme aim and all component learning aims (see the 'Closing aims' column in Table 4).
 - Make any payment adjustments required (e.g. reimbursements) and update the Financial details to include the relevant PMR records.
 - Create a new programme and learning aims as required in accordance with the guidance for recording apprenticeships on Funding model 36 (see section 6.4).

Transfers to the same apprenticeship with a different provider

- 642. If the apprentice transfers to a new provider but continues with the same apprenticeship standard programme, then the original provider must close the programme aim and all component learning aims (see Scenario 2 in *Table 5*). The original provider must also make any payment adjustments required and update the Financial details to include the relevant records (e.g. PMR3 reimbursements to the employer).
- 643. The new provider must record a new programme aim and aim component aims that the apprentice is continuing with. The aims must be recorded with the following:

Field name	Description
Learning start date	Date on which the apprentice restarts the aim
Original learning start date (from August 2013)	Date on which the apprentice originally started the programme with the previous provider, if known
Learning planned end date	New planned end date for the aim
Funding model	81
Funding adjustment for prior learning	The proportion of the learning aim still to be delivered (component aims only)
Restart indicator (Learning Delivery FAM)	Use code RES1
Eligibility for enhanced apprenticeship funding (Learning Delivery FAM)	Applicable code, if required

The price recorded by the new provider must take into account the prior learning delivered by the previous provider for this apprenticeship programme.

Transfers to a different apprenticeship with a different provider

- 645. The original provider closes the ILR records for the apprentice and records any payment adjustments needed using PMR records.
- 646. The new provider creates new ILR records for the apprentice in accordance with the guidance for recording apprentices on Funding model 36 (see section 6.4).
- The negotiated price for the apprenticeship at the new provider must take into account any relevant prior learning.

Apprentice takes an agreed break in learning

- 648. If the apprentice is taking an agreed break in learning and intends to return, for example for economic reasons, long term sickness, maternity leave or religious trips, then the programme and component aims must be closed as in *Table 2*.
- When the apprentice returns, a new programme aim and new component learning aim(s) are recorded. The original learning aims on the ILR <u>must not</u> be reopened.
- 650. Record the price details as required using AFinType = TNP and the applicable codes. The price recorded on the new programme aim should be the same as the price prior to the break in learning unless you and the employer have negotiated a new price for the programme.
- 651. Any new employer payments that are received following the break in learning must

be recorded against the new programme aim.

652. You must continue to return all aims and financial records for the apprenticeship,

Example

 An apprentice starts on an apprenticeship standard on 15 September 2016 then takes an agreed break in learning from 20 May 2017. On 8 August 2017 they return to their programme:

Programme	Learning start date	Learning planned end date	Learning actual end date	Completion status	Outcome	Withdrawal reason
allii i	15 Sep 2016	30 Nov 2018	20 May 2017	6	3	Data not returned
	Financial type	Financial code	Date	Amount	ESFA funding triggered	ESFA funding to date
Financial	TNP	1	15 Sep 2016	15,000		
records	TNP	2	15 Sep 2016	3,000		
	PMR	1	1 Dec 2016	3,000	£6,000	£6,000
Programme	Learning start date	Learning planned end date	Learning actual end date	Completion status	Restart indicator	Original learning start date
aiiii Z	8 Aug 2017	15 Feb 2019		1	RES1	15 Sep 2016
	Financial type	Financial code	Date	Amount	ESFA funding triggered	ESFA funding to date
	TNP	1	8 Aug 2017	15,000		£6,000
Financial records	TNP	2	8 Aug 2017	3,000		£6,000
	PMR	1	1 Dec 2017	2,000	£4,000	£10,000
	PMR	2	1 Dec 2018	1,000	£2,000	£12,000

including the records prior to the break in learning, until the apprenticeship is completed or the apprentice withdraws from the programme. The sum of all PMR records across <u>both</u> programme aims are used to calculate CGC payments.

653. If an apprentice does not return from an agreed break in learning, then the learning aims must be updated to indicate that the apprentice has withdrawn (see

Table 1).

- An apprentice on Funding model 81 who takes a break in learning may return to their apprenticeship on Funding model 81, or can transfer to a different apprenticeship framework or standard on Funding model 36 if it in the apprentice's best interests (see the 2017 to 2018 apprenticeship funding rules).
- 655. If the apprentice transfers to a new programme on Funding model 36, then refer to section 6.4 for the Funding model 36 data requirements. The Funding model 81 apprenticeship aims will need to be updated to reflect that the apprentice has now withdrawn and transferred to a new programme. To do this, update the Completion status to code 3 and record Withdrawal reason code 40.

6.4 Additional guidance for apprenticeship frameworks and standards recorded on Funding model 36

- 656. All funded apprenticeship programmes (including both frameworks and standards) started on or after 1 May 2017 are recorded on Funding model 36.
- 657. A Source of funding of SOF105 must be recorded in the Learning Delivery FAM fields on all funded aims for these apprenticeships.
- 658. For apprenticeship programmes started on or after 1 May 2017, the collection requirements for some ILR fields are affected by the contract you have for delivery of the apprenticeship. The contract will be either:
 - A contract for services with the employer. This will occur where the
 employer who has employed the apprentice has a pay bill over £3million
 and is consequently required to contribute to the apprenticeship levy. In this
 guidance, we refer to these as 'levy paying' employers.
 - A contract for services with the Education and Skills Funding Agency. This
 will occur where the employer who has employed the apprentice does not
 have a pay bill over £3million and so is not required to contribute to the
 apprenticeship levy. In this guidance, we refer to these as 'non-levy paying'
 employers.
- The Funding adjustment for prior learning field may be used, if applicable, for English and maths learning aims. The funding adjustment is applied to monthly funding instalments, including balancing payments were applicable. Refer to section 4.9.7 for further guidance about completing this field.
- The following guidance should be read alongside the <u>apprenticeship funding and</u> <u>performance management rules 2017 to 2018</u> and the <u>apprenticeship technical funding guide for starts from May 2017</u>.

6.4.1 Funding model 36: Unique learner number and National Insurance number

- 661. For apprenticeships funded through a contract for services with the employer (identified by recording Learning Delivery FAM code ACT1), you must have a ULN for the apprentice at the point you record them on the ILR. You cannot record a temporary ULN of 9999999999 for these apprentices.
- 662. You must also complete the NI number for these apprentices (where Learning Delivery FAM = ACT1).
- 663. The completion of these fields is enforced by validation rules.

6.4.2 Funding model 36: Learning Delivery FAM Eligibility for enhanced apprenticeship funding

For apprenticeships funded through Funding model 36, the Learning Delivery FAM type 'Eligibility for enhanced apprenticeship funding' (EEF) should be used to indicate eligibility for additional payments:

FAM type & code	Description	To be used where
EEF2	Entitlement to 16-18 apprenticeship funding where the learner is 19	The apprentice is restarting a programme on or after their 19 th birthday and was aged 16-18 when they originally started.
	or over	The apprentice is aged 19-24 and as an EHC plan.
		The apprentice has transferred to a new apprenticeship pathway within the same framework, was aged 16-18 at the start of the programme, and is aged 19+ when they transfer to the new pathway. This only applies when the original programme was funded through Funding model 36.
EEF4	Entitlement to extended funding for apprentices aged 19 to 24	The apprentice is 19-24 at the start of their programme and has been in the care of the local authority as defined in the <u>Funding Rules</u> .

- 665. If an apprentice started their programme aged 18 and then is 19+ when they start one of their component aims within the programme, an EEF code is not required.
- 666. If an apprentice is recorded with the FAM type EEF due to restarting their programme, then the Restart indicator (RES) must also be recorded in the Learning Delivery FAM fields.

Apprenticeship contract type

- The apprenticeship contract type identifies the contract type under which an apprentice is being funded and the party with which you have a Contract for Services to deliver the apprenticeship programme. The contract will be with either a levy paying employer or the ESFA.
- 668. The Apprenticeship contract type (ACT) FAM type must be recorded on all apprenticeship programme aims, and English and maths component aims.
- 669. You must also complete the Date applies from field; the Date applies from for the first ACT record must be the same as the Learning start date. The Date applies to field should only be completed when either:
 - you need to add a new ACT record with a later Date applies from, or
 - the aim has been closed and the Learning actual end date returned.
- 670. If there is a change in the Apprenticeship contract type during the programme, then a new ACT record must be added in the Learning Delivery FAM fields:
 - Return the 'Date applies to' field on the previous ACT record with the date that day before the change in contract type came into effect.
 - Create a new ACT record on the programme aim and English and maths component aims with a 'Date applies from' of the day after the 'Date applies

to' on the previous ACT record.

- Do not amend the learning aim record.
- The ACT records for the programme aim and English and maths aims for the same apprenticeship programme must all have the same FAM code (either ACT1 or ACT2). At any point in time, an apprentice cannot be recorded on both ACT1 and ACT2: the codes recorded on their aims must be the same.
- 672. If there are multiple ACT records on a learning aim, then they must have consecutive Date applies to and Date applies from dates.

Example

- An apprentice starts their apprenticeship on 1 September 2017 with a planned duration of 13 months, and is employed by a levy paying employer. A Learning Delivery FAM record will be recorded with code ACT1, the Date applies from will be 1 September 2017.
- On 4 December 2017, the apprentice changes employer to a non-levy paying employer, a Date applies to of 3 December 2017 is recorded on the existing ACT record. A new ACT record with code ACT2 is added, the Date applies from is recorded as 4 December 2017.
- The apprentice is also taking an English aim as part of their apprenticeship, this aim starts on 10 January 2018 and is planned to finish at the end of the programme. A Learning Delivery FAM record will be recorded on this aim with code ACT2, the Date applies from will be recorded as 10 January 2018.

6.4.3 Funding model 36: recording financial data

- 673. You must return financial details about the programme in the Apprenticeship Financial Record dataset. This information is used to calculate funding for the apprentice.
- 674. Each apprenticeship programme will have a number of separate financial records associated with the programme aim.
- 675. You must ensure that data in the Apprenticeship Financial Record dataset is accurate and complete. In particular, please ensure that the financial amounts and dates recorded are correct as these will impact on funding.
- 676. The Apprenticeship Financial Record dataset contains the following fields:

• •	
Field Name	Definition
Apprenticeship financial type	Indicates the type of financial information being recorded: TNP identifies negotiated price details PMR identifies payment records
Apprenticeship financial code	Identifies different types of TNP or PMR records
Apprenticeship financial record date	 The date associated with the financial record: The date on a TNP record is the date that the price applies from The date on a PMR record is the date on which the payment is received from the employer. For a reimbursement payment, the PMR date is the date on which the payment is sent to the

employer.

Apprenticeship financial amount

The amount of money recorded on the financial record. This is the actual amount in pounds, to the nearest whole pound. This value does not include VAT.

- 677. There are two financial types that can be recorded:
 - Total negotiated price (TNP): this is the total price agreed between the employer and provider as the cost to the provider for the delivery of the apprenticeship programme.
 - Payment record (PMR): this is used to record co-investment contributions
 from the employer to the training provider or (for standards only) for the end
 point assessment organisation. Co-investment contributions reimbursed to
 the employer are also recorded as payment records. See paragraph 690 for
 details about when employer co-investment cash contributions should be
 made.
- 678. The table below lists the codes available for each financial type:

Financial type	Financial code	Description and use
TNP	1	Total negotiated training cost
TNP	2	Total negotiated end point assessment cost – apprenticeship standards only
TNP	3	Residual training cost – recorded if applicable, see section 6.4.5 below for further details
TNP	4	Residual assessment cost – recorded if applicable for apprenticeship standards only, see section 6.4.5 below for further details.
PMR	1	Record of cash contribution payment made by the employer to the provider for training costs
PMR	2	Record of cash contribution payment made by the employer to the provider for assessment costs – apprenticeship standards only
PMR	3	Record of cash reimbursement for training or assessment paid by the provider to the employer.
		This must not be used to record transfer of additional payments from the provider to the employer.

- 679. At the start of the apprenticeship programme, you must record the price agreed between you and the employer. For apprenticeship standards, this should be recorded using two TNP records: one for the negotiated price for training (TNP1 or 3) and one for the negotiated price for the end point assessment (TNP2 or TNP4) as agreed between you and the employer. For apprenticeship frameworks, you only need to record the negotiated price for training (TNP1 or 3).
- 680. The assessment price (TNP2 or 4) must not be recorded until the end point assessment organisation has been identified. If the assessment price and end point assessment organisation have not been agreed at the start of the

- programme, then this can be recorded on the ILR at a later point; an estimated assessment cost should not be recorded.
- The assessment price and organisation must be recorded on the ILR before any assessment co-investment payments (PMR2) can be recorded.
- 682. After a residual price (TNP3 or 4) has been recorded for a programme, any subsequent price records for that programme must also be residual prices. You must not record a new total price (TNP1 or 2) after recording a residual price for the same programme.
- 683. The financial record date for the initial record(s) must be the start date of the apprenticeship programme aim.
- 684. The total of the financial amount(s) recorded on the apprenticeship programme aim for the negotiated price (TNP) records must equal the total cost to deliver the apprenticeship programme.
- 685. Financial amounts recorded on the ILR <u>do not</u> include the following:
 - Value added tax (VAT)
 - Additional payments which may be payable to you or to the employer
 - Costs of learning support, or
 - Costs of delivering English and/or maths up to level 2.
- 686. There are some scenarios, following a change in circumstances, in which you must record the total price for the <u>remaining</u> amount of training and/or assessment to be delivered. Refer to <u>section 6.4.5</u> for details about how to record ILR data following a change in the negotiated price or a change in circumstance.
- 687. If the employer is making co-funding contributions, you must record these on the ILR when you receive them using a payment (PMR) record. You must record a separate payment record for each payment that the employer makes to you. The record must include the date you received the payment from the employer and the amount of the payment.
- 688. Payment records must only be used to record co-investment payments actually received from the employer.
- 689. All Financial amounts recorded on the ILR must be recorded in pounds, to the nearest whole pound, and must not include the VAT element where this exists.
- 690. Employers are required to make co-investment cash contributions in the following circumstances:
 - The employer is a non-levy paying employer and the apprentice is funded through co-investment
 - The employer is a levy paying employer who has spent all of their digital account funds and so the apprenticeship is being fully or partially funded through co-investment
 - The negotiated price for the apprenticeship exceeds the funding band, the employer is responsible for the price that is over the funding band.

Example

- An apprentice starts a Software Developer apprenticeship standard programme on 1 August 2017 with a planned end date of 1 November 2018.
- A price for training of £13,000 is agreed prior to the start of the programme, this value is the total cost to the provider for the entire 15 months of the programme.
- A price for the end point assessment of £3,250 is also agreed prior to the start of the programme.
- The lead provider records two financial records on the ILR: one with code TNP1 and one with code TNP2. Both of these records have a Financial record date of the start date of the apprenticeship programme (1 August 2017). See the table below.

AFinType	AFinCode	AFinDate	AFinAmount
TNP	1	01/08/2017	13000
TNP	2	01/08/2017	3250

- Refer to the <u>Apprenticeship technical funding guidance for starts from May</u> 2017 for details about how funding is calculated for the programme.
- 691. For more information about apprenticeship funding and employer payments, refer to the <u>apprenticeship funding rules</u>.

Additional payments

- 692. Additional payments, as defined in the funding rules, are automatically calculated from your ILR records: you do not need to record any extra information to generate these payments.
- 693. If you receive any additional payments, these <u>must not</u> be recorded in the Apprenticeship Financial Record.

6.4.4 Funding model 36: recording learning outcomes

- 694. You must regularly complete and update the ILR to reflect progress in the apprentice's programme.
- 695. In the scenario where an apprentices undertakes an aim as part of the apprenticeship programme, finishes their learning for the aim, then takes the assessment (if required for the aim) and fails, then this aim should be closed and recorded as not achieved. Where this apprentice is identified as needing further support or additional learning in order to pass the assessment, a new learning aim should be recorded as a restart. However, if no further learning is required and the apprentice is only resitting the assessment, then a new aim must not be recorded.
- 696. If an apprentice withdraws from their apprenticeship, you must update the ILR as detailed in section 6.4.5.

Recording apprenticeship framework completions

- 697. For apprenticeship frameworks, you must record the following when the apprenticeship has been completed:
 - All the component learning aims within the programme must be closed with

- the Learning actual end date set to the date of the last learning activity for the aim(s).
- The programme aim should be closed with the Learning actual end date recorded as the date of the last learning activity for the entire programme.
- The Date applies to must be recorded on the latest Apprenticeship contract type FAM record as the same date as the Learning actual end date for the programme aim.
- 698. When the apprenticeship framework is achieved, the aims must be updated as above and the Outcome on the programme aim recorded as code 1 'Achieved'.
- 699. All open and closed learning aims that are part of the apprenticeship framework programme must be returned on the ILR until the framework is completed.

Recording apprenticeship standard completions

- 700. For apprenticeship standards, when all of the training and end point assessment elements have been completed, the following should be recorded:
 - All the component learning aims within the programme must be closed with the Learning actual end date set to the date of the last learning activity for the aim(s).
 - The programme aim must be closed with the Learning actual end date recorded as the date the end point assessment for the programme was finished.
 - The Date applies to must be recorded on the latest Apprenticeship contract type FAM record as the same date as the Learning actual end date for the programme aim.
- 701. When the apprenticeship standard is achieved, the aims must be updated as above and the Outcome on the programme aim recorded as code 1 'Achieved'.
- 702. All open and closed learning aims that are part of the apprenticeship standard programme must be returned on the ILR until the standard is completed.
- 703. In order to be recorded as 'Completed' (Completion status code 2), both the training and end point assessment activities for the programme must be completed. If either of these have <u>not</u> been completed, then the programme aim cannot be recorded with Completion status code 2.

6.4.5 Funding model 36: recording changes Apprentice changes employer during the apprenticeship

- 704. If there is a change to the apprentice's employer during their programme, then you must record a new Learner Employment Status record to reflect this.
- 705. A new Apprenticeship contract type FAM record must be added if the new employer has a different apprenticeship contract type to the previous employer, for example if the apprentice has changes from a levy paying employer to a non-levy paying employer then a new FAM record with ACT2 must be recorded. There should be no changes made to the learning aims.
- 706. You must record a new price record on the programme aim; this price must reflect the cost of the <u>remaining</u> amount of the programme to be delivered with the new employer. This residual cost must be recording using AFinCode = 3 for training

- and AFinCode = 4 for assessment, as applicable.
- 707. If an apprentice is made redundant, you must record this in a new Learner Employment Status record with Employment status code 11 or 12, as applicable. While the apprentice is eligible to continue their programme (see the apprenticeship funding rules), an Apprenticeship contract type FAM of ACT2 must be recorded: if the FAM code is not already ACT2 then a new record must be added.
- 708. If an apprentice becomes unemployed and is not eligible to continue their programme, they must be withdrawn from the apprenticeship: see <u>section 6.4.5.</u>

Example: An apprentic employer to a non-levy			iges employe	er from a levy paying			
Learner Employment St	Learner Employment Status						
Employment status	Date applie	es		Employer ID			
10	31 Jul 201	7		123456789			
10	1 Feb 2018	3		987654321			
Learning Delivery record	d						
	Learning start date	Learning planned end date	Learning actual end date	Completion status			
Programme aim	1 Aug 2017	20 Aug 2018		1			
Learning Delivery FAM	record						
FAM Type	FAM Code	Date	e from	Date to			
SOF	105	Not	returned	Not returned			
ACT	1	1 Au	ıg 2017	31 Jan 2018			
ACT	2	1 Fe	b 2018	Not returned			
Apprenticeship Financia	al Record						
AFinType	AFinCode	AFinDate	AFinAmount	Notes			
TNP	1	1 Aug 2017	12000	Agreed training price			
TNP	2	1 Aug 2017	3000	Agreed assessment price			
TNP	3	1 Feb 2018	6000	Agreed residual training price			

Changes in negotiated price during the programme

- 709. If a new price for training and/or assessment is negotiated at any point during the apprenticeship programme, then this must be recorded in a new price record (AFinType = TNP). You must record the date that the new price applies from in the AFinDate field.
- 710. If the previous price record for the programme was a total price (code 1 or 2), then the new price should also be a total price (code 1 or 2), unless the employer has changed. If the previous price was a residual price (code 3 or 4), then the new

price must also be a residual price (code 3 of 4).

Example:

An apprentice starts an apprenticeship standard programme on 1 August 2017.
 A training price of £10,000 is agreed prior to the start of the programme. An end point assessment price of £2,000 is later agreed on 1 February 2018. This is recorded as:

AFinType	AFinCode	AFinDate	AFinAmount
TNP	1	01/08/2017	13000
TNP	2	01/02/2018	2000

• The assessment price is later re-negotiated (for example to include additional costs or further assessment). A new end point assessment price of £3,000 is agreed to apply from 1 July 2018. The financial details for the programme are updated to reflect this:

AFinType	AFinCode	AFinDate	AFinAmount
TNP	1	01/08/2017	13000
TNP	2	01/02/2018	2000
TNP	2	01/07/2018	3000

- 711. See the section about changes in employer above for details about when you might record a residual price.
- 712. Where a price needs to change due to a data entry error, this must be amended on the original record before the R14 hard close deadline.
- 713. The latest price records, based on the financial record date, are used in the funding calculation, see the <u>apprenticeship technical funding guide</u> for further details.

Withdrawal from the apprenticeship programme

- 714. The programme aim and component learning aims should be closed, see <u>section</u> 5.3.3.
- 715. The Date applies to for the latest Apprenticeship contract type FAM records (on the programme aim and any English or maths aims) must be set to the Learning actual end date of the aim.
- 716. Where applicable, employer co-investment should be reconciled to the date of withdrawal. Any employer payments for training and/or assessment that has not been delivered by the withdrawal date should be repaid to the employer. You must record repayments made to the employer with AFinType = PMR and AFinCode = 3.
- 717. If the apprentice withdraws without completing a single episode of learning, then they <u>must not</u> be included in the ILR.

Example: An apprentice on a standard is employed with a non-levy paying employer and withdraws after 6 months

• •							
Learning Delivery record							
	Learning start date	Learning planned end date	Learnir actual e date	_	ompletion atus	Outcome	Withdrawal reason
Programme aim 1	1 Aug 2017	20 Aug 2018	10 Feb 2018	3		3	Relevant code
Learning Del	ivery FAM ı	record					
FAM Type	FA	M Code	Da	te from		Date	to
SOF 105		No	t return	ed	Not r	eturned	
ACT 2		1 A	ug 201	7	10 F	eb 2018	
Apprentices	nip Financia	al Record*					
<i>AFinType</i>	AFinCo	ode AFir	nDate	AFinA	mount	Notes	
TNP	1	1 Au	ıg 2017	12000		Agreed train	ning price
TNP	2	1 Au	ıg 2017	3000		Agreed ass	essment price
PMR	1	1 Au	ıg 2017	300		First employ for the train	yer contribution ing
PMR	1	1 No	ov 2017	300		Second em contribution	ployer for the training
PMR	1	1 Fe	b 2018	300		Third emplo	oyer contribution ing
PMR	3	10 F	eb 2018	300		Repayment provider to training not	the employer for

^{*}The financial records in the example above are for illustrative purposes only. Refer to the apprenticeship funding rules for requirements regarding employer co-investment contributions.

Transfers to a different apprenticeship with the same provider

- 718. If the apprentice changes to a new framework, standard or pathway you must:
 - Close the programme aim and any learning aims that the apprentice is no longer continuing with (see the 'Closing aims' column in Table 4), and update the Date applies to for any Apprenticeship contract type FAM Record on these aims.
 - If applicable, record repayments of employer co-investment using AFinType
 PMR and AFinCode = 3.
- 719. Create a new programme aim, and new learning aims if required. Record the new framework/standard/pathway as applicable; see *Table 9*. At least one price record must be returned on the new programme aim using AFinType = TNP.
- 720. If the apprentice is continuing with any of their existing component aims as part of the new programme, then these learning aims do not need to be closed. The learning start and planned end dates for these aims should not be amended. These continuing aims should be updated as follows:

- For framework programmes: the Framework code and Apprenticeship pathway fields should be amended to the new framework/pathway.
- For standard programmes: the Apprenticeship standard code should be amended to the new standard.

Table 9: Recording new aims when an apprentice transfers to a different apprenticeship programme

Field name	Programme aim	Component aims
Learning start date	Date on which the apprentice starts the new programme	Date on which the apprentice starts the new learning aim
Original learning start date	Data not returned	Data not returned
Learning planned end date	Planned end date for the new programme	Planned end date for the new aim
Framework code	New framework code (framework programmes only)	New framework code (if applicable)
Apprenticeship pathway	New apprenticeship pathway code (framework programmes only)	New apprenticeship pathway code (if applicable)
Apprenticeship standard code	New apprenticeship standard code (standard programmes only)	New apprenticeship standard code (if applicable)

721. If the apprentice is continuing on the same framework but has changed pathway, the Learning Delivery FAM type and code EEF2 (Eligibility for enhanced apprenticeship funding) may need to be recorded, see section 6.4.2..

Transfers to a different provider on the same or a different apprenticeship

- 722. The original provider closes the ILR records for the apprentice and records any repayment of co-investment as applicable using PMR records.
- 723. The new provider will create new learning aims for the apprentice with new start dates and planned end dates as applicable. The new provider must record the new price for the programme using AFinType = TNP and AFinCode 1 and 2 as applicable, the Apprenticeship contract type FAM must also be recorded.

Progression from one apprenticeship framework level to another

- 724. If an apprentice progresses from an Intermediate-level Apprenticeship framework to an Advanced-level Apprenticeship framework, two programme aims would be recorded:
 - One closed and completed programme aim for the Intermediate-level Apprenticeship, and
 - One open and current programme aim for the Advanced-level Apprenticeship.
- 725. The Learning start date for the new programme aim must not overlap with the Learning actual end date for the completed programme aim.

Apprentice takes an agreed break in learning

726. If the apprentice is taking an agreed break in learning and intends to return, for example for economic reasons, long term sickness, maternity leave or religious trips, then the programme and component aims must be closed as in *Table 2*.

- 727. The Date applies to for the latest Apprenticeship contract type FAM records (on the programme aim and any English or maths aims) must be set to the Learning actual end date of the aim.
- 728. Record any repayments of employer co-investment, if applicable, using AFinType = PMR and AFinCode = 3.
- 729. You must not record a break in learning unless the employer and apprentice have agreed this, the apprentice is intending to returning to learning at a later point, and you have evidence supporting this.
- 730. When the apprentice returns, a new programme aim and new component learning aim(s) are recorded as in *Table 10* below. The original learning aims on the ILR must not be reopened.
- 731. Record the price details as required using AFinType = TNP and the applicable codes. The price recorded on the new programme aim should be the same as the price prior to the break in learning unless you and the employer have negotiated a new price for the programme.
- 732. You must continue to return all aims and financial records for the apprenticeship, including the records prior to the break in learning, until the apprenticeship is completed or the apprentice withdraws from the programme.
- 733. If an apprentice does not return from an agreed break in learning, then the learning aims must be updated to indicate that the apprentice has withdrawn (see *Table 1*).

Table 10: Recording new aims when an apprentice returns from an agreed break in learning

Field name	Programme aim	Component aims
Learning start date	Date on which the apprentice restarts the programme after the break	Date on which the apprentice restarts the learning aim after the break
Original learning start date	Date on which the apprentice originally started the programme	Date on which the apprentice originally started the learning aim
Learning planned end date	New planned end date for the programme	New planned end date for the learning aim
Funding adjustment for prior learning	Not returned	Proportion of the aim still to be delivered (English and maths aims only)
Learning Delivery FAM		
Restart indicator	Use code RES1	Use code RES1
Eligibility for enhanced apprenticeship funding	Relevant code, if applicable	Relevant code, if applicable
Apprenticeship contract type	Relevant code	Relevant code (English and maths aims only)
Date applies from*	Programme start date (ACT record only)	Learning aim start date (ACT records only)
Date applies to*	Not returned	Not returned

^{*}The Date applies from and Date applies to fields are also recorded for Learning support funding records, if applicable, refer to page 48 for guidance about recording Learning support funding.

- 734. If an apprentice on an apprenticeship framework programme has already completed the competency and/or knowledge aims of an apprenticeship programme prior to a break in learning, then these should continue to be returned as part of the ILR records.
- 735. You must continue to report an apprentice on a break in learning in your ILR records until either the apprentice returns and restarts their learning, or you report the apprentice as having withdrawn.
- 736. If the apprentice was on a learning aim prior to their break that is no longer valid when they return (for example, the certification date has passed), then you cannot class this as a break in learning. This limits the length of time that a learner can have as a break in learning.

Example: An apprentice is employed with a levy paying employer, takes an agreed break in learning and then returns to the apprenticeship with the same employer

Programme aim 1 – closed when the learner leaves for the break

Learning Delivery record									
	Learning start date	Learning planned end date	Leari actua date	ning al end	Completion status		Outcome	Withdrawal reason	
Programme aim 1	1 Aug 2017	20 Aug 2018	10 Fe 2018		6		3	Relevant code	
Learning Delivery FAM record									
FAM Type	FAM Code		ı	Date from			Date to		
SOF	105		ı	Not returned			Not returned		
ACT	1		1 Aug 2017				10 Feb 2018		
Apprenticeship Financial Record									
<i>AFinType</i>	AFinCo	de AFinL	FinDate AFinAmoun		t	Notes			
TNP	1	1 Aug	Aug 2017 120		00		Agreed training price		
TNP	2 1 Aug		2017	17 3000			Agreed assessment price		
Programme aim 2 – recorded when the apprentice restarts after the break									
Learning Delivery record									
	Learning start Learning date planned en date			Learning I actual end date		Com statu		Original learning start date	
Programme aim 2	1 Jul 2018	20 Jan 2	2019			1		1 Aug 2017	
Learning Delivery FAM record									
FAM Type	FAM Code		D	Date from		E	Date to		
SOF	105		N	Not returned		١	Not returned		
RES	1		N	Not returned		١	Not returned		
ACT	1		1	1 Jul 2018		N	Not returned		
Apprenticeship Financial Record									
<i>AFinType</i>	AFinCod	e AFinDa	te	AFin.	Amount	Notes			
TNP	1	1 Jul 20)18	12000		Α	Agreed training price		
TNP	2	1 Jul 20)18	3000		Α	Agreed assessment price		

Section 7 Completing the ILR: recording traineeship programmes

- 737. Traineeships are composed of the following core elements: work placement, work preparation, and English and maths were required. Learners may also undertake additional learning aims as part of the flexible element of the programme.
- 738. Further information about traineeships can be found in the ESFA funded documents and in the <u>framework for delivery</u>.
- 739. Traineeships are recorded on the ILR using the same programme structures as apprenticeships. They are composed of one programme aim (Learning aim reference = ZPROG001) and a number of component learning aims.

7.1 Traineeships for 16 to 18 year olds

- 740. These are funded using the ESFA 16-19 per student funding methodology (previously called '16-19 EFA funding').
- 741. All learning aims must be recorded using Funding model code 25.
- 742. You must record the appropriate Source of funding based on your funding agreement:
 - If you have a 16-19 (excluding apprenticeships) funding agreement with the ESFA, then the Source of funding must be recorded using code SOF107 in the Learning Delivery FAM fields.
 - If you have an Adult skills funding agreement and <u>do not</u> have a 16-19 (excluding apprenticeships) funding agreement, then the Source of funding must be recorded using code SOF105 in the Learning Delivery FAM fields.
 - If you have both a 16-19 funding agreement and an Adult skills funding agreement, then the Source of funding for traineeships for 16 to 18 year old learners must be SOF107.
- 743. The Programme aim must be recorded as Aim type code 1, and the Work experience aim must be recorded as the core aim using Aim type code 5. All other aims must be recorded as a component aim using Aim type code 3. If the work experience takes place across two teaching years, then a separate learning aim is recorded in each teaching year: see Section 8 Completing the ILR: recording 16-19 study programmes for details.
- 744. The Planned learning hours field should include the hours undertaken on approved qualifications, including regulated work preparation qualifications, English and maths.
- 745. The Planned employability, enrichment and pastoral hours field should include the planned hours for work experience, all non-regulated work preparation and other non-qualification activities.
- 746. If the learner progresses to an apprenticeship in the same year after completing their traineeship, then the planned hours for the traineeship must continue to be returned. Learning hours undertaken within the apprenticeship are not recorded. Please see Section 8 Completing the ILR: recording 16-19 study programmes for

guidance about the planned hours fields.

7.2 Traineeships for 19 to 24 year olds

- 747. These are funded using the Adult skills funding model.
- 748. All learning aims must be recorded using Funding model code 35.
- 749. The Source of funding must be recorded using code SOF105 in the Learning Delivery FAM fields.
- 750. You must record all learning aims that are part of the traineeship programme, including both the work preparation and work experience aims.
- 751. All traineeship programmes for 19 to 24 year old learners should have both work experience and work preparation learning aims.
- The first support funding (LSF) is recorded on the programme aim for a traineeship. If the learner continues with English and/or maths aims after the traineeship programme is completed, then the LSF will need to be recorded on either the English or the maths aim as follows:
 - For the LSF record on the programme aim, set the 'Date applies to' to the Learning actual end date of the programme aim.
 - Create a new LSF record on either the English or maths aim with a 'Date applies from' of the day following the programme end date.

7.3 Work experience

- 753. All traineeships must have a single work experience learning aim recorded using the learning aim reference code ZWRKX001 from the LARS database.
- 754. For 16 to 18 year old traineeships, the work experience aim must be recorded as the core aim (Aim type = 5).
- 755. For 19 to 24 year old traineeships, the work experience aim must be recorded as a component aim (Aim type = 3).
- 756. If the learner undertakes multiple work placements during their traineeship, then these are recorded as separate work placement records attached to the single work experience learning aim:
 - For 16 to 18 year old learners, the work experience aim must contain work placement records for all work placements undertaken in the current teaching year.
 - For 19 to 24 year old learners, the work experience aim should contain work placement records for the whole traineeship programme. This can include placements planned for the following teaching year.
- 757. The details about each separate work placement are recorded in an additional work placement record that is linked to the work experience learning aim. Each work placement record includes the start and planned end date of the placement, and the employer identifier from the EDS.
 - For 2017 to 2018, the Work placement hours field must also be returned on the work placement entity. This field records the hours planned to be undertaken for each individual work placement record.

- A value of 1 must be returned in the Work placement hours field for all work placement records on the work experience aim in the following circumstances:
- 758. Continuing work placement records for 19+ traineeships (funding through Funding model 35),
- 759. Where the aim was closed in the 2016 to 2017 ILR but must continue to be returned in 2017 to 2018 (see the migration specification and rules in Appendix B).
- 760. All traineeship work placements must be with an external employer and the employer identifier must be recorded. See *section 4.11* for further details and examples of how to record work placements.
- 761. The employer for work experience should be identified before the learner starts a traineeship or within four weeks of starting. A learner can be recording on the ILR as having started a traineeship even if the work experience and the employer are not year finalised.
- The Learning start date for the work experience aim must be the data on which the learner begins their work experience activity. This date may be after programme start date if the work placement is planned to start in the future, or if the placement is yet to be finalised.
- 763. If the learner leaves the traineeship programme before starting their work placement, then the work experience aim must be removed from the ILR return. In this circumstance, an alternative core aim must be identified for 16-19 funded learners and recorded as "withdrawn".

7.4 Work preparation

- Work preparation can consist of either a regulated qualification or a non-regulated learning aim.
- 765. For non-regulated work preparation aims, the learning aim you record depends on whether the traineeship is 16-19 funded or Adult skills funded:
 - 16 to 18 traineeships (16-19 funded) should record one of the nonregulated work preparation aims from category E of <u>Appendix H</u>
 - 19 to 24 traineeships (Adult skills funded) should record one of the nonregulated work preparation aims from category A of <u>Appendix H</u>

7.5 Traineeships that spread across more than one teaching year

- 766. If the traineeship programme spreads across more than one teaching year, then all of the learning aims (including the programme aim) that are part of the traineeship programme should be recorded in the following year's ILR returns, including aims that were completed in the first teaching year.
- 767. If the learner is continuing with the English and/or maths elements of a traineeship in a second teaching year when the rest of the programme was completed in the first year, then the completed programme aim, component aims, and Destination and Progression data must continue to be returned in the following year's ILR returns.

7.6 Recording completion, achievement and retention

- 768. The maximum duration for a traineeship programme is 6 months. The work placement, work preparation and flexible elements must be completed within this 6-month period. The programme aim for the traineeship should be closed after 6 months.
- 769. If a learner does not complete the English and maths elements of the traineeship within 6 months, then these can continue to be funded until they are completed. The traineeship programme aim and other component aims <u>must</u> be closed. The English and maths learning aims will remain open, no re-coding of these aims is required and they will continue to be recorded with a Programme type code of 24.
- 770. Where the programme is complete but the outcome is not yet known, then the Learning actual end date should be entered and code 8 recorded in the Outcome field on the programme aim.
- 771. As soon as you have established that a learner has met the destination criteria for achievement, then this should be recorded on the ILR.
- 772. Traineeship programmes recorded as successfully achieved (Outcome = 1) should have both work experience and work preparation component aims.
- 773. The achievement date must be recorded for all programmes that have an Outcome of 'achieved' recorded. This is the date on which the learner has met the requirements for progression to an apprenticeship, job or further learning (see the ESFA funding documentation for full details). For example: the achievement date is the date on which the learner has been in employment for 8 weeks or the date on which the learner met the funding qualifying period for an apprenticeship or further learning.
- 774. If the Achievement date is on or after 1 August 2017 and before 1 August 2018, then this must be reported in the 2017 to 2018 ILR returns (before R14) in order to earn achievement funding in the 2017 to 2018 year for Adult skills funded traineeships.
- 775. It is important that you establish the destination of all learners who completed a traineeship programme in 2017 to 2018 before R14 in order to determine whether they have met the criteria for achievement funding in 2017 to 2018.
- 776. For traineeship programmes that start and finish in 2017 to 2018, the Achievement date must be within 6 months of the Programme actual end date to earn achievement funding.
- 777. Outcomes for the individual component aims should be recorded in the usual way.
- 778. If a learner progresses to an apprenticeship, see *section 5.4.2* for information about how to complete the ILR.

7.7 Recording early leavers and transfers

Transfer from traineeship to a study programme: 16-19 funded learner

- 779. Where a 16-19 funded learner transfers from a traineeship programme to a study programme and stays with you as the same provider, the traineeship programme should be closed with a Withdrawal reason of 'transfer' (code 40). Any new learning aims being undertaken must be recorded, including a new core aim.
- 780. If the learner is continuing with English or maths aims that they have already started, then these are left open and unchanged
- 781. The planned hours fields are updated

Transfer from traineeship to an apprenticeship: 16-19 funded learner

- 782. Where a 16-19 funded learner transfers from a traineeship to an apprenticeship and stays with you as the same provider, all aims in the traineeship programme must be closed with a Withdrawal reason of 'transfer' (code 40).
- Any aims being undertaken as part of the apprenticeship programme are recoded using Funding model code 36. If the learner is continuing with any aims from the traineeship programme, then the negotiated price (AFinType = TNP) for the apprenticeship programme must take into account any learning already done on these aims. For continuing English and/or maths aims a Funding adjustment for prior learning must be recorded. For example, if the learner is continuing with an English or maths aim that they have already started as part of the traineeship programme, then this aim must be recorded as closed and a new aim opened as part of the apprenticeship programme using Funding model code 36. The Funding adjustment for prior learning field must be completed.

Transfer from traineeship to an apprenticeship: Adult skills funded learner

- 784. Where a learner transfers from an Adult skills funded traineeship to an apprenticeship and stays with you as the same provider, the traineeship programme is closed with a Withdrawal reason of 'transfer' (code 40). New aims being undertaken as part of the apprenticeship programme are recorded.
- 785. If the learner is continuing with English and maths aims that they have already started, then these are left open and unchanged.
- 786. If the learner transfers to an apprenticeship with a different provider, all aims in the traineeship programme must be closed and the appropriate Withdrawal reason code recorded.

7.8 Recording destination and progression information

- A Destination and Progression record must be recorded for all traineeship learners at the end of the programme, even if the learner has not achieved a positive progression, or if you have been unable to contact the learner.
- 788. Destination and Progression data will be used in 2017 to 2018 to calculate and publish provider level outcomes for traineeships and apply minimum standards of performance to providers.
- 789. ILR validation rules are applied to all learners with a traineeship programme aim once an Outcome is recorded to ensure that there is a Destination and Progression record.

- 790. All traineeship programmes with a Learning actual end date prior to 1 August 2018 and a known outcome (i.e. the Outcome recorded on the programme aim is not code 8), <u>must</u> have a Destination and Progression record in 2017 to 2018. This may include Destination and Progression records with an Outcome collection date up to the close of the 2017 to 2018 R14 return.
- 791. If the learner completed their traineeship programme in 2016 to 2017 but is continuing with the English or maths aim in 2017 to 2018, you must continue to return the learner's Destination and Progression record in the 2017 to 2018 returns (including where the Outcome collection date is before 1 August 2017).

Example

If a learner completed their traineeship programme on 25 February 2018, then the traineeship programme aim should be closed with an Actual end date of 25/02/2018 and an Outcome status of code 8.

The provider contacts the learner after 6 months on 10 September and discovers that the learner got a job on 14 April and is still employed. The learner has met the achievement criteria for obtaining a job for 16 hours a week for 8 consecutive weeks within 6 months.

The traineeship programme aim can now be updated to record an Outcome status of code 1 and an Achievement date of 14 June 2018 (8 weeks from the start of the job). A Destination and Progression record must also be added with the following information:

- Outcome type and code = EMP2
- Outcome start date = 14 April 2018
- Outcome collection date = 10 September 2018

The Outcome end date is not returned because the outcome is on-going.

- 792. Where an Outcome of 'achieved' is recorded for a traineeship programme aim, there must be a Destination and Progression record to support this and show that the learner has met the criteria for a positive destination. This is validated.
- 793. If the programme Achievement date is between 1 August 2017 and 31 July 2018 (inclusive), then this must be reported by R14 together with a Destination and Progression record in order to earn achievement funding. This may be for programmes that were completed in 2016 to 2017 as well as those completed in 2017 to 2018 (based on the Learning actual end date).

Section 8 Completing the ILR: recording 16-19 study programmes

- 794. 16-19 funded study programmes are recorded on the ILR using Funding model code 25. A programme aim record (Aim type = 1) is not required for these study programme unless the learner is doing a traineeship programme.
- 795. A study programme may be one of the following:
 - **Vocational programme**: this could be a mixture of vocational qualifications and non-qualification activity (potentially, but not exclusively, work experience)
 - Academic programme: these could be a mixture of academic qualifications and non-qualification activity (this could include work experience)
 - Mixed programmes: these programmes consist of both vocational and academic qualification, possibly also including non-qualification activity (which could include work experience). Mixed programmes must still identify either an academic or vocational core aim depending on the focus of the programme: see the guidance about core aims in study programmes for further information.
- 796. From September 2013, General Further Education (GFE) and Sixth Form colleges have been able to admit full-time 14 and 15 year olds and alternative provision census home educated 14 and 15 year olds with the costs being met by the ESFA. These students should be recorded with a Learning delivery monitoring code of LDM320 (14-16 Direct Funded Students in FE) or LDM321 (14-16 Home Educated Students) in the Learning Delivery FAM fields.

8.1 Planned hours fields

- 797. There are two fields in the ILR recorded at learner level to collect the planned timetabled hours for the learner at the start of their study programme:
 - **Planned learning hours**: this field should be completed with the total planned timetabled hours for the learner, for the year, to be spent on DfE approved qualifications only.
 - Planned employability, enrichment and pastoral hours: this field includes all other planned, timetabled hours included in the study programme that are not included in the Planned learning hours field. The hours for non-regulated learning aims including work experience/placement aims (see Appendix H) are recorded in this field.
- 798. These fields must be finalised and confirmed as correct within the funding qualifying period as defined in the funding document.
- 799. By the end of the qualifying period it is important to ensure that the planned hours reflect, as accurately as possible, the timetabled activity the student is planning to undertake for the duration of the academic year. However, if the planned hours for the study programme change within the first 6 weeks, then you must update the planned hours to reflect the actual period of attendance.

- 800. It is the total of these hours fields that are counted for funding.
- 801. The hours recorded should be the total the learner is planning to do in the academic year even if this exceeds the number of hours that will be funded, as this could inform future policy.

8.1.1 Changes to planned hours

- Ordinarily this data should not be updated during the year. However, if a learner progresses to subsequent learning in the same teaching year, after completing all the activities on their original learning agreement or plan, the ESFA funding documentation sets out exceptional circumstances in which you may change the planned hours to reflect this additional learning.
- 803. If the learner progresses from a traineeship to an apprenticeship during the year, then the planned hours for the 16-19 funded study programme must continue to be returned. Learning hours undertaken within the apprenticeship are not recorded.

Learner withdrawals and transfers within the funding qualifying period

- 804. The following guidance outlines how to record the planned hours if a learner withdraws or transfers within the funding qualifying period:
 - Learner withdraws from all learning aims and leaves their provider: planned hours are left unchanged
 - Learner withdraws from one or more learning aims but continues in learning with you as their provider: you can include the hours timetabled up to the point of withdrawal if this makes a significant material difference to the learner's planned hours such that they would move from one funding band to another. Hours timetables for after the date of withdrawal must be removed from the planned hours fields.
 - Learner transfers from one learning aim to another: if the transfer of a student from one learning aim to another makes a significant material difference to their planned hours such that they would move from one funding band to another, hours timetabled up to the point of transfer may be retained in the overall planned hours calculation: see table below.

	Include in planned hours	Remove from planned hours
First aim (transferred off)	Hours timetabled before transfer	Remainder of hours for year
Second aim (transferred onto)	Hours timetabled after transfer	N/A

Learner withdrawals and transfers after the funding qualifying period

805. No changes should be made to the planned hours fields if the learner withdraws or transfers from any or all of their learning aims after the funding qualifying period for the learner has passed.

Example

A learner starts a study programme on 1 September 2017 with a planned end date of 31 July 2019, a second aim is planned to start on 5 January 2018. The Planned learning hours and Planned employability, enrichment and pastoral hours fields are completed at the start of the teaching year with the total hours for all planned aims up to and including 31 July 2018.

In December 2017, the learner decides to withdraw from the second learning aim before it begins. The Planned learning hours and Planned employability, enrichment and pastoral hours fields **are not** updated to reflect this because the funding qualifying period for the learner has passed.

8.2 GCSE qualification grades

- 806. The fields 'GCSE maths qualification grade' and 'GCSE English qualification grade' collect the highest examination grade awarded to the learner for a GCSE maths or English qualification as at the funding qualifying start period.
- 807. The only exception to this is for full-time learners who have both:
 - Grade D or 3 in English Literature, AND
 - Grade E or 2 or lower in English Language
- 808. In this exceptional circumstance, the English Language grade should be recorded in the GCSE English qualification grade field. These learners are not subject to the grade D or 3 requirement for condition of funding and may enrol on a stepping stone to meet the condition of funding. Refer to the maths and English condition of funding guidance for further information.

8.3 GCSE maths and English condition of funding

- 809. If a learner has met or is exempt from the GCSE maths or GCSE English condition of funding, you must record this in the Learner FAM fields using type GCSE maths condition of funding (MCF) and/or GCSE English condition of funding (ECF) as applicable.
- 810. Refer to the <u>ESFA condition of funding guidance</u> for further details of the condition of funding exemptions.
- 811. Information about overseas qualifications can be found from UK NARIC.

8.4 Recording a core aim

- 812. Every 16-19 funded study programme must contain a 'Core aim'. This must be recorded in the Aim type field using code 5. The core aim is the substantive learning aim being undertaken in a study programme.
- 813. For academic study programmes, if the learner's qualifications are of the same size, for example 3 A levels, you must assign one of these qualification as the core

aim.

- 814. Should a learner withdraw from the core aim, the core aim should only be reassigned where the new core aim is clearly demonstrable to be a substantive and core component of the learner's study programme. If an alternative aim that meets these criteria cannot be identified, then the withdrawn aim should remain as the core aim.
- 815. For academic study programmes where all aims within the programme are of equal size, there is no requirement to select another core aim should a learner withdraw from the original core aim. Please refer to the guidance about <u>core aims</u> in study <u>programmes</u> for a definition of academic and vocational programmes.
- 816. It is expected that you will be able to identify the substantive learning aim for the learner at the start of their study programme. In exceptional circumstances when the core aim is unknown by the end of the funding qualifying period, then another aim should be designated as core until the substantive learning aim is decided upon and recorded. The Aim type should then be re-assigned. The core aim must be finalised by the end of the teaching year.
- 817. For all non-traineeship study programmes that continue across more than one teaching year: if the core aim is completed in year one then this aim should not be returned in year two. A new core aim must be identified in year two.
- 818. For traineeships programmes that continue across more than one teaching year: if the core aim is completed in year one then this aim should continue to be returned in year two. A new core aim does not need to be identified in year two. All learning aims that are part of the traineeship programme must continue to be returned in year two, including the programme aim and any other aims that were completed in year one.

8.5 Recording High Needs Students

- 819. The Learner FAM code for High needs students (HNS1) should be completed for 16-19 funded and Other 16-19 funded students only where a local authority has paid element 3 'top-up' funding for a student whose agreed learning support costs are greater than £6,000. It must not be used in any other circumstances, for example, where costs are less than or equal to £6,000 or where the local authority has made no in-year contribution to the costs even if they are judged/agreed to be greater than £6,000.
- 820. Code HNS1 should also be completed for students whose agreed learning support costs are greater than £6,000 and who are fully funded by the local authority in 2017 to 2018. Learning aims for these students are recorded using funding model code 99 'Non-funded (No ESFA funding for this learning aim)'.
- 821. All 16-19 funded and Other 16-19 funded learners aged 19 to 24 who are recorded as being high needs students in the ILR must also have an Education Health Care (EHC) plan recorded in the Learner FAM fields.
- 822. For learners who receive element 3 support funding of more than £19,000, the Learning support cost field must be returned. The total support costs for the student should be recorded in this field (element 2 + element 3).

- 823. For further details about recording Funding model and Source of funding for these learners, see section 4.10.1 Recording source of funding.
- 824. Supported Internships must be recorded with the Learning aim reference code 'Z0002347'. You can find information for the correct recording of Supported Internships in Appendix H.

8.5.1 Additional guidance for special post-16 institutions

- 825. The ILR fields to be completed by special post-16 institutions (SPIs) during 2017 to 2018 can be found in the table for 16-19 funded learners on *page 131*. Where the student is undertaking a traineeship programme, refer to the tables for traineeship programme on *page 138*.
- 826. The Learning support cost field must be completed for all high need students. This field should contain the total learning support cost (element 2 + element 3) for the student for the year. This will ensure consistency of data reporting with FE institutions.
- 827. See the table below for additional notes about recording Learner FAM:

Learner FAM	Notes	
High needs students	Use code HNS1 for all high need students (16-19 funded only)	
Education Health Care Plan	Use EHC1 if the student has an EHC plan	
Learner support reason	Required if the student has received support from the 16 to 19 Bursary Fund or residential support. If not applicable, leave blank	
Eligibility for 16-19 (excluding apprenticeships) disadvantage funding	Use code EDF1 for students who have not achieved a maths GCSE (at grade A*-C or 9-4) by the end of year 11 and/or EDF2 for students who have not achieved an English GCSE (at grade A*-C or 9-4) by the end of year 11	
GCSE maths condition of funding	Use where a student is exempt from or has met the GCSE maths condition of funding	
GCSE English condition of funding	Use where a student is exempt from or has met the GCSE English condition of funding	
Free meals eligibility	Use code FME2 where a 16 to 19 year old student is eligible for and in receipt of free meals	

- 828. For 16-19 funded students, at least one aim must have Aim type code 5 (core aim) and all other aims must have Aim type code 4 unless the student is studying a traineeship.
- 829. All 16-19 funded high needs students use Funding model code 25. Students who are fully funded by the local authority or are social care funded are <u>not</u> included on the ILR.
- 830. The Source of funding for all 16-19 funded high needs students must be code SOF107, unless the student is over the age of 25.

8.6 Recording work experience

- 831. 16-19 study programmes include a work experience element which must be recorded on the ILR.
- 832. In 2016 to 2017, work experience aims were recorded using one of the following Learning aim reference codes:

Learning aim reference	Learning aim title
Z0007834	Work experience/placement, 0 to 49 hrs
Z0007835	Work experience/placement, 50-99 hrs
Z0007836	Work experience/placement, 100-199 hrs
Z0007837	Work experience/placement,200-499 hrs
Z0007838	Work experience/placement, 500+ hrs

833. For 2017 to 2018, the above aim reference codes have been replaced with a single work experience aim:

Learning aim reference	Learning aim title	
ZWRKX001	Work experience/placement	

- 834. In addition to recording the work experience learning aim, you must record details of each work placement that is undertaken using the Work Placement entity. See section 4.11 for further details about recording work placements.
- 835. For 2017 to 2018, the work experience learning aim is not bound to an amount of hours. You must record the hours planned for each individual work placement on the work placement entity in the new field: 'Work placement hours'.
- 836. The Work placement hours field is mandatory for each work placement record and must reflect the total hours planned for the individual work placement.
- 837. You must record the work placement hours planned for both internal and external work placements: this is a change from 2016 to 2017 when only external hours counted towards the hours band for the learning aim.
- 838. Where the work experience aim is a learner's core aim, it is expected that the work experience will always be with an external employer.
- 839. If more than one work placement takes places within the teaching year and as part of the same programme of study, then the Learning start and planned end dates for the work experience aim must cover the duration of all work placement periods for the teaching year.
- 840. If the learner has a core aim of work experience and they leave the study programme early to progress to a positive destination as detailed in the ESFA 16-19 funding regulations, then the learner should record the work experience aim as completed to be classed as retained for funding purposes.

8.6.1 Work experience and planned hours

841. The <u>total</u> of all work placement hours for the current year (both internal and external) must be included in the Planned employability, enrichment and pastoral hours field. This is used for funding.

Where work experience is an essential and integrated part of a student's vocational qualification, such as a BTE, then a work experience learning aim is not recorded. The hours for the whole qualification including the work experience element are recorded in the Planned learning hours field.

8.6.2 Recording work experience that crosses multiple teaching years

- 843. If a work experience placement takes place across the teaching year boundary of 31 July/1 August, then you must record a Learning planned end date of 31 July 2018 for the learning aim recorded in the 2017 to 2018 ILR.
- The hours recorded for the individual work placement(s) on this aim should only include the hours up to and including 31 July 2018.
- 845. A new work experience aim with a Learning start date of 1 August 2018 will need to be recorded in the 2018 to 2019 ILR and a new work placement record added. The new work placement record must include the planned hours remaining for the work placement from 1 August 2018 onwards.
- This guidance applies to 16-19 study programmes including 16-19 traineeships. It does not apply to 19-24 traineeships. See *Section 7* for further details about recording traineeships.

8.7 Early leavers and transfers

847. For learners who withdraw from a 16-19 funded study programme in order to take up a traineeship, Supported Internship, or apprenticeship programme, their Destination and Progression data will be used to exclude the learner from DfE's completion and attainment measure.

Section 9 Completing the ILR: ESF funded learning aims

9.1 Recording ESF data in the ILR

- 848. For full details of the funding rules and requirements for the 2014 to 2020 ESF Programme, refer to the 2014 to 2020 ESF Programme funding rules and ESF funding rates and formula.
- The data collection requirements for ESF funded learning are described in *section* 13.3. The guidance below provides additional information to support data returns for the 2014 to 2020 ESF Programme.
- 850. For the ESF 2014 to 2020 Programme, all records for al learners who have received ESF funding as part of the current programme must continue to be returned for the duration of the ESF programme. This includes all Learner, Learning Delivery, and Destination and Progression records for learners who completed their learning aims in a previous teaching year. This is particularly important for the ZESF0001 aim, which must always be included in the learner's record. Failure to return all aims for the learner (including closed aims) may result in a loss of funding that has already been claimed.
- 851. The Contract reference number in the Learning Delivery entity is used to identify all aims that belong to the same ESF contract. This field must be completed for all ESF funded provision. This number may also be referred to as the contract allocation number and will begin with 'ESF-'.

Learner data

852. ESF funded learners may be contacted as part of a sample survey to inform the effectiveness of the Programme. The contact preferences expressed for these learners will not apply is this circumstance. A telephone number should be supplied for all ESF funded learners to enable them to be contacted.

Learning delivery data

- 853. Every ESF funded learner must have a ZESF0001 aim recorded. This aim is used to indicate a learner start and assessment, and must continue to be returned for the duration of the ESF 2014 to 2020 Programme.
- 854. The appropriate learning aim reference from the LARS database must be recorded for each learning aim undertaken. The <u>Learning Aims search</u> function on the Hub allows you to search for regulated and non-regulated learning aims that are available for ESF activity. The learning aims must be valid under the ESF category in the LARS database in order to be recorded as ESF funded learning (Funding model 70) in the ILR. See below for further details about recording non-regulated activity for ESF funded learning.
- 855. For ESOL learning aims, any required additional delivery hours should be recorded in the Additional delivery hours field.

Recording non-regulated learning activity

856. Non-regulated activity should be recorded using the class codes in <u>Appendix H</u> as specified in the <u>ESF funding rules</u>. See section 4.9.2 Recording non-regulated provision for more information about searching for class codes in the LARS database.

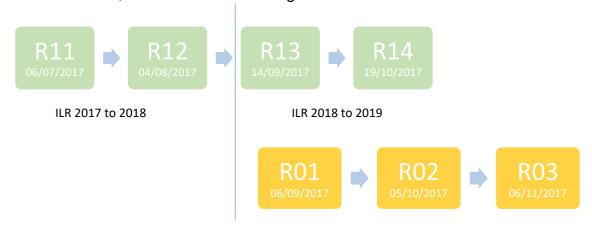
- 857. Non-regulated learning in a single sector subject area at a known level should be recorded using a class code from Category A. If the learning is across several sector subject areas, then one of the codes for mixed sector subject areas from Category L should be used.
- 858. If the learning activity in sector subject area 14.1 (Foundations for Learning and Life) or 14.2 (Preparation for Work) has no defined indicative level, it should be recorded using a Category L class code. Otherwise, a code from Category A should be used.
- 859. Non-regulated English, maths or ESOL provision should be recorded using codes from Category B.
- Work experience or work placement should be recorded using one of the codes from Category I.

Learner destination data and progression payments

- You must record Destination and Progression data for all ESF funded learners and learners used as match for ESF. For learners used as match, the actual destination of the learner, where it is known, should be collected at the point the learner leaves learning. It is important that this data is reported accurately and completely.
- 862. Destination and Progression data is used to fund programme deliverables. Some ESF contracts will include progression funding, the criteria for this funding will depend on the contract.
- 863. The following ILR fields will be used to check if progression funding should be released:
 - Contract reference number
 - Learning aim reference
 - Learning actual end date
 - Outcome type
 - Outcome code
 - Outcome start date
 - Outcome end date (if known: where the end date is not known, the Outcome collection date is used)
- 864. Refer to the <u>ESF funding rules</u> and <u>ESF funding rates and formula</u> documents for further details about ESF Progressions and funding methodologies.

9.1.1 Returning ESF data and destination data

865. The ILR R01 and R02 returns of 2017 to 2018 must contain all current and prior ESF records (including both open and closed aims) including all Destination and Progression records. This data must then be returned in the R13 and R14 returns of 2016 to 2017, as illustrated in the diagram below.



- A Destination and Progression record must be returned for al closed ESF programmes within 3 months of the latest Learning actual end date.
- When recording follow up Destination and Progression records, if the destination is the same (i.e. the learner is still in the same employment), the record's collection date must be updated. Otherwise, a new destination record must be returned.
- 868. ESF funded learners who leave the programme (all aims are closed) with a latest Learning actual end date prior to 1 August 2017 must have a Destination and Progression record returned in the 2016 to 2017 ILR prior to the close of R14 (19 October 2017).

9.2 ESF validation and eligibility checks

869. Learning activity delivered against an ESF contract will be checked against the eligibility criteria in the contract specification. The eligibility criteria will be applied based on the Learning start date of the completed ZESF0001 aim for that Contract reference number. You must maintain evidence as in the ESF funding rules and evidence of the eligibility checks carried out.

9.3 Supplementary data collection

- 870. Additional data required for the ESF Programme that is not collected through the ILR should be returned through the Supplementary Data collection.
- 871. Providers will need to create a supplementary data file (in csv format) and upload this to the Hub.
- 872. Additional information about the requirements for the supplementary data collection is published on GOV.UK via the <u>ESFA: supplementary data collection</u> page.

9.4 Amending submitted data

873. Data must be correct at the time of claiming. The ESF Managing Authority have issued guidance stating that any changes must be made within the next quarter. Changes outside of this may lead to the recovery of funding.

9.5 Match funding

- 874. As an ESF Opt-in Organisation, the ESFA must match ESF funds contracted with money from the UK Government (that is, eligible mainstream programme funds).
- 875. The ESFA is required to report this match funding and the associated learners within funding claims made to the ESF Managing Authority in England. When funds are identified as match funding, the learning activity and its associated funding become part of the ESF Programme and so must meet the same requirements as directly funded ESF activity.
- 876. Learning aims funded through the Adult skills funding model (including apprenticeship frameworks) may be used as match funding for the ESF Programme. Providers should expect learning aims to be used as match funding and keep data accordingly. The ESFA will write to all providers confirming if they are being used as ESF match funding.
- 877. It is important that you return complete and meaningful data: values such as 'not known' or 'prefer not to say' should only be used in exceptional circumstances.

 This is particularly important for the following fields:
 - Prior attainment [Learner entity]
 - Employment status [Learner Employment Status entity]
 - Household situation [Learning Delivery Funding and Monitoring entity]
 - Outcome type and code [Destination and Progression entity]

Section 10 Completing the ILR: Recording A and AS levels

- 878. The following guidance applies to all AS and A levels started from 1 August 2015.
- 879. Linear A levels, with an external assessment at the end of the course, were introduced from August 2015. The AS has been decoupled from the A level: AS marks will not count towards the A level. Refer to Ofqual's guidance about the AS and A level reforms for further information.

10.1 Recording AS and A level learning aims

- 880. You must accurately record the learning aim that a learner is working towards: either an AS or A level learning aim. If a new linear A level has not yet been introduced, then the learner must be recorded on the existing AS level or A level learning aim that is applicable.
- Where a learner takes an AS qualification and continues with further study to take the A level qualification in the same subject, then both the AS learning aim and A level learning aim must be recorded.

10.1.1 Funding implications

- 882. Adults skills funded A levels: if a learner undertakes both an AS and an A level in the same subject, then you will need to record a funding adjustment on the ILR for the A level to take into account the prior learning completed for the AS learning aim.
- 883. **16-19 funded** A levels: no funding adjustment is required because these are funded through the ESFA's 16-19 per student funding methodology which uses planned hours for the year to determine funding levels.
- Advanced Learner Loan financed AS and A levels: learners may apply for an Advanced Learner Loan for both AS and A levels to enable them to undertake up to 4 A levels funded with a Loan. Where a learner applies for a loan for an A level after sitting the AS in the same subject, you must reduce the fee for the A level to take into account the prior learning completed for the AS learning aim.

10.2 Recording transfers and withdrawals

- Where a learner changes the AS or A level learning aim that they are working towards, or withdraws from the learning aim, this should be recorded in the usual way as detailed in *section 5.3*.
- 886. Below is a series of examples that illustrate how various transfer and withdrawal scenarios should be recorded. In these examples, it is assumed that an AS qualification is studied over one year and an A level over 2 years.

Examples

- 887. The following examples illustrate how some different scenarios should be recorded, and assume that an AS qualification is studied over one year and an A level over 2 years:
 - **Example A**: Learner starts intending to do only an AS level. They complete the AS level as planned and do no further study in this subject in year 2

Year 1	Year 2	Notes
AS Level Subject 1		

• **Example B**: Learner starts intending to do only an AS level. Following the AS results, they decide to take the A level in year 2

Year 1	Year 2	Notes
AS Level Subject 1	A Level Subject 1	

- 888. The learner initially intends to do an AS level qualification, this learning aim is recorded on the ILR. After completing the AS aim, the learner decides to take the A level qualification in the same subject, an A level learning aim is recorded on the ILR.
- 889. For Adult skills funded learners, Funding adjustment for prior learning is required for this aim to take into account the previous learning completed for the AS learning aim.
 - **Example C**: Learner starts intending to do only an A level, and does not enter for the AS level. They complete the A level as planned

Year 1	Year 2	Notes
A Level S	A Level Subject 1	

• **Example D**: Learner starts intending to do both an AS level and an A level. They complete both learning aims as planned.

Year 1	Year 2	Notes
AS Level Subject 1	A Level Subject 1	

- 890. The learner initially intends to do both an AS and A level qualification. An AS learning aim is recorded on the ILR. After completing the AS aim, an A level learning aim in the same subject is recorded.
- 891. For Adult skills funded learner, Funding adjustment for prior learning is required for the A level aim to take into account the previous learning completed for the AS learning aim.

Example E: Learner starts intending to do only an A level, but during year 1
decides to enter for the AS level as well

Year 1		Year 2	Notes
A Level Subject 1		A Level Subject 1	The A level learning aim is closed and
	AS Level Subject 1	A Level Subject 1	transferred to an AS level

- The learner initially intends to do an A level qualification; an A level learning aim is recorded on the ILR. During the academic year, the learner decides to also enter for the AS level; the A level learning aim is closed with Completion status code 3 (Learner has withdrawn) and Withdrawal reason code 40 (Learner has transferred to a new learning aim with the same provider).
- 893. The AS learning aim is recorded with a new learning start date. For Adult skills funded learner, Funding adjustment for prior learning must be recorded to take account the previous learning completed for the A level learning aim.
- 894. Once the AS aim has been completed, an A level learning aim in the same subject is recorded. For Adult skills funded learners, Funding adjustment for prior learning is required for the new A level aim to take into account the previous learning completed for the AS learning aim.
 - **Example F**: Learner starts intending to do only an A level, but during year 1 decides to transfer to the AS level. They do not go onto take an A level in this subject

Year 1		Year 2	Notes
A Level Subject 1			The A level learning
	AS Level Subject 1	Study for the AS level may continue into year 2 for some students	aim is closed and transferred to an AS level

- 895. The learner initially intends to do an A level qualification; an A level learning aim is recorded on the ILR. During the academic year, the learner decides to transfer to the AS level; the A level learning aim is closed with Completion status code 3 (Learner has withdrawn) and Withdrawal reason code 40 (Learner has transferred to a new learning aim with the same provider).
- 896. The AS learning aim is recorded with a new learning start date. For Adult skills funded learners, Funding adjustment for prior learning must be recorded to take into account the previous learning completed for the A level learning aim.

Example G: Learner starts intending to do only an AS level, and during year 1
decides to transfer to an A level and does not sit the AS level

Yea	ar 1	Year 2	Notes
AS Level Subject 1			The AS level learning aim is closed and
	АІ	_evel Subject 1	transferred to an A level

- 897. The learner initially intends to do an AS level qualification; an AS learning aim is recorded on the ILR. During the academic year, the learner decides to transfer to the A level; the AS level learning aim is closed with Completion status code 3 (Learner has withdrawn) and Withdrawal reason code 40 (Learner has transferred to a new learning aim with the same provider).
- 898. The A level learning aim is recorded with a new learning start date. For Adult skills funded learners, Funding adjustment for prior learning must be recorded to take into account the previous learning completed for the AS level learning aim.
 - **Example H**: Learner starts intending to do only an A level, and withdraws completely from this subject during year 1

Yea	ar 1	Year 2	Notes
A Level Subject 1			The A level learning aim is recorded as withdrawn

- 899. The learner initially intends to do an A level; an A level learning aim is recorded on the ILR. During the academic year, the learner decides to withdraw from the A level; the A level learning aim is closed with Completion status code 3 (Learner has withdrawn) and the relevant Withdrawal reason code.
- 900. See section 5.3.3 for more details about recording learner withdrawals.

Section 11 Completing the ILR: Recording Household situation

- 901. This Learning Delivery FAM field should be used to record the household situation that applies at the start of each learning aim. This does not need to be updated if the household situation subsequently changes.
- 902. The household situation must be collected for:
 - All ESF funded learning aims that started on or after 1 August 2015, and
 - All Adult skills funded and Other adult funded (Funding model 35 or 81) learning aims that started on or after 1 August 2015, for match funding purposes.
- 903. For Adult skills funded traineeship and apprenticeship programmes (Funding model 35), the learner's household situation at the start of the programme should be recorded on the programme aim (AimType = 1). The household situation field does not need to be collected at the start of each individual component aim.
- 904. The household situation field is not required for apprenticeship standards funded through the Other adult funding model (Funding model 81) or for programmes on the apprenticeship funding model (Funding model 36).
- 905. Data about a learner's household situation must be collected in the form of a self-declaration from the learner and should be signed by the learner to confirm that it is correct. An example self-declaration is below, this can be included in your enrolment form or similar document and can be captured electronically.

Example learner self-declaration				
Please tick which of the following statements apply (one or more may apply):				
 No member of the household in which I live (including myself) is employed) 				
2. The household that I live in includes only one adult (aged 18 or over)				
3. There are one or more dependent children (aged 0-17 years or 18-24 years if full-time student or inactive) in the household				
4. None of these statements apply				
OR				
5. I confirm that I wish to withhold this information				
Learner signature				
Date				

906. If you use the example self-declaration questions above to collect the learner household situation data, the table below gives details of which Household situation (HHS) FAM code to record based on the learner's responses.

Response selected	HHS code
Option 1 only	HHS2
Option 2 only	HHS99
Option 3 only	HHS99
Option 4 only	HHS99
Option 5 only	HHS98
Options 1 and 2	HHS2
Options 1 and 3	HHS1
Options 2 and 3	HHS3
Options 1,2 and 3	HHS1 and HHS3

- You must return complete data about the household situation. The use of code HHS98 is being monitored and must only be recorded where a learner has withheld the information on their signed declaration.
- 908. Additional guidance is below, further detailed information can be found in the following ESF guidance documents:
 - Annex D Practical guidance on data collection and validation, paragraph
 5.6.1 on page 52, and
 - <u>Programming Period 2014-2020, Monitoring and Evaluation of European</u> Cohesion Policy, European Social Fund Guidance.

11.1 When to use the Household situation codes

- 909. Use code HHS1 when:
 - No household member is in employment, i.e. all members are either unemployed or inactive and;
 - The household includes one or more dependent children, i.e. those aged 0-17 years or 18-24 years if inactive and living with at least one parent. The latter category of older dependent children excludes people who are unemployed (because they are economically active) but includes full-time students.
- 910. Use code HHS2 when:
 - No household member is in employment, i.e. all members are either unemployed or inactive and;
 - The household does not include any dependent children.
- 911. Use code HHS3 when:
 - The household includes only one adult (individual aged 18 or above),
 irrespective of their employment status and;
 - The household includes one or more dependent children, i.e. those aged 0 17 years or 18-24 years if inactive and living with at least one parent. The

latter category of older dependent children excludes people who are unemployed (because they are economically active) but includes full-time students.

11.2 Definitions used for Household data

11.2.1 What is a household?

- 912. A household is defined as a housekeeping unit or, operationally, as a social unit:
 - Having common arrangements;
 - Sharing household expenses or daily needs;
 - In a shared common residence.
- 913. A household includes either one person living alone or a group of people, not necessarily related, living at the same address with common housekeeping, i.e. sharing at least one meal per day or sharing a living or sitting room.

11.2.2 Who are to be considered as household members?

- 914. The following persons are regarded as household members:
 - Persons usually resident, related to other members;
 - Persons usually resident, not related to other members;
 - Resident boarders, lodgers, tenants (for at least six months or without private address elsewhere);
 - Visitors (for at least six months or without private address elsewhere);
 - Live-in domestic servants, au-pairs (for at least six months or without private address elsewhere);
 - Persons usually resident, but temporarily (for less than six months) absent from the dwelling (and without private address elsewhere);
 - Children of the household being educated away from home;
 - Persons absent for long periods, but having household ties;
 - Persons temporarily absent (for less than six months) but having household ties.

11.2.3 Exclusions

- 915. An exclusion applies where learners are part of collective households or institutional households (e.g. hospitals, old peoples' homes, residential homes, prisons, military barracks, religious institutions, boarding houses, workers' hostels, etc.).
- 916. Where the learner's household is excluded, as above, the Household situation should be recorded using code HHS99 'None of HHS1, HHS2 or HHS3 applies'.

Section 12 Further information

12.1 Related documents

917. Below are details of documents that contain information relevant to completing ILR returns. Each item contains a hyperlink to the relevant webpage.

Information	Description
ESFA funding rules	The funding rules that apply to all further education provision funded by the ESFA, including the Adult Education Budget, Community Learning, ESF, apprenticeships and advanced learner loans.
ESFA funding rates and formula	The funding system and rates that the ESFA has used to approve qualifications for public funding
16-19 education: funding guidance	The rules and guidance for funding allocated by the ESFA for the provision of 16 to 19 education
The Hub	The online portal for access to many of the ESFA's further education digital services
Learning aims search	The online search function for the LARS database
Funding information system (FIS)	Details about the Funding Information System and link to the Hub where it can be downloaded
Financial assurance: monitoring the funding rules	Details about current areas being monitored including the monitoring plan and user guidance for the funding monitoring reports.

12.2 Support available

918. There are several sources of support available to you including the ESFA service desk and the feconnect forum: see below for details.

12.2.1 Service desk

- 919. You can contact the service desk at:
 - Email: Sde.servicecentre@education.gov.uk
 - Telephone: 0370 2670001
- 920. The team can support you with a range of queries, including queries about:
 - The FIS and the ILR Learner Entry tool
 - Data collection processes and reports, including the Provider Funding Report (PFR)
 - Achievement rates and minimum standards/minimum levels of performance reports
 - National and official FE statistics, including the Statistical First Release (SFR) on post-16 education
 - Access to the Hub, including permissions, super users and passwords
 - Services on the Hub including data collections and searching for learning aims

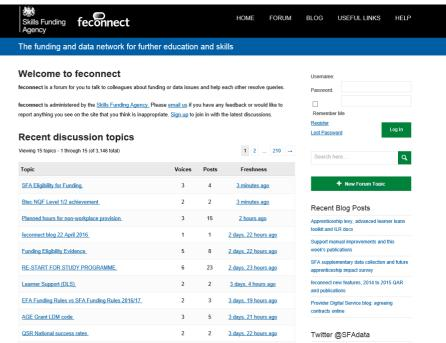
- ILR data
- Fundability and validity of qualifications for post-16 education and training
- 921. The service desk is open:

Day	Opening times
Monday to Thursday	08:30 to 17:00
Friday Priday	08:30 to 16:00
Christmas Eve	08:30 to 13:00

922. Please note the service desk is open until 18:00 on ILR return days.

12.2.2 Feconnect

- 923. Feconnect is the ESFA's online network for those working with data in the Further Education and skills sector. It is a forum for you to talk to colleagues about funding or data issues and help each other resolve queries. A sample page from the forum is shown below.
- 924. By registering as a feconnect member, you will be able to post questions or comments.
- 925. If you have any queries about feconnect, please email: feconnect@sfa.bis.gov.uk



12.3 Top tips

926. Your ILR file must include the year-to-date data for all required learners and learning delivery as detailed in the Funding rules and ILR specification.

Section 13 Field collection requirements tables

- 927. The tables in this section list the fields that are collected for the different funding models. Not all fields listed will need to be completed for all learners in all circumstances. Please refer to the ILR specification for the full details of the collection rules and requirements.
- 928. The tables for apprenticeship programmes will be included in version 2 of this document.
- 929. In addition to the Learner and Learning Delivery fields listed for each funding model, HE data may be required. See *section 4.12* for details about recording HE data.

13.1 16-19 funded learning (excluding apprenticeships)

930. Some of the fields listed in *Table 11* below are only required in certain circumstances. For field collection requirements for traineeship programmes, see *section 13.7*.

Table 11: 16-19 funded learning

Learner

Learner reference number

Learner reference number in previous year

UKPRN in previous year

Pre-merger UKPRN

Unique learner number

Family name

Given names

Date of birth

Ethnicity

Sex

LLDD and health problem

Accommodation

Learning support cost

Planned learning hours

Planned employability, enrichment and pastoral

hours

GCSE maths qualification grade

GCSE English qualification grade

Postcode prior to enrolment

Postcode

Address line 1-4

Telephone number

Email address

Learner Contact Preference

Restricted use indicator

Preferred method of contact

LLDD and Health Problem

LLDD and health problem category

Primary LLDD and health problem

Learner FAM

High needs students

Education Health Care plan

Learner support reason

Special educational needs

National learner monitoring

Eligibility for 16-19 (excluding

Apprenticeships) disadvantage funding

GCSE maths condition of funding

GCSE English condition of funding

Free meals eligibility

Pupil premium funding eligibility

Learner Employment Status

Employment status

Date employment status applies

Employment Status Monitoring

Employment intensity indicator

Learning Delivery

Learning aim reference

Aim type

Aim sequence number

Learning start date

Learning planned end date

Funding model

Subcontracted or partnership UKPRN

Delivery location postcode

Completion status

Learning actual end date

Withdrawal reason

Outcome

Outcome grade

Learning Delivery FAM

Source of funding
Restart indicator
Learning delivery monitoring
HE monitoring

Learning Delivery Work Placement

Work placement start date Work placement end date

Work placement hours
Work placement mode

Work placement employer identifier

13.2 Adult skills funded learning

931. Some of the fields listed in *Table 12* below are only required in certain circumstances. This table does not include the fields that are only required for Adult skills funded apprenticeship or traineeship programmes.

Table 12: Adult skills funded learning

Learner

Learner reference number

Learner reference number in previous year

UKPRN in previous year

Pre-merger UKPRN

Unique learner number

Family name

Given names

Date of birth

Ethnicity

Sex

LLDD and health problem

National Insurance number

Prior attainment

Planned learning hours

Postcode prior to enrolment

Postcode

Address line 1-4

Telephone number

Email address

Learner Contact Preference

Restricted use indicator

Preferred method of contact

LLDD and Health Problem

LLDD and health problem category Primary LLDD and health problem

Learner FAM

Education Health Care Plan

Learner support reason

National learner monitoring

Learner Employment Status

Employment status

Date employment status applies

Employer identifier

Employment Status Monitoring

Self-employment indicator

Employment intensity indicator

Length of unemployment

Benefit status indicator

Previous education indicator

Learning Delivery

Learning aim reference

Aim type

Aim sequence number

Learning start date

Original learning start date

Learning planned end date

Funding model

Subcontracted or partnership UKPRN

Delivery location postcode

Additional delivery hours

Funding adjustment for prior learning

Other funding adjustment

Employment outcome

Completion status

Learning actual end date

Withdrawal reason

Outcome

Outcome grade

Learning Delivery FAM

Source of funding

Full or co-funding indicator

Restart indicator

Learning support funding

Family English, Maths and Language*

Learning delivery monitoring

National Skills Academy indicator

Work programme participation

Percentage of online delivery

HE monitoring

Household situation

Date applies from

Date applies to

^{*}Only collected for Family English, Maths and Language learning aims delivered through the Adult skills funding model.

13.3 ESF funded learning

932. Some of the fields listed in *Table 13* below are only required in certain circumstances.

Table 13: ESF funded learning

Learner

Learner reference number

Pre-merger UKPRN

Unique learner number

Family name

Given names

Date of birth

Ethnicity

Sex

LLDD and health problem

Prior attainment

Postcode prior to enrolment

Postcode

Address line 1-4

Telephone number

Email address

Learner Contact Preference

Restricted use indicator

Preferred method of contact

LLDD and Health Problem

LLDD and health problem category Primary LLDD and health problem

Learner FAM

Education Health Care Plan

Learner support reason (16-18 learners only)

National learner monitoring

Free meals eligibility (16-18 learners only)

Learner Employment Status

Employment status

Date employment status applies

Employer identifier

Employment Status Monitoring

Self-employment indicator

Employment intensity indicator

Length of unemployment

Benefit status indicator

Previous education indicator

Learning Delivery

Learning aim reference

Aim type

Aim sequence number

Learning start date

Learning planned end date

Funding model

Subcontracted or partnership UKPRN

Delivery location postcode

Additional delivery hours

Contract reference number

Completion status

Learning actual end date

Withdrawal reason

Outcome

Outcome grade

Learning Delivery FAM

Source of funding

Restart indicator

Learning delivery monitoring

Household situation

13.4 Community Learning funded learning

933. Some of the fields listed in *Table 14* below are only required in certain circumstances.

Table 14: Community Learning funded learning

Learner

Learner reference number

Pre-merger UKPRN

Unique learner number

Family name

Given names

Date of birth

Ethnicity

Sex

LLDD and health problem

Planned learning hours

Postcode prior to enrolment

Postcode

Address line 1-4

Telephone number

Email address

Learner Contact Preference

Restricted use indicator

Preferred method of contact

LLDD and Health Problem

LLDD and health problem category Primary LLDD and health problem

Learner FAM

Education Health Care Plan National learner monitoring

Learning Delivery

Learning aim reference

Aim type

Aim sequence number

Learning start date

Learning planned end date

Funding model

Subcontracted or partnership UKPRN

Delivery location postcode

Completion status

Learning actual end date

Withdrawal reason

Outcome

Outcome grade

Learning Delivery FAM

Source of funding

Restart indicator

Community Learning provision type

Learning delivery monitoring

13.5 Advanced Learner Loans funded learning

934. Some of the fields listed in *Table 15* below are only required in certain circumstances.

Table 15: Advanced Learner Loans

Learner

Learner reference number

Learner reference number in previous year

UKPRN in previous year

Pre-merger UKPRN

Unique learner number

Family name

Given names

Date of birth

Ethnicity

Sex

LLDD and health problem

National Insurance number

Prior attainment

Planned learning hours

Postcode prior to enrolment

Postcode

Address line 1-4

Telephone number

Email address

Learner Contact Preference

Restricted use indicator

Preferred method of contact

LLDD and Health Problem

LLDD and health problem category

Primary LLDD and health problem

Learner FAM

Education Health Care Plan

Disabled students allowance (HE only)

Learner support reason

National learner monitoring

Learner Employment Status

Employment status

Date employment status applies

Employment Status Monitoring

Self-employment indicator

Employment intensity indicator

Length of unemployment

Benefit status indicator

Previous education indicator

Learning Delivery

Learning aim reference

Aim type

Aim sequence number

Learning start date

Original learning start date

Learning planned end date

Funding model

Subcontracted or partnership UKPRN

Delivery location postcode

Funding adjustment for prior learning

Other funding adjustment

Completion status

Learning actual end date

Withdrawal reason

Outcome

Outcome grade

Learning Delivery FAM

Restart indicator

Advanced Learner Loans indicator

Advanced Learner Loans Bursary funding

Learning delivery monitoring

HE monitoring

Date applies from

Date applies to

13.6 Non-funded learning

- 935. Some of the fields listed in *Table 16* below are only required in certain circumstances. This table does not include fields that are only required for apprenticeship programmes.
- 936. For Non-funded learning aims with a Source of funding of SOF108 (Community Learning) in the Learning Delivery FAM fields, refer to the Community Learning data requirements in *Table 14*.

Table 16: Non-funded learning

Learner

Learner reference number

Learner reference number in previous year

UKPRN in previous year

Pre-merger UKPRN

Unique learner number

Family name

Given names

Date of birth

Ethnicity

Sex

LLDD and health problem

National Insurance number

Prior attainment

Planned learning hours

Postcode prior to enrolment

Postcode

Address line 1-4

Telephone number

Email address

Learner Contact Preference

Restricted use indicator

Preferred method of contact

LLDD and Health Problem

LLDD and health problem category

Primary LLDD and health problem

Learner FAM

Education Health Care Plan

Disabled students allowance (HE only)

National learner monitoring

Learner Employment Status

Employment status

Date employment status applies

Employment Status Monitoring

Self-employment indicator

Employment intensity indicator

Length of unemployment

Benefit status indicator

Previous education indicator

Learning Delivery

Learning aim reference

Aim type

Aim sequence number

Learning start date

Learning planned end date

Funding model

Subcontracted or partnership UKPRN

Delivery location postcode

Completion status

Learning actual end date

Withdrawal reason

Outcome

Outcome grade

Learning Delivery FAM

Source of funding

Restart indicator

Community Learning provision type

Learning delivery monitoring

National Skills Academy indicator

HE monitoring

13.7 Traineeship programmes

937. Some of the fields listed in the tables below are only required in certain circumstances.

Table 17: Traineeship - Learner record

Learner

Learner reference number

Learner reference number in previous year

UKPRN in previous year

Pre-merger UKPRN

Unique learner number

Family name

Given names

Date of birth

Ethnicity

Sex

LLDD and health problem

National Insurance number

Prior attainment

Planned learning hours

Postcode prior to enrolment

Postcode

Address line 1-4

Telephone number

Email address

Learner Contact Preference

Restricted use indicator

Preferred method of contact

LLDD and Health Problem

LLDD and health problem category Primary LLDD and health problem

Learner FAM

Education Health Care Plan National learner monitoring

Learner Employment Status

Employment status

Date employment status applies

Employment status monitoring

Self-employment indicator

Employment intensity indicator

Length of unemployment

Benefit status indicator

Previous education indicator

Learning Delivery (see Table 18)

Learning Delivery FAM (see Table 19)

Work Placement (see Table 20)

Table 18: Traineeship - Learning Delivery data

Field name	Programme aim	Component aim
Learning aim reference	ZPROG001	Valid LARS code
Aim type	Code 1	16-18 yr olds: Work experience = code 5, other aims = code 3 19-24 yr olds: code 3
Aim sequence number	Sequence nur	nber of the aim
Learning start date	Start date of the programme	Start date of the aim
	16-18 yr olds: Not required	16-18 yr olds: Not required
Original learning start date	19-24 yr olds: Original start date if learner has returned after a break in learning	19-24 yr olds: Original start date if learner has returned after a break in learning
Learning planned end date	Planned end date of the programme	Planned end date of the aim
Funding model	16-18 yr ol	ds: code 25
r unuling model	19-24 yr ol	ds: code 35
Programme type	Code 24: 7	Гraineeship
Subcontracted or partnership UKPRN	Not required	UKPRN of subcontracted provider, i applicable
Delivery location postcode	Actual delivery location postcode	
Funding adjustment for prior learning	16-18 yr olds: Not required 19-24 yr olds: Percentage of the programme that is still to be delivered if learner has returned after a break in learning	16-18 yr olds: Not required 19-24 yr olds: Percentage of the aim that is still to be delivered if learner has returned after a break in learnin
Other funding adjustment	16-18 yr olds: Not required 19-24 yr olds: Not required unless requested by the ESFA	16-18 yr olds: Not required 19-24 yr olds: Not required unless requested by the ESFA
Employment outcome	16-18 yr olds: Not required 19-24 yr olds: Not applicable. Job outcome payments cannot be claimed against the single programme rate	16-18 yr olds: Not required 19-24 yr olds: Job outcome funding can be claimed for English, maths and flexible element learning aims where a learner has withdrawn from the aim to take up a job within the time period specified in the funding rules

Field name	Programme aim	Component aim	
Completion status	Relevant code		
Learning actual end date	Actual end date of the programme	Actual end date of the aim. For English and maths aims this may be after the end date of the programme aim	
Withdrawal reason	Relevant code if the learner has withdrawn from the programme	Relevant code if the learner has withdrawn from the aim	
Outcome	Code 8 when the programme is complete but the outcome is unknown Code 1 if the learner achieves the criteria for positive destination Code 2 if the learner does not achieve the criteria for positive destination	Code 1 if the learner achieves the aim Code 2 if the learner does not achieve the aim	
Achievement date	Must be completed for all programme aims with a status of 'Achieved'. The achievement date must be within 6 months of the Learning actual end date	Not required	
Outcome grade	Not required	Relevant code from Appendix Q, if applicable	

Table 19: Traineeships - Learning Delivery FAM fields

Description	FAM type	FAM code	Aim type
Source of funding	SOF	Code 105 or 107 as applicable	Programme aim and component aims (and core aim for 16-18 yr olds)
Full or co-funding indicator	FFI	16-18 yr olds: Not recorded 19-24 yr olds: As per the funding rules	Programme and component aims
Restart indicator	RES	16-18 yr olds: Not recorded 19-24 yr olds: Code 1 if applicable	Programme and component aims
Learning support funding	LSF	16-18 yr olds: Not recorded 19-24 yr olds: Relevant code if applicable	Programme aim, English/maths component aim only when programme aim has ended
Learning delivery monitoring	LDM	Relevant code if applicable	All aims where applicable
National Skills Academy indicator	NSA	Relevant code if applicable	Programme aim only
Percentage of online delivery	POD	16-18 yr olds: Not recorded 19-24 yr olds: Relevant code	Component aim only
Household situation	HHS	16-18 yr olds: Not recorded 19-24 yr olds: Relevant code	Programme aim only
Date applies from	Date LSF is effective from, if LSF is returned		Programme aim, English/maths component aim only when programme aim has ended
Date applies to	Date LSF is effective to, if LSF is returned		Programme aim, English/maths component aim only when programme aim has ended

Table 20: Work placement (recorded on the work experience aim)

Field name	Description
Work placement start date	Start date of the work placement
Work placement end date	End date of the work placement
Work placement hours	Total planned hours associated with the individual work placement
Work placement mode	Mode of the work placement, either internal or external
Work placement employer identifier	The employer identifier of the work placement

Destination and progression record

- 938. A Destination and Progression record must be recorded for all traineeship learners at the end of the programme, regardless of their achievement date.
- 939. Where you have been unable to contact a learner to obtain information about their destination, then code OTH3 should be recorded.

Field name	Description
Outcome type and code	Type of outcome recorded e.g. job, further learning, apprenticeship
Outcome start date	Start date of the outcome
Outcome end date	End date of the outcome if there is one
Outcome collection date	Date you collected the information from the learner

13.8 Apprenticeships

- 940. The tables below indicate the fields and codes that need to be completed on the ILR for apprenticeships started on or after 1 May 2017 (Funding model 36).
- 941. The codes given in the tables below are indicative only and apply to Funding model 36 apprenticeship programmes. You should be aware that there may be circumstances where an alternative code applies to a particular apprentice.
- 942. Some of the fields listed in the tables below are only required in certain circumstances.

Table 21: Apprenticeships - Learner record

Learner	LLDD and Health Problem
Learner reference number Learner reference number in previous year	LLDD and health problem category Primary LLDD and health problem
UKPRN in previous year	Learner FAM
Unique learner number	Education Health Care plan
Family name	National learner monitoring
Given names	Learner Employment Status
Date of birth	Employment status
Ethnicity	Date employment status applies
Sex	Employer identifier
LLDD and health problem	Employment Status Monitoring
National Insurance number	Self employment indicator
Prior attainment	Employment intensity indicator
Learner Contact	Length of unemployment
Postcode prior to enrolment	Length of employment
Current address line 1-4	Benefit status indicator
Current postcode	Previous education indicator
Telephone number	Small employer
Email address	Learning Delivery (see Table 22)
Learner contact preference	Learning Delivery FAM (see Table 23)
Restricted use indicator	Trailblazer apprenticeship financial
Preferred method of contact	record
	(see Table 24)

Table 22: Apprenticeships - Learning Delivery

Table 22. Apple nuceships - Learning Derivery			
Field name	Programme aim	Component aims	
Learning aim reference	ZPROG001	Valid LARS code	
Aim type	1	3	
Aim sequence number	Sequence number of aim		
Learning start date	Start date of programme	Start date of aim	
Original learning start date		ner has returned after a break	
Learning planned end date	Planned end date of	Planned end date of aim	
31	programme		
Funding model		36	
Programme type		for the apprenticeship:	
-9	Code Description		
		evel Apprenticeship	
		e-level Apprenticeship	
		enticeship – level 4	
		enticeship – level 4 enticeship – level 5	
	, 0 1.	enticeship – level 6	
		enticeship – level 7+	
	,	hip standard	
	20 Apprentices	mp standard	
Framework code	Valid LARS code (apprenticeship frameworks only)		
Apprenticeship pathway	Valid LARS code (apprentice		
Apprenticeship standard	Valid LARS code (apprentice		
code	vana Er ii Coodo (appromiso	omp dandards omy)	
Subcontracted or	Not required	Valid UKPRN of	
partnership UKPRN		subcontracted or	
1		partnership delivery	
		provider, if applicable	
Delivery location postcode	Actual delivery location	Actual delivery location	
,	postcode for the programme	postcode for the aim	
Funding adjustment for prior	Not required unless	Proportion of the English or	
learning	requested by the ESFA	maths aim still to be	
3		delivered, if applicable (e.g.	
		the learner has returned	
		after a break in learning)	
Other funding adjustment	Not required unless	Not required unless	
5 ,	requested by the ESFA	requested by the ESFA	
Completion status	Relevant code for the	Relevant code for the aim	
·	programme		
Learning actual end date	Actual end date of the	Actual end date of the aim	
G	programme / total one date of the		
Withdrawal reason	Relevant code if the learner	Relevant code if the learner	
	has withdrawn from the	has withdrawn from the aim	
	programme		
Outcome	Relevant code for the	Relevant code	
	outcome of the entire		
	programme		
Outcome grade	Not required	Relevant code from	
		Appendix Q	

Table 23: Apprenticeships - Learning Delivery Funding and Monitoring (FAM)

Description	FAM Type	FAM Code	Required for
Source of funding	SOF	105	Programme and component aims
Eligibility for enhanced apprenticeship funding	EEF	Relevant code, if applicable. Refer to 3.2.1: Eligibility for enhanced apprenticeship funding	Programme and component aims
Restart indicator	RES	Relevant code, if applicable	Programme and component aims
Learning support funding	LSF	Relevant code, if applicable	Programme and English/maths component aims
Learning delivery monitoring	LDM	Relevant code, if applicable	Programme and component aims
Special projects and pilots	SPP	Relevant code, if applicable	Programme and component aims
HE monitoring	HEM	Relevant code, if the Learning Delivery HE entity is returned	Programme and component aims
Apprenticeship contract type	ACT	Relevant code	Programme and English/maths component aims
Date applies from		Date LSF or ACT is effective from	Programme and English/maths component aims
Date applies to		Date LSF or ACT is effective to	Programme and English/maths component aims

Table 24: Apprenticeships - Trailblazer apprenticeship financial record (Programme aim only)

Field name	Definition	
Trailblazer financial type	Indicates the type of financial information being recorded: - TNP identified negotiated price records - PMR identifies payment records	
Trailblazer financial code	Identifies the type of TNP or PMR records	
Trailblazer financial record date	The date associated with the financial record	
Trailblazer financial amount	The amount of money recorded on the financial record. This is the actual amount in pounds (to the nearest whole pound) and is the amount excluding VAT.	

Trailblazer financial type	Trailblazer financial code	Description and use	Programme type required for
TNP	1	Total negotiated training cost	All frameworks and standards
TNP	2	Total negotiated assessment cost	Standards only (ProgType = 25)
TNP	3	Residual training cost	All frameworks and standards, if applicable
TNP	4	Residual assessment cost	Standards only (ProgType = 25), if applicable
PMR	1	Payment record of cash contribution paid to you by the employer for training costs	All frameworks and standards, as applicable
PMR	2	Payment record of cash contribution paid to you by the employer for end point assessment costs	Standards only (ProgType = 25), as applicable
PMR	3	Record of reimbursement by you to the employer for training or assessment costs	All frameworks and standards, as applicable

© Crown copyright 2018

You may re-use this information (excluding logos) free of charge in any format or medium, under the terms of the Open Government Licence.

To view this licence,

visit http://www.nationalarchives.gov.uk/doc/open-government-licence/ or e-mail:psi@nationalarchives.gsi.gov.uk.

Where we have identified any third party copyright information you will need to obtain permission from the copyright holders concerned.

This document is also available from our website: gov.uk/esfa.