

Study of Early Education and Development (SEED): Impact Study on Early Education Use and Child Outcomes up to Age Three

- **Research report**
- July 2017: revised November 2021
- Edward Melhuish, Julian Gardiner & Stephen Morris
- University of Oxford



Study of Early Education & Development



Acknowledgments

The authors wish to thank the families and children in the longitudinal study who gave their valuable time to contribute to the collection of the data for this report.

We would like to thank the SEED research teams at NatCen Social Research, 4Children (now Action for Children) and Frontier Economics for their contribution to the project. We are also grateful to Maura Lantrua, Max Stanford and colleagues at the Department for Education and to the SEED Advisory Board for comments and advice throughout the work.

Table of Contents

Executive Summary	8
Introduction	8
Method	9
Results	11
Conclusions	15
Chapter 1: Introduction	17
Background	17
Objectives of this report	21
Chapter 2: The SEED longitudinal study: Design and methodology	23
Research objectives	23
Measures	26
Chapter 3: Introducing funded early education from two years old for disadvantaged families – effects of policy change	29
Key findings	29
Introduction	29
Analytical approaches	31
Results	32
Chapter conclusions	34
Chapter 4: The relationship between early childhood education and care (ECEC) age two to three and children's cognitive and socio-emotional outcomes at age three	d 36
Key findings	36
Introduction	37
Methods	37
Analysis	38
Results	39

Chapter conclusions	50
Chapter 5: The effects of home environment on child outcomes	53
Key findings	53
Introduction	53
Measures	53
Results	54
Chapter conclusions	66
Chapter 6: Discussion and conclusions	68
Aims	68
Results and Discussion	68
Final conclusions	71
References	72

List of Tables

Table 1: Summary of the associations between children's time in early education andcare aged two to three and children's outcomes at age three
Table 2: Summary of the associations between home environment variables andchildren's outcomes at age three.14
Table 3: Breakdown of sample by cohort25
Table 4: Breakdown of sample by cohort and disadvantage group. 25
Table 5: Number of school terms of eligibility for funded early education at two years bydisadvantage group
Table 6: Mean hours/week use of formal early education between age two and age three(Wave 2)
Table 7: Percentage breakdown of ECEC use by age group and type (10 categories)38
Table 8: Summary of the associations between children's time (hours per week) in earlyeducation and care aged two to three and children's outcomes at age three
Table 9: Breakdown of sample by formal group ECEC usage aged two to three and ageat which formal group ECEC usage started.49
Table 10: Summary of the associations between home environment variables andchildren's outcomes at age three

List of Figures

Figure 1: Association of ECEC and Naming Vocabulary	.42
Figure 2: Association of ECEC and Emotional Symptoms	.43
Figure 3: Association of ECEC and Conduct Problems	.44
Figure 4: Association of ECEC and Peer Problems	.45
Figure 5: Association of ECEC and Prosocial Behaviour	.46
Figure 6: Association of ECEC and Behavioural Self-regulation	.47
Figure 7: Association of ECEC and Emotional Self-regulation	.48
Figure 8: Comparing effect sizes for Naming Vocabulary in terms of formal group, form individual and informal individual ECEC use aged two to three and home environment and demographic covariates.	
Figure 9: Comparing effect sizes for Picture Similarities in terms of home environment and demographic covariates	.57
Figure 10: Comparing effect sizes for Hyperactivity in terms of formal group, formal individual and informal individual ECEC use aged two to three and home environment and demographic covariates.	.58
Figure 11: Comparing effect sizes for Emotional Symptoms in terms of formal group, formal individual and informal individual ECEC use aged two to three and home environment and demographic covariates.	.59
Figure 12: Comparing effect sizes for Conduct Problems in terms of formal group, form individual and informal individual ECEC use aged two to three and home environment and demographic covariates.	
Figure 13: Comparing effect sizes for Peer Problems in terms of formal group, formal individual and informal individual ECEC use aged two to three and home environment and demographic covariates.	.61
Figure 14: Comparing effect sizes for Prosocial Behaviour in terms of formal group, formal individual and informal individual ECEC use aged two to three and home environment and demographic variables.	.62
Figure 15: Comparing effect sizes for Behavioural Self-regulation in terms of formal group, formal individual and informal individual ECEC use aged two to three and home environment and demographic variables.	

Figure 16: Comparing effect sizes for Emotional Self-regulation in terms of formal gro	up,
formal individual and informal individual ECEC use aged two to three and home	
environment and demographic variables.	64

Executive Summary

Introduction

Several studies have shown that good quality early years education can have a positive effect on the educational, cognitive, behavioural and social outcomes of children, in both the short and long term (Sylva et al., 2010; Melhuish et al., 2015). From September 2010 all three- and four-year-olds in England have been entitled to funded early education for 570 hours per year (commonly taken as 15 hours per week for 38 weeks of the year). More recently the Government expanded this entitlement to benefit two-year-old children living in the most disadvantaged households in England. From September 2013, two-year-old children living in households that were within the 20% most disadvantaged by household income became eligible for 15 hours of funded early education per week. This was extended in September 2014 to two-year-old children living in households within the 40% most disadvantaged by household income.

The Study of Early Education and Development (SEED)¹ is a major study designed to help the Department for Education (DfE) provide evidence on the effectiveness of early years education and to identify any short- and longer-term benefits from this investment. The study is being undertaken by a consortium including NatCen Social Research, the University of Oxford, Action for Children and Frontier Economics. This report is part of SEED, and focuses on the take-up of the early education offer for two-year-olds, and on exploring how early childhood education and care (ECEC) may be related to children's development at age three. SEED aims to study children longitudinally at age two, three, four, five and seven to seek information on how variation in ECEC experience may be associated with cognitive and socio-emotional development.

This report addresses two main objectives:

1.To explore the impact of introducing a policy of free early education for disadvantaged two-year-olds on take-up of early education for two- to three-year-old children, in the year following the introduction of the policy.

2.To study the associations between the amount of differing types of early childhood education and care (ECEC) and child development, as well as associations between child development and aspects of the home environment.

¹ Further information about the SEED study and reports published to date are available at <u>http://www.seed.natcen.ac.uk/</u>.

Method

Sample

The sample of families with a two-year-old child consisted of three groups varying in their level of family disadvantage²:

(1) Most disadvantaged group (from the 20% most disadvantaged families);

(2) Moderately disadvantaged group (from the 20-40% most disadvantaged families);

(3) Least disadvantaged (from the 60% least disadvantaged families).

These groups were sampled across six cohorts divided over six consecutive terms according to date of birth by the school term in which children became eligible for the two-year-old policy of 15 hours of funded early education per week. Eligibility varied for the three groups across the cohorts from one to three school terms. This variation was exploited to investigate how eligibility affected the take-up of early education.

In this report child development at three years of age is analysed for 4,583 children in the study for whom data were available for both Wave 1 and Wave 2 assessments.

Measures

Further details on the measures used in the study are available in Chapter 2.

ECEC

Children in the Study of Early Education and Development (SEED) may attend any form of ECEC, although only those settings referred to here as 'formal' are eligible for government funding. Settings classified in this report as 'group' based are those which are non-domestic, whilst those classified as 'individual' are in a domestic (e.g. home) setting. A three-way classification of ECEC was used for this report:

- 1. **Formal group** ECEC in a non-domestic setting and eligible for government funding (e.g. day nurseries, nursery classes or schools and playgroups)
- 2. **Formal individual** ECEC in a domestic setting and eligible for government funding (e.g. childminders)
- 3. **Informal individual** ECEC in a domestic setting and not eligible for government funding (e.g. friends, relatives, neighbours and nannies)

² More information is available in Chapter 2 and the accompanying Technical Report

Child Development

Cognitive development

Cognitive development was measured at a Wave two assessment with the child at age three.

- 1. Naming Vocabulary (verbal ability).
- 2. Picture Similarities (non-verbal ability).

Socio-emotional development

Socio-emotional development was measured through the child's childcare provider at Wave two (age three).

- 1. Prosocial Behaviour (e.g. shares toys, shows empathy)
- 2. Hyperactivity (e.g. restless, fidgets, easily distracted)
- 3. Emotional Symptoms (e.g. worries, unhappy, nervous)
- 4. Conduct Problems (e.g. loses temper, aggressive, takes other children's things)
- 5. Peer Problems (e.g. often alone, poor sociability)
- 6. Behavioural Self-regulation (e.g. thinks before acting, persistent)
- 7. Emotional Self-regulation (e.g. even mood, not impulsive, calm)
- 8. Co-operation (e.g. calm, plays easily with others, waits turn).

Home environment measures

Home environment was measured at the Wave 1 assessment when the children were aged two to three.³

- 1. Home Learning Environment
- 2. Household CHAOS
- 3. Parent's Psychological Distress score
- 4. Limit Setting score
- 5. Parent/child Closeness score
- 6. Parent/child Conflict score

Demographic measures

Demographics were measured at the Wave 1 assessment when the children were aged two to three.

- 1. Child's sex
- 2. Child's ethnic group
- 3. Child's birth weight
- 4. Child's birth order
- 5. Maternal age at birth of child

 $^{^{3}}$ The age range was 2.06 to 3.27, with a mean of 2.52.

- 6. Number of siblings living in the same household as child
- 7. Whether child is living in a couple or lone parent household
- 8. Whether child is living in a workless or working household
- 9. Household income
- 10. Area deprivation (Index of multiple deprivation, IMD)
- 11. SEED disadvantage group
- 12. Type of accommodation tenure
- 13. Mother's highest academic qualification
- 14. Highest parental socio-economic status

The analyses do not consider the quality of ECEC, which will be dealt with in a subsequent SEED report.

Results

The Impact of funded early education on early childhood education and care (ECEC) use

Against a background of a general increase over time in ECEC use by all types of families with all levels of disadvantage, there was limited evidence of increased use of funded ECEC for disadvantaged two-year-olds between the ages of two and three years in response to the introduction of the policy of 15 hours of free early education in the year following its introduction.

Three possible explanations for these findings are:

- This evaluation of the use of early education by two-year-olds occurred too soon after the introduction of the policy. Parents (and services) needed more time to adapt for any change in use to be evident. This interpretation is supported by census data which demonstrates that take-up for funded ECEC among eligible families was 58% in January 2015, increasing to 68% in January 2016, and 71% in January 2017 (DfE, 2017a).
- 2. Practice differed markedly amongst local authorities. While the analysis did not find Government Office Regional differences, there may well have been differences at the sub-regional and local authority level. In some local authorities parents were funded to receive early education for two-year-olds in advance of the policy introduction; conversely in some areas parents were unable to take-up funded ECEC due to a lack of supply. Additionally, it appeared that local authorities varied in the efficiency of their strategies for informing parents of their eligibility for funded ECEC and hence parents may not immediately have known of their eligibility. This reflects that it took some time for local authorities to adjust to the new policy.
- 3. The results accurately reflect a lack of demand for funded ECEC by parents of twoyear-olds eligible for the policy, and those parents in these most and moderately

disadvantaged groups who are inclined to use early education for two-year-olds would do so regardless of whether it was funded or not.

Are variations in ECEC use associated with variations in child development?

When controlling for home environment and demographic factors, the amount of ECEC received between ages two and three years was associated with differences in cognitive and socio-emotional outcomes at age three years (see Table 1). Beneficial outcomes across all three levels of disadvantage studied suggest that ECEC use has a positive benefit regardless of a child's household income disadvantage level. Although, given the lower starting point among disadvantaged children (Speight et al., 2015), and reduced likelihood to take up childcare (Speight et al., 2010a) ECEC may be of particular importance for this group. Positive impacts were observed for both formal and informal ECEC settings:

- Cognitive development in the form of higher verbal ability was associated with use of both formal (e.g. childminders) and informal (e.g. relatives) individual ECEC.
- Socio-emotional development was associated with use of formal ECEC. Specifically, formal group ECEC (e.g. nurseries, playgroups) was associated with more Prosocial Behaviour and fewer Emotional Symptoms and Peer Problems, while formal individual ECEC (e.g. childminders) was associated with higher levels of behavioural Self-regulation.
- Formal group ECEC use was also associated with poorer socio-emotional outcomes on Conduct Problems and Emotional Self-regulation. However further sub-group analysis indicated that poorer outcomes were not identified among children attending 35 hours or less per week and only present among children with greater than 35 hours per week of group ECEC use. This was a small group of just 149 children, who made up 3.25% of the sample. Over half of these children (57%) had started formal group ECEC in their first year, compared with 11% of children who participated in 35 hours or less per week of group ECEC use. This combination of particularly high formal group ECEC use aged two to three and an early start in formal group ECEC may explain these poorer child outcomes at age three. It should also be noted however that these high formal group ECEC use children.

Table 1: Summary of the associations between children's time in early education and care aged two to three and children's outcomes at age three.

	Type of early education and care (ECEC)			
	Form	Informal		
Child outcome			ECEC	
China Gateonie	Group	Childminders	Friends,	
			relatives and	
			nannies	
Cognitive development				
Naming Vocabulary (verbal)		+	+	
Picture Similarities (non-verbal)				
Socio-emotional problems				
Hyperactivity				
Emotional Symptoms	+			
Conduct Problems	_‡	_‡		
Peer Problems	+			
Socio-emotional strengths				
Prosocial Behaviour	+			
Behavioural Self-regulation		+		
Emotional Self-regulation	_‡			
Co-operation				

Sample size = 4,583

+ indicates a <u>beneficial</u> association between time in ECEC and an outcome (i.e. higher cognitive score; more favourable socio-emotional outcomes).

- indicates a <u>detrimental</u> association between time in ECEC and an outcome (i.e. lower cognitive score; less favourable socio-emotional outcomes).

Where a cell is empty (blank) there was no statistically significant association.

⁺ In later subgroup analysis, these negative associations were found to be significant only for children with high formal group ECEC use classed as greater than 35 hours per week in term time (3.25% of the sample).

Are variations in the home environment associated with variations in child development?

Several cognitive and socio-emotional outcomes at age three were associated with variations in the home environment when controlling for demographic factors and type of ECEC use, (see Table 2):

- A higher Home Learning Environment (HLE) score was associated with higher verbal and non-verbal ability and better outcomes for Prosocial Behaviour and Behavioural Self-regulation measures.
- More household disorder (CHAOS scale) was associated with less Prosocial Behaviour and Co-operation.
- Higher parent Psychological Distress was associated with poorer verbal ability.
- A higher Limit Setting score was associated with higher verbal and non-verbal ability and with fewer Emotional Symptoms and Peer Problems and better

Prosocial Behaviour and Behavioural Self-regulation, although was also associated with higher Conduct Problems.

- Higher Parent/child Closeness was associated with higher verbal ability, and more Prosocial Behaviour as well as lower Hyperactivity and Peer Problems scores.
- Higher Parent/child Conflict was associated with lower verbal ability, in addition to higher levels of Hyperactivity, Peer Problems and Conduct problems as well as less Emotional Self-regulation.

Table 2: Summary of the associations between home environment variables and children'soutcomes at age three.

	Home environment variables					
Child outcome	Home Learning Environm ent	Househ old CHAOS	Parent's psycho- logical distress	Limit Setting scale	Parent/ child Closene ss	Parent/ child Conflict
Cognitive development	nt					
Naming Vocabulary	+		—	+	+	-
Picture Similarities	+			+		
Socio-emotional prob	lems					
Hyperactivity					+	-
Emotional Symptoms				+		
Conduct Problems				-		-
Peer Problems				+	+	-
Socio-emotional stren	ngths					
Prosocial Behaviour	+	-		+	+	
Behavioural Self- regulation	+			+		
Emotional Self- regulation						-
Co-operation		—				

Sample size = 4,583

+ indicates a <u>beneficial</u> association between a home environment variable and an outcome (i.e. higher cognitive score; more favourable socio-emotional outcomes)

- indicates a <u>detrimental</u> association between a home environment variable and an outcome (i.e. lower cognitive score; less favourable socio-emotional outcomes)

Where a cell is empty (blank) there was no statistically significant association.

Interactions between ECEC and HLE

Similar sized effects were observed across ECEC and home environment factors suggesting a similar level of association between these factors and child outcomes. Analysis also found that the beneficial effects of ECEC use and of a rich Home Learning Environment (HLE) are largely independent of each other. A positive association between formal individual ECEC (childminders) use and non-verbal ability (Picture

Similarities) was only found for children with low HLE scores. In all other cases there was no interaction between the effects of ECEC use and those of HLE scores. This indicates that, in most instances, even children having very rich home environments still stand to benefit from spending time in ECEC.

Conclusions

Overall, the results within the SEED sample did not offer clear evidence of the introduction of the policy of free early education for disadvantaged two-year-olds affecting the take-up of early education by the intended families in the year following its introduction. However, subsequent census data from later years (DfE, 2017a) has demonstrated that take-up did increase after a lag. This would indicate that a longer-term perspective of the effects of policy is warranted.

This study found that individual ECEC use, whether formal ECEC with childminders or informal ECEC with friends, relatives, neighbours and nannies, was associated with cognitive language development at age three. In addition, individual formal ECEC use was associated with improvements in the socio-emotional measure Behavioural Self-regulation.

Formal group ECEC use with day nurseries, nursery classes or schools and playgroups was also associated with benefits for several aspects of socio-emotional development, with fewer Emotional Symptoms, more Prosocial Behaviour and fewer Peer Problems.

These results correspond in part with previous research⁴ that has frequently found beneficial effects associated with more time in formal group ECEC for aspects of socioemotional development, such as Peer Problems, Prosocial Behaviour and Selfregulation.

Associations between ECEC and child development were identified across all of the SEED sample, suggesting that use of ECEC has a positive benefit on cognitive and socio-emotional outcomes at age three regardless of a child's family disadvantage level.

The study also found that several cognitive and socio-emotional outcomes at age three were significantly associated with variations in the home environment, including the quality of the parent/child relationship. It found that that the advantages of a rich Home Learning Environment and the beneficial effects of time in ECEC are largely independent, suggesting that even children with the most positive home learning environments still stand to benefit from spending time in ECEC.

⁴ This research is reviewed comprehensively in Melhuish et al. (2015).

It remains to be seen whether and how associations with child development of ECEC use and the home environment change over time. These issues will be considered in later reports using data collected as part of the longitudinal studying of the children from the Study of Early Education and Development (SEED).

Chapter 1: Introduction

Background

Internationally, the number of children attending non-parental childcare and education services before school entry has been increasing since the 1960s, and in developed countries some preschool education or care is the norm for most children.

'Today's rising generation in the countries of the OECD is the first in which a majority are spending a large part of their early childhoods not in their own families but in some form of childcare' (UNICEF Innocenti Research Centre, 2008:3).

The terms 'day care', 'child care' and 'early childhood education and care' (ECEC) have all been used to refer to non-parental childcare and early education occurring before school. This includes relatives, childminders, and group or centre-based childcare and early education. The Organisation for Economic Co-operation and Development (OECD) and the European Commission have adopted the term 'early childhood education and care' (ECEC) in their publications to encompass all these forms of childcare and early education. Sometimes ECEC has an explicit educational component (e.g., nursery schools) and sometimes not. However, in that all experience can potentially be educational, this distinction is not clear-cut.

ECEC has the potential to benefit families as well as children. It can enable parents to work, re-enter the labour market, undergo training to improve employability and work more hours. Thus, it can play a role in improving family income, reducing welfare dependency and poverty, and improving social mobility for families – and later for the children themselves. Also, ECEC provision may have implications for fertility rates and is embedded in a broader context of educational and family policies (e.g., European Commission, Directorate-general for Education, Youth, Sport and Culture, 2014). Rates and type of ECEC use, and the content and quality of ECEC differ by child age and socio-political context. For instance, on average across OECD countries, 67 per cent of three-year-olds, and 94 per cent of five-year-olds were enrolled in paid ECEC of some form in 2011 (see www.oecd.org). In England in 2016, over 95 per cent of three- and four-year-olds received some government-funded ECEC (DfE, 2016). For children under three years of age, amongst OECD countries, ECEC use varies greatly, from ten per cent and lower in some countries (e.g., Czech Republic and Poland) to around 60 per cent in Scandinavian countries, with the OECD average being 33 per cent (OECD 2016).

ECEC and child development

A great deal is already known about the benefits of early years education in terms of benefits for educational, cognitive, behavioural and social outcomes of children, both in the short and long term (e.g., Melhuish, 2004; Smith et al., 2009; Sylva et al., 2004, 2010). There is good evidence that early education has a considerable influence on

school readiness, long-term school attainment and lifelong outcomes. Early education can have the greatest impact on children from disadvantaged families and is crucial in narrowing the gap in development and attainment between groups of children. Attending high quality early years education helps prepare young children to be 'school ready' and more able to learn when they start school (Becker, 2011), which is important as a foundation for a successful educational career and long-term life outcomes. However, children from disadvantaged families are less likely to attend early years settings (Speight et al., 2010a), even for provision that is funded by the Government (Speight et al., 2010b).

Child development is affected by the whole range of children's experiences, particularly in the early years, and ECEC constitutes a substantial part of young children's experiences. Also, as children enter school, experiences in the ECEC environment will influence longer-term outcomes (e.g., Sylva et al., 2010). Not only do ECEC experiences play an important role in promoting child well-being, but some background factors are also important. The relevant factors do not function alone, but interact with each other. Hence the potential effects of ECEC experience may be partly moderated by family factors, such as disadvantage and parenting.

Early childhood education and care (ECEC) has been used as an intervention strategy to improve the lives and development of specific groups, particularly children living in disadvantaged households. Children from disadvantaged/impoverished family backgrounds often experience particular difficulties at school. They enter school with fewer academic skills than their more advantaged peers, and they often lag behind in their cognitive development during the later school years (Stipek & Ryan, 1997; Sylva et al., 2012). More than 40 years of research have shown that good quality preschool experiences benefit children from impoverished environments and help prepare them for school entry (see, for example, reviews by Barnett, 1995; Brooks-Gunn, 2003; Heckman, 2006; Melhuish, 2004; Yoshikawa at al, 2013).

For children from disadvantaged home backgrounds, the evidence on ECEC in the first three years indicates that high-quality ECEC can produce benefits for cognitive, language and social development (e.g., Ramey et al., 2000). With regard to provision for three years onwards, disadvantaged children benefit particularly from high-quality early education provision (e.g., Muennig, Schweinhart, Montie, Neidell, 2009; Reynolds et al., 2011). Also children benefit more in socially mixed groups rather than in homogeneously disadvantaged groups (Melhuish et al., 2008a). Some interventions have shown improvements in cognitive development, but such benefits may not persist throughout children's school careers. This may be because subsequent poor school experiences for disadvantaged children overcome earlier benefits from high-quality ECEC experience (Barnett, 1995; Karoly et al., 1998).

ECEC interventions also boost children's confidence and social skills, which provides a better foundation for success at school (and subsequently in the workplace). Reviews of

the research often infer that it is the social skills and higher motivation that lead to lower levels of special education and school failure, and higher educational achievement in children exposed to early childhood development programmes (e.g., Oden et al., 1996). However there is clear evidence that cognitive, language and academic skills can also be enhanced by ECEC experience (e.g., Lee, Brooks-Gunn, and Schnur 1988) and these are likely to play a role in the later educational, social and economic success that is often found for well-implemented ECEC interventions. Studies into adulthood have indicated that this educational success is likely to be followed by increased success in employment, social integration and sometimes reduced criminality (e.g., Barnett, 2011; Muennig, Schweinhart, Montie, and Neidell, 2009). The greatest improvements appear to occur for problems that are endemic for particular disadvantaged groups, where there is greatest opportunity for improvement, e.g., behaviour problems, criminality and lack of educational achievement.

For children from the general population, the evidence on ECEC in the first three years indicates that high-quality ECEC benefits children's cognitive, language and social development in both the short- and long-term (Melhuish et al., 1990, NICHD, 2000). There has been some evidence that high levels of childcare, particularly group care in the first two years, may elevate the risk for developing antisocial behaviour (Belsky, et al., 2007; Eryigit-Madzwamuse & Barnes, 2013). However subsequent research indicates that this may be related to high levels of poor quality care, particularly in group care and in the first two years (Melhuish et al., 2015).

For provision for three years onwards, the evidence is consistent that preschool provision is beneficial to educational and social development for the whole population (e.g., Sylva et al., 2010). An example of the multi-national nature of positive ECEC effects is provided by an OECD (2011) report on PISA results, reporting that 15-year-olds who had attended some pre-primary education outperformed students who had not by about a year of achievement. Studies have indicated that the benefits are greater for high-quality provision. Some evidence showed that part-time provision produced equivalent effects to full-time provision for the general population (Sylva et al., 2004). Also there is evidence that a starting age from two years of age onwards was most effective for preschool education (Sammons et al., 2002).

Recent UK policy and ECEC

Since the late 1990s, policy for early childhood education and care (ECEC) in the UK has developed rapidly. Following the evidence from the Effective Pre-school, Primary and Secondary Education (EPPSE) study of the positive effects of ECEC upon children's development (Sylva et al., 2004), the government implemented policies to provide a free part-time early education place (12.5 hours per week for 38 weeks of the year) for every child from their third birthday until the start of school; this policy came into effect in 2004. From September 2010 all three- and four-year-olds in the England have been entitled to funded early education for 570 hours per year (commonly taken as 15 hours per week for

38 weeks of the year). This was followed up in 2013 with an extension of this offer to children from two years of age for the 20% most income disadvantaged, and to the 40% most income disadvantaged from 2014. This measure was taken to increase the life chances of children from disadvantaged families following EPPSE evidence (Sammons et al., 2002; Sylva et al., 2010) that ECEC could be beneficial from two years of age upwards. These policy changes have been motivated by the desire to improve early child development and school readiness and to enable and encourage parents to undertake paid employment. These developments have been underpinned by measures to raise the quality and availability of provision to provide support for the development of the quality of the workforce. Financial support for early education has included reimbursement of early education expenses in tax credits and childcare vouchers (to be replaced by Tax Free Childcare in 2017).

There is a forthcoming extension of free provision, '30 hours free childcare', for threeand four-year-old children from 15 to 30 hours each week (for 38 weeks of the year) for working parents in September 2017.⁵

It should be noted that SEED commenced before the Childcare Act 2016 and was not designed to study the forthcoming 30 hours free childcare policy. When this policy is introduced in September 2017 the children within the SEED sample will be of school age and therefore ineligible for 30 hours free childcare. As such, the impact of 30 hours of free childcare policy will not be directly addressed by this report.

Study of Early Education and Development (SEED)

The Study of Early Education and Development (SEED), is a major eight year study commissioned by the Department for Education to explore how early education can give children the best start in life and the factors that are important for the delivery of high quality provision.⁶ The study is being undertaken by a consortium including NatCen Social Research, the University of Oxford, Action for Children and Frontier Economics.

The aim of SEED overall is to provide a robust evidence base to inform policy development to improve children's readiness for school by:

- Giving evidence of the potential impact of current early years provision on children's outcomes and providing a basis for the longitudinal assessment of any impact on later attainment.
- Assessing the role and influence of the quality of early childhood education and care (ECEC) provision on children's outcomes.

⁵ For further information please see the Childcare Act, 2016, available at: <u>http://www.legislation.gov.uk/ukpga/2016/5/enacted</u>

⁶ Further information about the SEED study and reports published to date are available at <u>http://www.seed.natcen.ac.uk/</u>.

- Assessing the overall value for money of early childhood education and care (ECEC) and the relative value for money associated with different types of early childhood education and care (e.g., private, voluntary, local authority) and the quality of ECEC provision.
- Exploring how the Home Learning Environment may interact with early education use (age two-to three years) in affecting children's outcomes.

To address these aims, SEED has several inter-related research strands:

- A longitudinal survey that initially included 5,642 families with preschool children from the age of two years to the end of Key Stage 1 (age 7 years).
- Around 1,000 visits to early years group settings and to around 100 childminders to study the quality, characteristics and process of provision.
- Case studies of good practice in early years settings.
- A value for money study involving the collection of cost data from 166 early years settings.
- Qualitative studies of childminders and of early education provision for children with special educational needs and/or disabilities (SEND).
- A study of experiences of the Early Years Pupil Premium (EYPP).

Objectives of this report

This report is the first output from the longitudinal study, and has two main objectives:

- 1. To explore the impact of introducing a policy of free early education for disadvantaged two-year-olds on take-up of early education, between two and three years of age, in the year following introduction of the policy.
- 2. To study the associations between the amount of differing types of early childhood education and care (ECEC) and child development, as well as associations with aspects of parenting.

The remainder of this report is structured in the following way:

- Chapter 2 deals with the research design and methodology of the longitudinal study.
- Chapter 3 deals with analyses that attempted to answer the question "Was there any change in the take-up of early education by families with a two-year-old, as an immediate consequence of the policy change?"
- Chapter 4 deals with analyses of possible associations between the use of early childhood education and care (ECEC) from two to three years of age and child cognitive and socio-emotional outcomes at age three years, having controlled for a range of demographic, parenting and home environment variables.
- Chapter 5 uses analyses described in chapter 4 to examine the associations of parenting and home environment with child cognitive and socio-emotional outcomes at age three years.

• Chapter 6 draws the findings of the report together and discusses the results in relation to other UK and international research.

Chapter 2: The SEED longitudinal study: Design and methodology

This section describes the main elements of the SEED longitudinal study design including details on the sample used within this report. A more detailed account of the methods is given in the Technical Report accompanying this report. This study within SEED uses a longitudinal, multi-cohort, sample survey research design. The design is pragmatic, in that several different objectives need to be achieved and some practical constraints affect the timing of sample selection and the sample size.

Research objectives

The design of the SEED longitudinal study was complex as it was required to meet two separate objectives:

1. To provide a sample capable of exploring the impact on take-up of early education of the introduction of the policy of free early education for disadvantaged two-year-olds, in the year following the introduction of the policy.

2. To provide a sample of sufficient size to enable the study of factors affecting development and behaviour during the early years among a representative sample of children. The focus was on effects of early childhood education and care (ECEC), in particular ECEC between two and three years of age, on cognitive and socio-emotional development. Other factors involved were parenting including the Home Learning Environment, household disorder, parental distress, parent/child relationship and parental limit setting, as well as family demographics.

The quality of childcare settings is also being measured as part of SEED however findings are due to be reported in a subsequent SEED report.

Sample selection

A three-stage clustered sample design was implemented for this study, with sample members selected from Child Benefit records (Speight et al. 2015). In the first stage postcode districts were designated primary sampling units (PSUs). As the second stage groups of postal sectors were identified within each PSU and designated Secondary Sampling Units (SSUs). Finally, eligible families with children of the relevant age were selected for interview within each SSU. This approach was adopted in order to generate a highly clustered sample of children and also a sample of childcare settings within the SSUs that the sampled children were likely to use.

The sample was selected so that children were chosen from three groups varying in level of disadvantage to match as close as possible the policy eligibility criteria:

- 1. Most disadvantaged 20% who had a parent in receipt of one of:⁷
 - Income-based Jobseeker's Allowance (JSA-IB);
 - Income-related Employment Support Allowance (ESA-IR);
 - Income Support (IS);
 - Guaranteed element of the State Pension Credit (PC with Guarantee Credit);
 - Child Tax Credit only (not in receipt of an accompanying Working Tax Credit award) with household gross earnings of less than £16,190.
- 2. Moderately disadvantaged 20-40% who had a parent in receipt of Working Tax Credits with household gross earnings of less than £16,190.⁸
- 3. Least disadvantaged 60% who had parents not in receipt of any of the qualifying benefits or tax credits.

Longitudinal study

Information was/will be collected from families at four time periods:

- Wave 1 (baseline) when the target child is about two years old
- Wave 2 when the child is about three years old
- Wave 3 when the child is about four years old
- Wave 4 when the child is about five years old

In total, 5,642 families were seen in the baseline survey. The sample for the analyses in this report consists of 4,583 of these families, for whom data were available from both Wave 1 and Wave 2. Some degree of family dropout from follow-up assessments in this type of longitudinal research is to be expected, and the follow-up rate of 81% would be considered acceptable.

⁷ From September 2013, the eligibility criteria included two-year-olds who met any one of the following criteria: (i) All two-year-olds who are looked after by their local authority; (ii) Two-year-olds whose family receives one of the following are also eligible: income support; income-based Jobseeker's Allowance (JSA); income-related Employment and Support Allowance (ESA); support through part 6 of the Immigration and Asylum Act; the guaranteed element of State Pension Credit; Child Tax Credit (but not Working Tax Credit) and have an annual income not over £16,190; the Working Tax Credit 4-week run on (the payment received when claimants stop qualifying for Working Tax Credit) or Universal Credit.
⁸ From September 2014, the eligibility criteria included two-year-olds who met any one of the following criteria:; if their families receive Working Tax credits and have annual gross earnings of no more than £16,190 per year; if they have a current statement of special educational needs (SEN) or an education, health and care plan; if they attract Disability Living Allowance; if they are looked after by their local authority; or if they have left care through special guardianship or through an adoption or child arrangements order. To note these eligibility criteria were also used for free school meals.

Cohort and disadvantage groups

The sample consists of six cohorts divided according to date of birth by the school term in which children became eligible for funded early education from two to three years of age (see Table 3).

Cohort	Dates of birth	Ν	%
1	Sep-Dec 2010	803	17.5%
2	Jan-Mar 2011	814	17.8%
3	Apr-Aug 2011	784	17.1%
4	Sep-Dec 2011	815	17.8%
5	Jan-Mar 2012	727	15.9%
6	Apr-Aug 2012	640	14.0%
Total		4583	100.0%

Table 3: Breakdown of sample by cohort.

These six cohorts can be considered in terms of level of disadvantage as in Table 4.

	Dotoo of	Disadvantage group			
Cohort	Dates of birth	20% Most disadvantaged	>20-40% Moderately disadvantaged	60% Least disadvantaged	Total
1	Sep-Dec 2010	170 (21.2%)	304 (37.9%)	329 (41.0%)	803
2	Jan-Mar 2011	186 (22.9%)	297 (36.5%)	331 (40.7%)	814
3	Apr-Aug 2011	179 (22.8%)	307 (39.2%)	298 (38.0%)	784
4	Sep-Dec 2011	247 (30.3%)	277 (34.0%)	291 (35.7%)	815
5	Jan-Mar 2012	220 (30.3%)	241 (33.1%)	266 (36.6%)	727
6	Apr-Aug 2012	208 (32.5%)	199 (31.1%)	233 (36.4%)	640
Total		1210 (26.4%)	1625 (35.5%)	1748 (38.1%)	4583

Table 4: Breakdown of sample by cohort and disadvantage group.

Eligibility for funded early education

Eligibility for funded early education changed as the new policy was rolled out. The government funding of 15 hours per week of early education over the 38 annual weeks of the school terms for children aged two to three years of age was initially available in September 2013 for the most disadvantaged, and in September 2014 for the moderately disadvantaged. This gives variation in the number of terms that the provision was available for the different disadvantage groups, shown in Table 5.

 Table 5: Number of school terms of eligibility for funded early education at two years by disadvantage group.

Cohort	Dates of birth	Eligibility for funded early education by group			
		1. 20% Most	2. >20-40%	3. 60% Least	
		disadvantaged	Moderately	disadvantaged	
			disadvantaged		
1	Sep-Dec 2010	1 term	None	None	
2	Jan-Mar 2011	2 terms	None	None	
3	Apr-Aug 2011	3 terms	None	None	
4	Sep-Dec 2011	3 terms	1 term	None	
5	Jan-Mar 2012	3 terms	2 terms	None	
6	Apr-Aug 2012	3 terms	3 terms	None	

ECEC use

Early childhood education and care (ECEC) in England is of various types including:

- 1. Childminder
- 2. Nursery school
- 3. Nursery class attached to a primary/infant school
- 4. Private day nursery
- 5. Local Authority day nursery
- 6. Pre-school or playgroup
- 7. SEN day school, nursery or unit.
- 8. Relative, friend or neighbour
- 9. Nanny or au pair
- 10. Other early education

Children in the Study of Early Education and Development (SEED) may attend any form of ECEC, although only the first seven are eligible for government funding.

A three-way classification of ECEC was used for this report:

- 1. "Formal group" ECEC with day nurseries, nursery classes or schools and playgroups that is eligible for government funding.
- 2. "Formal individual" ECEC with childminders that is eligible for government funding.
- 3. "Informal individual" ECEC with friends, relatives, neighbours and nannies that is not eligible for government funding.

Measures

The Wave 1 and 2 surveys when the children were two and three years of age collected information on a range of family and child measures.

Home Environment Measures

These measures were assessed at the Wave 1 interview carried out with parents when the children were aged two and three.⁹

- 1. Home Learning Environment (HLE) index (i.e. home activities that allow learning opportunities for the child; e.g., child read to, taken to library, painting/drawing, play with letters/numbers, songs/rhymes; Melhuish et al. 2001; 2008a)
- Household Disorder (CHAOS scale including confusion, hubbub and disorder scale), adapted from Matheny et al. 1995 by NESS (2005) and Melhuish et al. (2008b)
- 3. Parent's Psychological Distress (using the Kessler scale)
- 4. Limit Setting (i.e. how often parents set limits when a child is naughty)
- 5. Parent/child Closeness (i.e. affectionate bond, child seeks comfort, child shares feelings), adapted from Pianta 2001 by NESS (2005) and Melhuish et al. (2008b)
- 6. Parent/child Conflict (i.e. parent-child struggles, child easily angry with parent), adapted from Pianta 2001 by NESS (2005) and Melhuish et al. (2008b)

Demographic Measures

These measures were also assessed at the Wave 1 interview carried out with parents when the children were aged two and three.

- 1. Child's gender
- 2. Child's ethnic group
- 3. Child's birth weight
- 4. Child's birth order
- 5. Maternal age at birth of child
- 6. Number of siblings living in the same household as child
- 7. Whether child is living in a couple or lone parent household
- 8. Whether child is living in a workless or working household
- 9. Household income
- 10. Area Deprivation (Index of multiple deprivation, IMD)
- 11. SEED disadvantage group
- 12. Type of accommodation tenure
- 13. Mother's highest academic qualification
- 14. Highest parental socio-economic status

Child development

Child development was measured at age three (Wave 2). Aspects of cognitive development and socio-emotional development were chosen based on validity of

⁹ The age range was 2.06 to 3.27, with a mean of 2.52.

measurement, their use in similar studies of this kind)¹⁰ and potential importance for longer-term outcomes.

Cognitive development

- British Ability Scales (BAS) (standardised child assessment, age adjusted) (Elliot, Smith, & McCulloch, 2011)
 - 1. Naming Vocabulary (verbal ability).
 - 2. Picture Similarities (non-verbal ability).

Socio-emotional development

When children were aged over three years old, and hence when all the sample were eligible for free early education, a socio-emotional assessment was carried out by an ECEC provider. This consisted of eight socio-emotional measures which could be used as child outcome variables; five from the Strength and Difficulties Questionnaire (SDQ) and three additional, related scales.

The SDQ provides measures of four negative aspects of socio-emotional development and one measure of a positive aspect of socio-emotional development. To balance the measures, three extra scales of positive aspects of socio-emotional development were added. This strategy was followed by the Millennium Cohort study (2010) and the National Evaluation of Sure Start (Melhuish et al., 2008). The eight socio-emotional measures were:

- Strengths and Difficulties Questionnaire (SDQ, Goodman 1997) (reported by ECEC provider)¹¹
 - 1. Prosocial Behaviour (e.g., includes child sharing, showing empathy)
 - 2. Hyperactivity Scale (e.g., restless, fidgets, easily distracted)
 - 3. Emotional Symptoms (e.g., worries, unhappy, nervous)
 - 4. Conduct Problems (e.g., loses temper, aggressive, takes other children's things)
 - 5. Peer Problems (e.g., often alone, poor sociability)
- Additional items (NESS, 2005) (reported by ECEC provider)
 - 6. Behavioural Self-regulation (e.g., thinks before acting, persistent, chooses own activities)
 - 7. Emotional Self-regulation (e.g., even mood, not impulsive, calm)
 - 8. Co-operation (e.g., calm, plays easily with others, waits turn)

¹⁰ For example, the Effective Pre-school, Primary and Secondary Education (EPPSE) study (Sylva et al., 2004), Millennium Cohort Study, 2010; the National Evaluation of Sure Start (Melhuish et al., 2008).

¹¹ Analysis for parent reported socio-emotional outcomes is presented in the appendix of the Technical Report

Chapter 3: Introducing funded early education from two years old for disadvantaged families – effects of policy change

Key findings

- In the year immediately following the introduction of funded early education for the 20% most disadvantaged two-year-olds and for the 20% to 40% moderately disadvantaged there was no clear evidence of an increase in the take-up of early education in these disadvantaged groups. There is therefore no strong evidence of the effect of the policy on take-up in the first year following its introduction.
- There was an indication of some increase in the take-up of early education for the cohort of the moderately disadvantaged group who were eligible for three terms of funded early education as compared with the cohort eligible for two terms of funded early education. This increase was 4.7 hours per week.
- The absence of clear evidence of an increase in the use of early education in the first year after the introduction of funded childcare for disadvantaged two-year-olds may indicate that local authorities and families needed time to adjust to the new policy. Subsequent census data from later years (DfE, 2017a) indicate that there is now an increased use of early education for eligible two-year-olds. It is worth noting that other studies have also found that it can take several years for the effect of a policy change to be evident.

Introduction

This chapter provides an overview of findings from an analysis of the effects of two policy changes on take-up of ECEC. Prior to these changes, funded support was available universally from the term after a child's third birthday.

1. From September 2013 funding became available for 15 hours per week of ECEC for two year old children from the 20% 'most disadvantaged' families.¹²

¹² From September 2013, the eligibility criteria included two-year-olds who met any one of the following criteria: (i) All two-year-olds who are looked after by their local authority; (ii) Two-year-olds whose family receives one of the following are also eligible: income support; income-based Jobseeker's Allowance (JSA); income-related Employment and Support Allowance (ESA); support through part 6 of the Immigration and Asylum Act; the guaranteed element of State Pension Credit; Child Tax Credit (but not Working Tax Credit) and have an annual income not over £16,190; the Working Tax Credit 4-week run on (the payment received when claimants stop qualifying for Working Tax Credit) or Universal Credit.

 From September 2014 the funded support for 15 hours of early education from the term after a child turned two was extended to families from the 20% to 40% 'moderately disadvantaged' families.¹³

Details on these groups can be found in Chapter 2.

The analyses in this chapter consider the effect of these policy changes, focussing on the impact of eligibility for funded childcare from age two on ECEC use between age two and the term after their third birthday, captured in the Wave 2 survey.

Changes in early childhood education and care (ECEC) use over time

Mean weekly ECEC use broken down by cohort and disadvantage group is shown in Table 6.

		D			
Cohort	Date of birth	1. Most	2. Moderately	3. Least	All children
		disadvantaged	disadvantaged	disadvantaged	
1	Sep-Dec 2010	8.7	11.9	12.3	11.4
2	Jan-Mar 2011	8.7	10.4	11.5	10.5
3	Apr-Aug 2011	11.5	12.8	13.3	12.7
4	Sep-Dec 2011	11.0	12.7	14.5	12.8
5	Jan-Mar 2012	10.7	11.5	13.6	12.0
6	Apr-Aug 2012	12.5	14.5	15.7	14.3
All cohor	rts	10.6	12.2	13.4	12.2

Table 6: Mean hours/week use of formal early education between age two and age three (Wave 2).

Sample size = 4,583

The mean weekly usage of ECEC between age two and the Wave 2 survey at age three tended to increase from the earlier to the later birth cohorts. This applies even in the 'least disadvantaged' group for whom there was no change in funding eligibility between cohorts. It was therefore necessary to ensure that the analyses could separate those changes in ECEC use that could be attributed to the policy change from those that would have occurred in any case as the use of ECEC increased over time.

¹³ From September 2014, the eligibility criteria included two-year-olds who met any one of the following criteria:; if their families receive Working Tax credits and have annual gross earnings of no more than £16,190 per year; if they have a current statement of special educational needs (SEN) or an education, health and care plan; if they attract Disability Living Allowance; if they are looked after by their local authority; or if they have left care through special guardianship or through an adoption or child arrangements order. To note this eligibility criteria was also used for free school meals.

Analytical approaches

Assessing the effects of changing the eligibility for funded early education is complex. This is partly due to the policy changes being introduced across England at two points in time, affecting eligibility for support for the most disadvantaged at the first time point (September 2013) and the moderately disadvantaged at the second (September 2014). The implementation of the policy changes was not piloted or staggered, leaving little scope for identifying a contemporaneous control or comparison group. The analyses in this chapter addressed the effect of the policy change in three different ways. Further details of these analysis methods are given in the Technical Report.

In all cases, the outcome analysed was 'formal' ECEC use, i.e. ECEC which was eligible for government funding (i.e. group ECEC and ECEC with childminders). Analyses for all ECEC, additionally including childcare with friends, relatives, neighbours and nannies, were also performed as this might also be affected by change in use of funded ECEC. These results are given in the Technical Report.

Discontinuity analysis

Children were divided into six cohorts, defined by their date of birth. When the two policy changes were introduced, children's eligibility for funding depended on the cohort to which they belonged. In those cases where a cohort boundary corresponded to a change in eligibility for funded ECEC, the analysis was able to assess the impact of the policy change by comparing the use of ECEC between children born immediately before and immediately after the cohort boundary. Therefore, the discontinuity analysis compared children with different eligibility but who were born within a short period of time. Because they were born close in time it is reasonable to assume other factors that might affect ECEC use are equivalent.

Given the timing of the policy changes and the sample data available, this discontinuity analysis compared:

- For the most disadvantaged group: Take-up of early education between those eligible for two terms versus one term of use and for those eligible for three versus two terms of use.
- For the moderately disadvantaged group: Take-up of early education between those eligible for one term of use versus no use; those eligible for two terms versus one term of use; and for those eligible for three versus two terms of use.

Multiple regression modelling

In this method, ECEC use was analysed in terms of the number of terms of funded childcare for which children are eligible. This approach used three models to demonstrate the possible contribution of pre-existing differences to ECEC use in addition to the

contribution of eligibility for funded early education:

1. A model of ECEC use for the number of terms of eligibility for funding (univariate linear regression).

2. A regression model controlling for disadvantage group and other demographic measures (multivariate regression).

3. A regression model additionally controlling for the linear trend in ECEC use over time (multivariate regression).¹⁴

Difference-in-differences analysis

The difference-in-differences analysis makes use of comparison between a group in which a change in eligibility has occurred and a second group in which there has been no change in eligibility. Specifically, the change in ECEC use between the third and sixth cohorts was compared for the moderately disadvantaged and the most disadvantaged groups. In the moderately disadvantaged group eligibility changed between the third and sixth cohorts from 'no eligibility' to 'three terms' whilst in the most disadvantaged group eligibility was the same for the two cohorts ('three terms' in both cases). This method controlled for those changes in ECEC use occurring over time regardless of changes of eligibility, although it does depend on the assumption that these changes were the same in the most and moderately disadvantaged groups.

Results

Below is a summary of the results for the three different analytical approaches. Detailed findings can be found in the Technical Report.

Discontinuity analysis

The results of the discontinuity analysis are presented for two measures of take-up and use of ECEC:

- Hours per week of formal ECEC use between child's second birthday and the Wave 2 survey, occurring in the term after their third birthday.
- Percentage take-up of any formal ECEC between the second birthday and the Wave 2 survey.

For the first of these, four of the five comparisons did not have a statistically significant association. However, moderately disadvantaged children who were eligible for three as opposed to two terms of support showed an association, with an increase of 4.7 hours of

¹⁴ Linear trend over time was modelled separately for each disadvantage group, avoiding the assumption required by the difference in differences method that the same time-trends apply in different disadvantage groups.

ECEC use per week. For the second, there were no statistically significant differences in percentage take-up.

Tentatively, the positive effects found for being eligible for three terms of support relative to two terms, may reveal a genuine increase in usage resulting from the policy change, but only for the moderately disadvantaged group. However, if this effect is real, it may be too modest to be substantively important.

Multiple regression analysis

Below gives a summary of results obtained from three regression models:

- 1. A model of the relationship between eligibility and take-up (univariate regression)
- 2. A model controlling for demographic measures (multiple regression)
- 3. A model controlling for demographic measures and linear trend in ECEC use over time (multiple regression)

Two outcomes were considered:

Does eligibility affect amount of ECEC use?

Analysing the mean weekly usage of formal ECEC aged two to three and controlling for other factors which might influence the amount of ECEC use including household income, disadvantage group, other demographic factors and the trend in early education usage over time, there was no association between the level of eligibility and formal ECEC use.¹⁵

Does eligibility affect using any ECEC versus none?

The results are parallel to those shown above. Analysing the use of any formal ECEC aged two to three, versus none and controlling for other factors which might influence the amount of ECEC use including household income, disadvantage group, other demographic factors and the trend in early education usage over time, there was no association between the level of eligibility and the use of any formal ECEC.

Regional and Deprivation Variation

In order to have adequate sample sizes for analysis of regional variation, data was grouped by English Government Office Region, as smaller geographical units would have meant group sizes were too small for reliable analysis. There was no association

¹⁵ Note, however, that both the number of terms of eligibility and the trend in early education use were changing the early education outcome in the same direction. Because of this association it is not possible to separate these two effects completely. It is possible that some of the upward trend in early education use in the most disadvantaged and moderately disadvantaged groups is due to the effect of the policy. However, this cannot be confirmed.

between the effect of number of terms of eligibility and region. This leads to the conclusion that there was no clear evidence of differential take-up at the regional level.

Analysis also showed there was no evidence for differential take-up by area deprivation in analyses using the Index of Multiple Deprivation (IMD).

Difference-in-differences approach

The difference-in-difference analysis found a positive effect associated with the policy change, but the result was not statistically significant.

Chapter conclusions

This chapter explored three approaches to examining the impact of introducing a policy of free early education for disadvantaged two-year-olds on take-up of early education for two- to three-year-old children, in the year following the introduction of the policy.

The key findings are:

- The discontinuity analysis found an effect of being eligible for three as opposed to two terms of funded early education in the moderately disadvantaged group; this change in eligibility was associated with an increase in formal ECEC use of 4.7 hours/week.
- The multiple regression analysis found no evidence of a relationship between different levels of eligibility and the use of early education once the linear trend in early education use over time was controlled for.
- The difference-in-difference analysis looked specifically at the effects for the moderately disadvantaged group of being eligible for three terms of funded early education compared to being ineligible. While a positive impact of the policy change was observed, it was not statistically significant.

Three possible explanations may contribute to the failure to find a consistent effect on take-up of early education, two of which concern the *context* in which this study took place:

• The evaluation attempted to estimate the impact of the policy changes upon disadvantaged groups too soon, i.e. in the year immediately following their introduction. Interestingly, the tentative evidence of positive effects of eligibility for the moderately disadvantaged group for the full three terms of support were found when the policy changes had been in force for the longest period. Parents (and services) needed more time to adapt for any change in use to be evident. This interpretation is supported by census data which indicates that take-up for funded

ECEC among eligible families was 58% in January 2015, increasing to 68% in January 2016, and 71% in January 2017 (DfE, 2017a).¹⁶

- While significant differences by government region were not found, it is still likely that there were sub-regional differences at the level of the local authority, as local authorities are in charge of implementing the policy. It appeared that there was significant divergence from the official policy eligibility criteria occurring within many local authorities. Local authorities in many cases had been offering free early education to disadvantaged parents before the official policy changes came into force. This is seen in the generally high levels of usage across the three groups, not only in the least disadvantaged group. Also local authorities took time to inform relevant families of their eligibility for free early education, and this is likely to have led to considerable local variation in knowledge of eligibility amongst the relevant disadvantaged families. Such local variations make it difficult to find an impact resulting from official policy changes.
- The results accurately reflect a lack of demand for funded ECEC by parents of two-year-olds eligible for a number of reasons. Possibly because they felt their children were too young to enter early education, or that financial support was only for 15 hours per week, requiring in many cases funded support to be blended with other non-funded sources of early education, or they were already receiving support locally through other sources. It is also possible that those parents in this income group who are inclined to use early education for two-year-olds would do so regardless of whether it was funded or not.

It is worth noting that other studies of the effects of policy change have also found that it can take several years for the effect of a policy change to be evident. For example, in the National Evaluation of Sure Start (NESS) it was found that Sure Start Local Programmes typically took three years to adjust the provision of services to meet with changes in government funding (Meadows & NESS team, 2006).

¹⁶ 2015 was the first year for which census data was able to robustly estimate take-up of funded ECEC for two-year-olds among eligible families

Chapter 4: The relationship between early childhood education and care (ECEC) aged two to three and children's cognitive and socio-emotional outcomes at age three

Key findings

- There was good evidence that children's three-year-old cognitive and socioemotional outcomes were influenced by their use of early childhood education and care (ECEC) between ages two and three. These effects were apparent after controlling for demographic and home environment factors.
- Use of formal group ECEC (e.g., day nursery, nursery class, nursery school, playgroup) was associated with better socio-emotional outcomes through more Prosocial Behaviour and fewer Emotional Symptoms and Peer Problems.
- Use of formal individual ECEC (e.g., childminders) and informal individual ECEC (e.g., friends, relatives, neighbours and nannies) were associated with higher cognitive verbal ability (Naming Vocabulary). Formal individual ECEC use was also associated with better socio-emotional outcomes for the Behavioural Self-regulation measure.
- Formal group ECEC use was also associated with two poorer socio-emotional outcomes: Conduct Problems and Emotional Self-regulation. However further subgroup analyses indicated that these outcomes were seen for only a small percentage of the sample who participated in a high amount of formal group ECEC use (greater than 35 hours per week) between two and three years old. Many of whom began formal group ECEC at a particularly early age. The combination of these factors may explain these poorer child outcomes at age three for this very small percentage of the sample. It was also observed however that these high formal group ECEC use children experienced lower levels of Peer Problems and Emotional Symptoms than other children.
- There was no clear evidence that the effects of ECEC use differed according to family disadvantage, neighbourhood deprivation, or region. This suggests that ECEC use has a positive benefit on cognitive and socio-emotional outcomes at age three regardless of a child's family disadvantage level. However, given the lower starting point among disadvantaged children (Speight et al., 2015), ECEC may be of particular importance for this group.

Introduction

The evidence on ECEC in the first three years indicates that high-quality ECEC can benefit children's cognitive, language and social development in both the short and longterm for both the general population (Melhuish et al., 1990; NICHD, 2000) and for children from disadvantaged home backgrounds more specifically (e.g. Ramey et al., 2000).

This chapter aims to consider the relationship between the amount and type of early ECEC use aged two to three and children's cognitive and socio-emotional outcomes at age three. Furthermore, the chapter aims to consider whether any relationship between ECEC use and developmental outcomes is moderated by family disadvantage. The analyses do not consider the quality of ECEC, which will be dealt with in a subsequent SEED report.

Methods

Measuring child development at three years of age

Child developmental outcomes were assessed at the Wave 2 interview when the children were aged three. Cognitive development was measured for verbal and non-verbal ability using the British Ability Scales (BAS; Elliot, Smith, & McCulloch, 2011). Socio-emotional development was measured using the Strengths and Difficulties Questionnaire (SDQ) and three additional items from the National Evaluation of Sure Start. Further detail for these measures is available in Chapter 2. Summary statistics for the outcome variables are given in the Technical Report.¹⁷

Classifying early childhood education and care (ECEC) use

The use of early childhood education and care (ECEC) was recorded separately for ten types of ECEC as shown in Table 7. The study was principally concerned with the effects associated with formal ECEC, which is eligible for government funding between the ages of two and three years for disadvantaged groups. However, preliminary analyses suggested that the associations between children's ECEC use and the outcomes differed between group ECEC — childcare in non-domestic group settings — and individual ECEC — childcare in a domestic setting. For the purposes of these analyses a three-way classification of ECEC was therefore adopted:

- 1. Formal group ECEC, in day nurseries, nursery class, nursery school, playgroup.
- 2. Formal individual ECEC, with childminders.

¹⁷ See Technical Report Appendix B

3. Informal individual ECEC, with friends, relatives, neighbours and nannies.

Type of ECEC	Children's age			Formal /	Group /	
	0-1	1-2	2-3	Informal	Individual	
	%	%	%			
Childminder	13.0	14.6	9.4	Formal	Individual	
Nursery school	6.2	9.5	17.4	Formal	Group	
Nursery class attached to primary	0.1	0.2	5.8	Formal	Group	
school	0.1					
Private day nursery	21.8	28.6	26.9	Formal	Group	
Local Authority day nursery	0.1	0.4	0.3	Formal	Group	
Pre-school or playgroup	0.5	0.5	12.6	Formal	Group	
SEN day school, nursery or unit	0.0	0.0	0.1	Formal	Group	
Relative, friend or neighbour	53.9	43.4	25.5	Informal	Individual	
Nanny or au pair	2.7	2.6	1.9	Informal	Individual	
Other ECEC	1.7	0.3	0.0	Informal	Individual	
TOTAL	100.0	100.0	100.0			

Table 7: Percentage breakdown of ECEC use by age group and type (10 categories).

Sample size = 4,342 children who had some ECEC use aged 0 to 3. 241 children (5.3%) had no ECEC use aged 0 to 3.

Analysis

Of the 4,583 children seen at Wave 2, 4,402 (96%) had results for Naming Vocabulary, 4,312 (94%) had results for Picture Similarities and 2,310 (50.40%) had an assessment by an ECEC provider from which the 8 socio-emotional scales were derived. Because there were some missing data, e.g., socio-emotional outcomes were not available for a substantial proportion of the children, there was a risk that standard statistical analysis would produce biased results. The analysis therefore used multiple imputation to control for the presence of missing data. The imputation model included all outcome variables, home environment variables, demographic covariates and ECEC usage data. Ten imputed data sets were generated and used for all statistical models, and the results were combined. Further details of the multiple imputation process are given in the Technical Report.

The analyses were principally interested in the association between amount of ECEC use by differing types by children aged two to three and children's outcomes at age three.¹⁸ Because there is a high correlation between amount of ECEC use aged one to two and amount of ECEC use aged two to three, these analysis models did not control for earlier

¹⁸ Because the data were clustered, linear mixed-effects regression models were used in all cases. Random effects were fitted for government region, for stratum within government region and for primary sampling unit within stratum. Models were unweighted as analyses were not concerned with population prevalence rates.

ECEC use. This high correlation indicates considerable continuity of ECEC use over time.

Full details of the measures included in analyses are available in Chapter 2. Child developmental outcomes were measured for cognitive development using the British Ability Scales (BAS), and socio-emotional development was measured using the Strengths and Difficulties Questionnaire (SDQ) and additional items from the National Evaluation of Sure Start.

All models controlled for six home environment measures, and fourteen demographic measures, further details of which are available in Chapter 2.

Results

Results by ECEC use

Child outcomes were analysed in terms of the amount (mean hours per week) of ECEC use in three categories: formal group ECEC, formal individual ECEC and informal individual ECEC. Analyses controlled for home environment and demographic measures. Seven of the ten outcomes showed statistically significant associations with ECEC use aged two to three years. A summary of the results is shown in Table 8.

Table 8: Summary of the associations between children's time (hours per week) in early education and care aged two to three and children's outcomes at age three.

	Type of early education and care (ECEC)					
	Forma	Informal ECEC				
Child outcome	Group	Childminders	Friends,			
			relatives and			
			nannies			
Cognitive development						
Naming Vocabulary (verbal)		+0.106***	+0.099***			
Picture Similarities (non-verbal)						
Socio-emotional problems						
Hyperactivity						
Emotional Symptoms	-0.118**					
Conduct Problems	+0.116** [‡]	+0.084*‡				
Peer Problems	-0.199***					
Socio-emotional strengths						
Prosocial Behaviour	+0.109**					
Behavioural Self-regulation		+0.102*				
Emotional Self-regulation	-0.100*‡					
Co-operation						

Sample size = 4,583

Table displays coefficients for the statistically significant associations between hours of each type of ECEC and each outcome (* = p < .05, ** = p < .01, *** = p < .001). Where a cell is empty (blank) there was no statistically significant association.

⁺ Indicates a detrimental association between time in ECEC and an outcome. Later subgroup analysis identified that these negative associations were found only for children with high formal group ECEC use, i.e. over 35 hours per week of term time (3.25% of the sample)

Formal group ECEC (e.g., day nursery, nursery class, nursery school, playgroup)

Higher use of formal group ECEC was associated with several better socio-emotional child outcomes, namely more Prosocial Behaviour and fewer Peer Problems and Emotional Symptoms.

There was also an unfavourable association between formal group ECEC use and two poorer socio-emotional outcomes, specifically higher levels of Conduct Problems and lower levels of Emotional Self-regulation. The context for this finding is considered more closely in the following section considering outcomes associated with specific levels of ECEC use.

Formal individual ECEC with childminders

Higher use of formal individual ECEC was associated with higher cognitive verbal ability (Naming Vocabulary) and better socio-emotional outcomes for the Behavioural Self-regulation measure. There was one unfavourable association in that higher formal individual ECEC use was associated with higher Conduct Problems.

Informal individual ECEC with friends, relatives, neighbours and nannies

Higher use of informal individual ECEC was associated with higher cognitive verbal ability (Naming Vocabulary).

Results by level of ECEC use

Following analysis considering whether the overall amount of ECEC was associated with child outcomes, further analyses considered outcomes associated with specific levels of ECEC use. For this analysis, ECEC use was classified according to six levels of use, and compared with a 'two hours or below' reference level. The levels of ECEC use were:

- Two hours or below (reference level) per week
- Above two hours to five hours per week
- Above five hours to 15 hours per week
- Above 15 hours to 25 hours per week
- Above 25 hours to 35 hours per week
- Above 35 hours per week

All levels of ECEC usage are compared with the "two hours or below" reference level.

To reduce the risk of spurious significant results through testing a large number of hypotheses, only measures that had significant effects in the initial models were included. Non-verbal ability, Hyperactivity Scale and Co-operation were therefore not included.

Sub-group analysis indicates generally linear relationships between time in ECEC and child developmental outcomes, such that increased time in ECEC leads to improved outcomes. For some outcomes the relationship appears non-linear, such that a moderate amount of ECEC leads to better outcomes than high or low amounts, however this may relate to the small sample size within certain groups, and therefore a wider margin for error.¹⁹ These findings are presented in detail below along with illustrative figures.

Each figure shows the difference in the named outcome (e.g., Naming Vocabulary), in standard deviations, between five levels of ECEC use (hours per week over 38 weeks of the school term), as shown above, for formal group, formal individual and informal individual ECEC use, respectively, compared to a baseline of children with two hours or less of that type of ECEC.²⁰ This baseline is represented by the dotted horizontal line. Circles indicate the scores for each category based on hours per week and the vertical lines show 95% confidence intervals for the difference in scores. Statistically significant effects are shown in bold. Non-bolded effects indicate the difference from baseline is not sufficiently large to be considered statistically significant and may be due to chance, although may also relate to the small sample sizes within some sub-groups.

¹⁹ Sample sizes for each level of ECEC use are available in the accompanying Technical Report (Table 18).

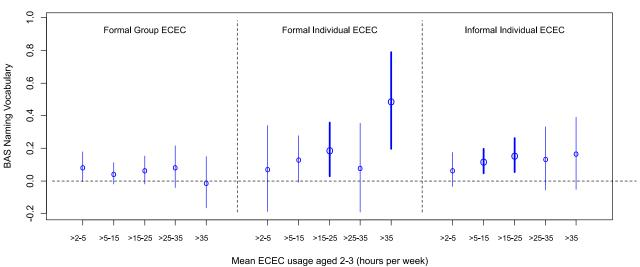
²⁰ Standard Deviation is a standardised measure of the spread of data values. In this example the standardised units are used so the effects are comparable for variables measured on different scales. See Technical Report Appendix B for outcome variable summary statistics including standard deviations.

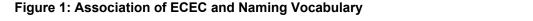
Cognitive outcomes

The subgroup analysis (see Figure 1) indicates that the significant relationship for formal individual ECEC and verbal ability is close to linear, with increased time in ECEC being associated with improved verbal ability, with the greatest benefits associated with children with more than 35 hours per week of formal individual ECEC with childminders.²¹

For informal individual ECEC however, although visually a similar level of improved verbal abilities is seen for all groups over 5 hours per week, the effects over 25 hours are not statistically significant. However this finding may relate to small sample size.²²

Association of ECEC usage aged 2-3 and BAS Naming Vocabulary





Sample size = 4.583

²¹ The non-significant finding at for 26 to 35 hours of formal individual ECEC may be related to the small sample size for this group (n=41) and therefore wide confidence interval

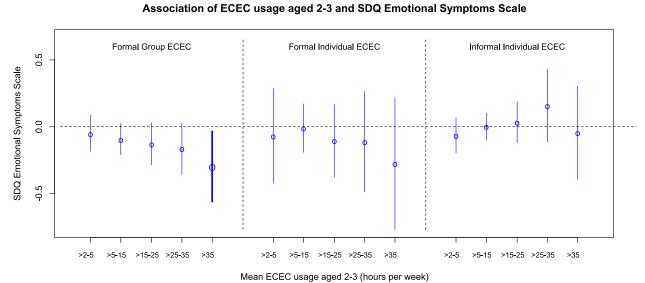
²² Sample Size: 26 to 35 hours of informal individual ECEC (n = 88); Over 35 hours of informal individual ECEC (n = 68).

Socio-emotional outcomes

Emotional Symptoms

An approximately linear relationship is seen between time in formal group ECEC and reduced Emotional Symptoms (see Figure 2), such that longer time spent in formal group ECEC each week leads to lower levels of Emotional problems.

Figure 2: Association of ECEC and Emotional Symptoms

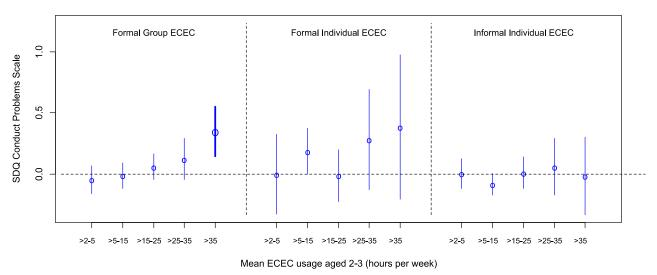


Sample size = 4,583

Conduct Problems

Higher levels of Conduct Problems (see Figure 3) were specifically associated with children having had a particularly high level of formal group ECEC use aged two to three (more than 35 hours per week averaged over the 38 weeks of the school terms). This association is analysed in more detail in the subsequent section.

Figure 3: Association of ECEC and Conduct Problems

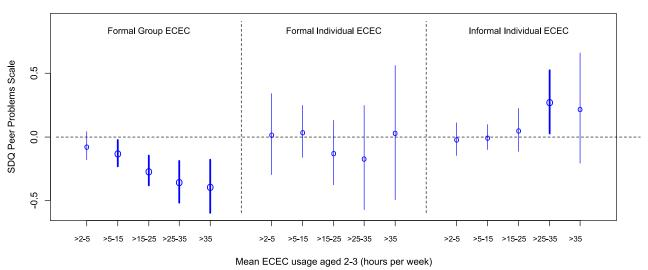


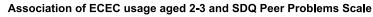
Association of ECEC usage aged 2-3 and SDQ Conduct Problems Scale

Peer Problems

A linear relationship is seen between time in formal group ECEC and reduced Peer Problems (see Figure 4), such that longer time spent in formal group ECEC each week leads to lower levels of Peer Problems. Although there appears to be a significant relationship between 26 to 35 hours of informal individual ECEC and peer problems, there was no overall effect observed in the initial analyses.²³

Figure 4: Association of ECEC and Peer Problems





Sample size = 4,583

²³ Further, the size of this effect is uncertain given the wide confidence interval relating to smaller sample size for this subgroup (n=88)

Prosocial Behaviour

Formal group ECEC appears to improve Prosocial Behaviour among children, particularly among those attending 26-35 hours per week (see Figure 5). The non-linear relationship, such that the highest levels of ECEC does not lead to further improved outcomes, may relate to the smaller sample size of the higher duration group, and therefore more uncertain effects.²⁴ Alternatively, this finding that 35 hours or less of formal ECEC is optimum for development may be in line with the finding regarding the impact of attending over 35 hours of formal group ECEC on Conduct Problems and Emotional Self-regulation.

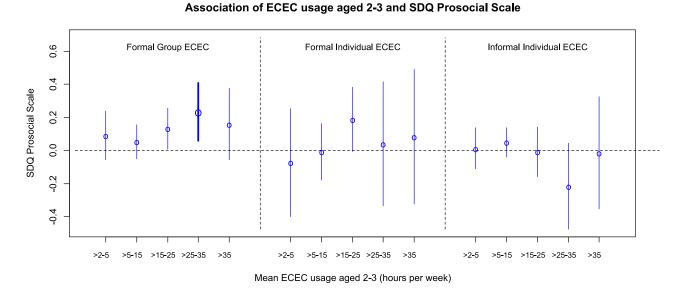


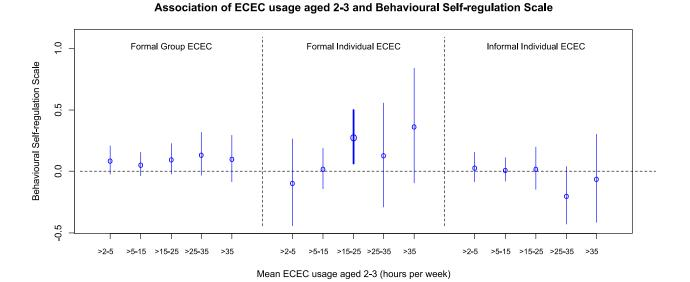
Figure 5: Association of ECEC and Prosocial Behaviour

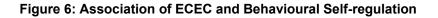
Sample size = 4,583

²⁴ Sample Size: Formal group ECEC over 35 hours per week (n = 149);

Behavioural Self-regulation

Formal individual ECEC appears to improve Behavioural Self-regulation particularly among children attending 16 to 25 hours per week (see Figure 6). The non-linear relationship, such that the highest levels of ECEC does not lead to further improved outcomes, may relate to the smaller sample size of the higher duration group, and therefore more uncertain effects.²⁵ Alternatively, this finding that 16 to 25 hours of formal ECEC is optimum for development may be in line with the finding regarding the impact of attending over 35 hours of formal group ECEC on Conduct Problems and Emotional Self-regulation.



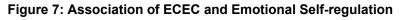


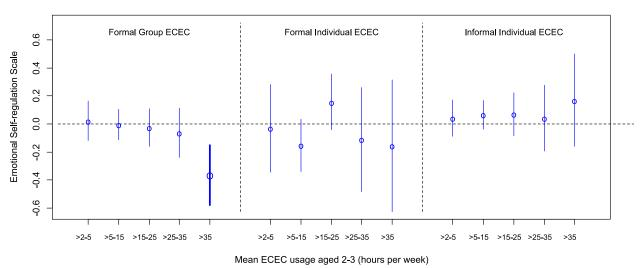
Sample size = 4,583

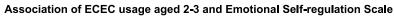
 $^{^{25}}$ Formal individual ECEC 26 to 35 hours per week (n = 41); Formal individual ECEC over 35 hours per week (n = 35).

Emotional Self-regulation

Similar to the finding for Conduct Problems, lower Emotional Self-regulation (see Figure 7) was specifically associated with children with a particularly high level of formal group ECEC use aged two to three (more than 35 hours per week averaged over the 38 weeks of the school terms). These two aspects of socio-emotional development are closely related, which may explain the parallel finding.







Sample size = 4,583

Graph shows difference in standard deviations at each level of ECEC use compared to a baseline of children with two hours or less of that type of ECEC. Statistically significant effects are in bold.

Investigating the high formal group ECEC use children: Possible effect of the age that formal group ECEC started

For Conduct Problems and Emotional Self-regulation, high formal group ECEC use between the ages of two and three (more than 35 hours per week) was associated with poorer child outcomes at age three. There were 149 children with this high level of formal group ECEC use, making up just 3.25% of the sample. This section considers whether factors other than the high formal group ECEC use may account for these outcomes for this small group within the sample.

One notable characteristic of this group of children is that they are much more likely than other children to have started formal group ECEC use early in life; see Table 9.

	Formal group ECEC usage aged 2 to 3					
Age started formal group ECEC	≤ 35 hour	s per week	>35 hours per week			
	N	%	Ν	%		
Age 0-1	526	11.9	86	57.7		
Age 1-2	570	12.9	43	28.9		
Age 2-3	2868	64.7	20	13.4		
All	4434	100.0	149	100.0		

 Table 9: Breakdown of sample by formal group ECEC usage aged two to three and age at which formal group ECEC usage started.

Sample size = 4,583

The outcomes for Conduct Problems and Emotional Self-regulation are less favourable only for children with both high formal group ECEC use aged two to three and an early start in formal group ECEC (i.e. before age one) compared to children who received two or fewer hours of formal group ECEC per week. However, there are small numbers of children in the high use group who started formal group ECEC aged one to two or aged two to three. This means that a firm conclusion cannot be drawn as to the extent to which those high formal group ECEC use children who start formal group ECEC after age one may also display higher levels of conduct problems and lower levels of emotional selfregulation.

Comparing the families using high levels (more than 35 hours per week) of formal group ECEC with the rest of the sample. Families with high formal group ECEC use tend to have:

- Older mothers and higher levels of Parent/child Closeness.
- Lower levels of household chaos.
- Fewer children.
- Less likely to be workless households and have lower income.
- Parents are more likely to be professionals and to be highly qualified.
- More likely to be in the Black ethnic group.

There are also differences in the type of formal group ECEC used aged two to three, with higher use of private day nurseries and lower use of nursery classes and playgroups. These differences are more pronounced for high formal group ECEC use with an early start (first year of life) in formal group ECEC.

Finally, the outcomes for children with high formal group ECEC use aged two to three (more than 35 hours per week) were compared with those of all other children. These comparisons do not control for demographic or home environment measures. Results show that whilst these children have poorer outcomes for Conduct Problems and Emotional Self-regulation they also have significantly lower levels of Peer Problems and Emotional Symptoms than other children.

Conclusion

Higher levels of Conduct Problems and lower levels of Emotional Self-regulation were shown by those children who had an average of over 35 hours per week of formal group ECEC between ages two and three (149 children, 3.25% of the sample). There is some evidence that these effects may be linked to an early start in formal group ECEC, i.e. formal group ECEC used during the first year of life, rather than high use of formal group ECEC aged two to three per se. It should also be noted however that these high formal group ECEC use children experience lower levels of Peer Problems and Emotional Symptoms than other children.

Investigating interactions

Disadvantage

Analysis investigated whether the associations between ECEC use for each type of ECEC and child outcomes were similar across the disadvantage groups (most disadvantaged 20%, moderately disadvantaged 20-40% and least disadvantaged 60%). There were no statistically significant associations between disadvantage group and ECEC use suggesting that the associations between ECEC use and the outcomes were the same across the disadvantage groups. This suggests that ECEC use has a positive benefit on cognitive and socio-emotional outcomes at age three regardless of a child's family disadvantage level. These findings are in accord with results from earlier longitudinal studies in England (e.g., the EPPE study, Sylva et al., 2004).

Index of Multiple Deprivation (IMD)

Analysis tested for associations between ECEC use and level of area deprivation as measured by the Index of Multiple Deprivation (IMD) based on family postcode. No significant interactions were found. It was concluded that there was no evidence that the associations between ECEC use and child outcomes differed by area deprivation.

Region

Analysis tested for associations between the effects of ECEC use and region. In order to keep the numbers in different groups from being too small, the 9 government office regions were aggregated into 5 geographical regions. There were no significant interactions involving region and ECEC use. It was concluded that there was no evidence for regional differences in the relationships between ECEC use and child outcomes.

Chapter conclusions

These analyses offer good evidence that the amount of ECEC that children receive between the ages of two and three is associated with effects on cognitive and socioemotional outcomes measured at age three. These associations were present after controlling for a number of home environment and demographic measures. Given that child developmental characteristics are unlikely to be the dominant influence on parent choice of childcare setting, it may be cautiously assumed that any associations found are likely to result from causation of the outcomes by the use of ECEC.²⁶

Cognitive development in the form of verbal abilities was seen particularly in individual settings, both formal and informal. These findings are in accord with findings from Millennium Cohort Study data looking in particular at grandparent care, which was linked with a higher vocabulary at age three years (Hansen & Hawkes, 2009). This finding may relate to previous indications that high quality adult-child interactions are particularly important in speech and language development (DfE, 2017b). In contrast to the present findings, a smaller UK longitudinal study found that, controlling for other factors, higher cognitive development and particularly non-verbal ability was associated with an earlier start in group care and with more hours per week in group care from 0 to 51 months, and that individual ECEC was not associated with cognitive outcomes (Barnes & Melhuish, 2016). Whether cognitive outcomes are observed for group based ECEC in the longer term will be addressed in future SEED reports.

Socio-emotional development was seen in formal settings, both group (e.g. nurseries) and individual/domestic (e.g., childminders). These results correspond in part with previous research²⁷ that has frequently found beneficial effects associated with more time in formal group ECEC for aspects of socio-emotional development, such as sociability, prosocial behaviour and Self-regulation.

Regarding variations in results by family disadvantage, area deprivation or region, there was no evidence that the effects of formal ECEC use differed by disadvantage group, area deprivation, or region. This suggests that ECEC use has a positive benefit on cognitive and socio-emotional outcomes at age three regardless of a child's family disadvantage level, the level of disadvantage in their area or the region within which they live. Some previous research has found that the benefits of ECEC are greater for children from more disadvantaged families (e.g. Reynolds et al., 2011) but other research has found similar effects of ECEC use for different levels of family disadvantage (e.g., the EPPE study, Sylva et al., 2004). Findings in previous research may vary depending on the way in which disadvantage is classified, and across countries with differing welfare provision. Although the present findings indicate that ECEC is beneficial for children whether or not they are disadvantaged, the baseline SEED report indicates that disadvantaged children had a lower starting point in terms of both language skills and social behaviour (Speight et al., 2015). Furthermore, disadvantaged children have been seen to be less likely to use ECEC than those from more advantaged families (Speight et al., 2010a). This indicates that disadvantaged children may have more to gain from ECEC, which can help bring them into the normal range of functioning seen among more advantaged children.

²⁶ Further detail on causal relationships is available in the associated Technical Report (see Chapter 2).

²⁷ This research is reviewed comprehensively in Melhuish et al. (2015).

Analysis also found unfavourable effects associated with formal group ECEC use and socio-emotional measures of Conduct Problems and Emotional Self-regulation for children with greater than 35 hours per week of group ECEC use (3.25% of sample). This was a small group of 149 children, who made up 3.25% of sample. Over half of these children (57%) had started formal group ECEC in their first year, compared with 11% of children who participated in 35 hours or less per week of group ECEC use. Conduct and Emotional Self-regulation difficulties were not identified in subgroups of children attending 35 hours or less per week. It may therefore be that this combination of particularly high formal group ECEC use aged two to three and an early start in formal group ECEC which is a risk factor for these poorer child outcomes among a small proportion of children at age three. It should also be noted however that these high formal group ECEC use children experience lower levels of Peer Problems and Emotional Symptoms than other children. In another British study of childcare use over the first three years, Barnes et al. (2010) failed to find an association between amount or type of childcare and motherreported levels of disruptive behaviour at 36 months of age, although by age 51 months more hours of group care predicted more mother-reported hyperactivity (Stein et al, 2013). Previous research has also indicated higher levels of conduct problems associated with greater group ECEC use, but that this association gradually reduced with child age and disappeared during the elementary school years (Melhuish et al., 2010). Similar results occurred in a parallel study in Northern Ireland (Melhuish, et al., 2006).

Chapter 5: The effects of home environment on child outcomes

Key findings

- A better Home Learning Environment (HLE) score was associated with higher cognitive scores and fewer socio-emotional problems for children at age three.
- Better child cognitive and socio-emotional outcomes at age three were also associated with higher parental Limit Setting scores and a better parent/child relationship.
- The outcome effects for children at age three associated with ECEC use were of roughly comparable size to the effects associated with the home environment and the parent/child relationship, but these varied depending on the outcome.
- Investigating the interaction between the effects of ECEC use and HLE found these to be largely independent of each other. An association between formal individual ECEC (childminder) use and non-verbal ability was found only for children with low HLE scores. For the remaining outcome variables there were no interactions between the effects of HLE and ECEC use for all children. This indicates that even children having a rich home learning environment still stand to benefit from spending time in ECEC.

Introduction

The previous chapter focussed on effects associated with different patterns of ECEC use. In the analyses a range of demographic and home environment measures acted as control measures. This is because not controlling for them might otherwise confound the relationship between ECEC use and children's outcomes.

There is considerable evidence for the influence of both the home environment and the quality of the parent/child relationship on the child's cognitive and socio-emotional outcomes. This chapter looks at the effects upon child outcomes associated with various home environment variables.

Measures

Home environment factors, child cognitive and socio-emotional developmental outcomes, and demographic characteristics which were included in these analyses are outlined in detail in Chapter 2.

Results

Effects of home environment on three-year-old child outcomes

The effects of the home environment on child outcomes controlling for demographic measures and all types of ECEC use aged two to three are summarised in Table 10.

 Table 10: Summary of the associations between home environment variables and children's outcomes at age three.

	Home environment variables						
Child outcome	Home Learning Environm ent	Househ old CHAOS	Parent's psycho- logical distress	Limit setting scale	Parent/c hild Closene ss	Parent/c hild Conflict	
Cognitive							
Naming Vocabulary	+0.295***		-0.066*	+0.198***	+0.107***	-0.123***	
Picture Similarities	+0.226***			+0.114***			
Socio-emotional problems							
Hyperactivity					-0.092*	+0.109*	
Emotional Symptoms				-0.161***			
Conduct Problems				+0.088*		+0.130**	
Peer Problems				-0.188***	-0.157**	+0.102*	
Socio-emotional strengths							
Prosocial Behaviour	+0.119**	-0.113*		+0.185***	+0.106*		
Behavioural Self-	+0.132**			+0.226***			
Emotional Self-						-0.145*	
Co-operation		-0.011*					

Sample size = 4,583

Table displays coefficients for the statistically significant associations between hours of each type of ECEC and each outcome (* = p < .05, ** = p < .01, *** = p < .001). Where a cell is empty (blank) there was no statistically significant association.

Home Learning Environment

Higher Home Learning Environment Scores were associated with better performance on both verbal and non-verbal cognitive scales. For the socio-emotional outcomes, higher HLE scores were associated with higher levels of Prosocial Behaviour and Behavioural Self-regulation.

Household Disorder

Higher levels of household disorder (CHAOS scale) were associated with lower socioemotional outcomes of Prosocial Behaviour and Co-operation.

Parent's Psychological Distress

Higher levels of Parent's Psychological Distress were associated with lower cognitive verbal ability (Naming Vocabulary).

Limit Setting Scale

Higher Limit Setting scores were associated with higher scores on both verbal and nonverbal cognitive abilities and with higher socio-emotional outcomes of Prosocial Behaviour and Behavioural Self-regulation and lower Emotional Symptoms and Peer Problems scores. However, higher Limit Setting scores were also associated with higher levels of Conduct Problems.

Parent/child Closeness

Higher Parent/child Closeness scores were associated with higher cognitive verbal ability (Naming Vocabulary) and socio-emotional outcomes of higher Prosocial Behaviour, as well as lower Hyperactivity and Peer Problems.

Parent/child Conflict

Higher Parent/child Conflict scores were associated with lower cognitive verbal ability (Naming Vocabulary) and socio-emotional outcomes of lower Emotional Self-regulation and higher Hyperactivity, Conduct Problems and Peer Problems.

Comparing the effect sizes associated with ECEC use aged two to three, home environment variables and demographic variables

The analysis in this report has found that both ECEC use between the ages of two and three and home environment variables had significant associations with children's cognitive and socio-emotional outcomes at age three. Therefore the relative sizes of such effects on child outcomes associated with formal group, formal individual and informal individual ECEC use aged two to three and home environment variables were investigated.²⁸ A large body of research already investigates the role of demographic factors in child development (e.g. Sylva et al., 2008). These are therefore not dealt with separately in this report, but are included here for comparison with the role of ECEC and the home environment.

For cognitive development, home environment and demographic factors appear particularly strongly associated with outcomes, as well as a small but significant association between formal and informal individual ECEC and verbal abilities. For socioemotional development, while certain demographic factors are particularly influential, similar levels of association with most socio-emotional outcomes are seen when comparing the effects for home environment and formal ECEC. These findings are summarized in Figures 8 to 17 and considered in detail below. Plots show the effect size

²⁸ Analysis also controlled for child's ethnic group, but because of the small sizes of most of the ethnic groups ethnicity effects were omitted from the results.

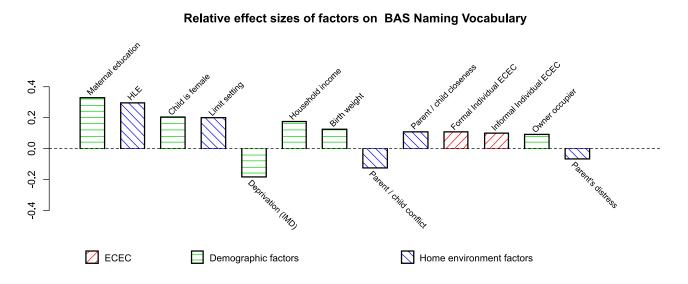
of all statistically significant variables in descending order of size.²⁹ Early education use is shown in red, home environment factors in blue and demographic factors in green.

Cognitive outcomes

Verbal Abilities (Naming Vocabulary)

Naming Vocabulary outcomes had significant associations with a number of demographic factors, home environment variables and ECEC use; see Figure 8. The largest effect was a positive association with mother's highest qualification. There were effects of all the home environment variables with the exception of household disorder (CHAOS scale). The largest of these was the positive effect of Home Learning Environment on Naming Vocabulary. There were small positive effects of formal individual and informal individual ECEC use aged two to three years.

Figure 8: Comparing effect sizes for Naming Vocabulary in terms of formal group, formal individual and informal individual ECEC use aged two to three and home environment and demographic covariates.



Sample size = 4,583.

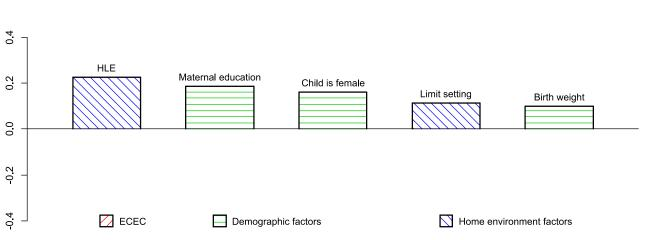
Note: All statistically significant effects are shown in decreasing order of absolute size. HLE = Home Learning Environment.

²⁹ Effect size is displayed as the standardised regression coefficient

Non-Verbal Abilities (Picture Similarities)

Picture Similarities outcomes showed significant associations with demographic and home environment factors but not with ECEC use (see Figure 9). Children's Picture Similarities scores tended to be higher where Home Learning Environment score was higher and where Limit Setting was higher. Scores also tended to be higher where the level of maternal education was higher, for girls and for higher birthweight children.

Figure 9: Comparing effect sizes for Picture Similarities in terms of home environment and demographic covariates.³⁰



Relative effect sizes of factors on BAS Picture Similarities

Sample size = 4,583.

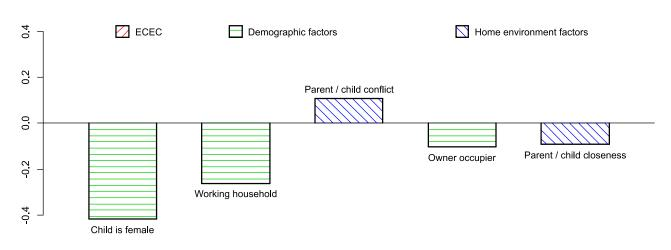
³⁰ No significant effects were found for ECEC use

Socio-emotional outcomes

Hyperactivity

Hyperactivity outcomes showed effects of demographic and home environment variables but no effect of ECEC (Figure 10). The largest effect was gender, with girls scoring lower than boys; the next largest effect was for children in working households scoring lower than those in non-working households. Hyperactivity tended to be higher where Parent/child Conflict was higher and lower where Parent/child Closeness with higher. Hyperactivity also tended to be lower where families were owner-occupiers.

Figure 10: Comparing effect sizes for Hyperactivity in terms of formal group, formal individual and informal individual ECEC use aged two to three and home environment and demographic covariates.



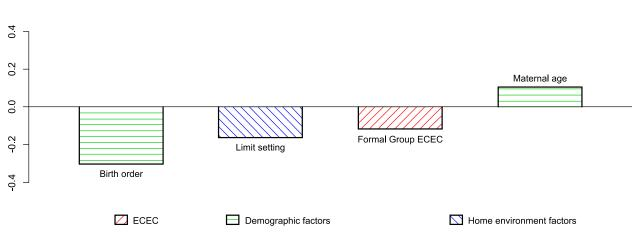
Relative effect sizes of factors on SDQ Hyperactivity Scale

Sample size = 4,583.

Emotional Symptoms

Figure 11 shows that Emotional Symptoms tended to be lower for children later in the birth order and for children for whom Limit Setting was higher. Children with higher formal group ECEC use aged two to three also tended to exhibit fewer emotional symptoms. Finally, children's Emotional Symptoms scores tended to be higher where maternal age was higher.

Figure 11: Comparing effect sizes for Emotional Symptoms in terms of formal group, formal individual and informal individual ECEC use aged two to three and home environment and demographic covariates.



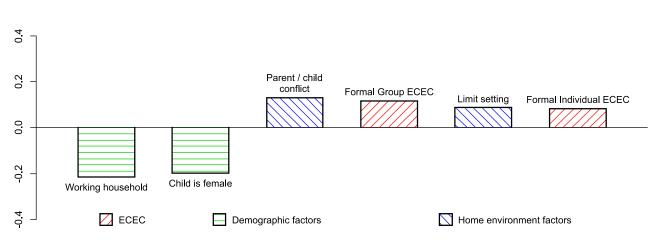
Relative effect sizes of factors on SDQ Emotional Symptoms Scale

Sample size = 4,583.

Conduct Problems

Figure 12 shows that children from working households and girls tended to exhibit fewer conduct problems. Conduct problems tended to be higher where Parent/child Conflict and Limit Setting scores were higher. There were also associations for conduct problems with formal group and formal individual ECEC use aged two to three, as discussed in the previous chapter.

Figure 12: Comparing effect sizes for Conduct Problems in terms of formal group, formal individual and informal individual ECEC use aged two to three and home environment and demographic covariates.



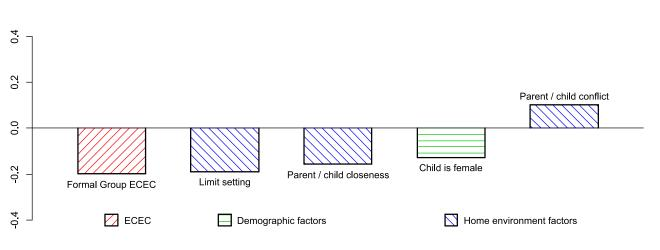
Relative effect sizes of factors on SDQ Conduct Problems Scale

Sample size = 4,583.

Peer Problems

The largest effect on Peer Problems was the association with formal group ECEC use aged two to three, children with higher formal group ECEC use tending to have lower levels of peer problems; see Figure 13. Peer Problems also tended to be lower where Limit Setting was higher, where there was a higher level of Parent/child Closeness and for girls. Peer Problems scores tended to be higher where Parent/child Conflict scores were higher.

Figure 13: Comparing effect sizes for Peer Problems in terms of formal group, formal individual and informal individual ECEC use aged two to three and home environment and demographic covariates.



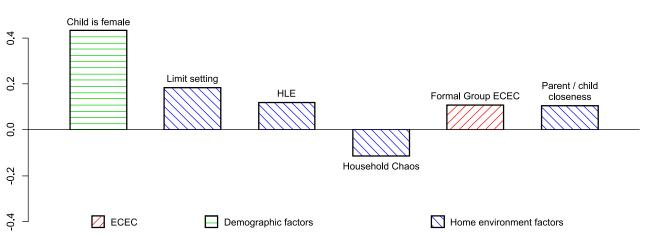
Relative effect sizes of factors on SDQ Peer Problems Scale

Sample size = 4,583.

Prosocial Behaviour

There were significant effects of demographic, home environment and ECEC factors on Prosocial Behaviour (see Figure 14). The largest effect was of gender; Prosocial Behaviour tended to be higher for girls than for boys. There were significant effects of four of the home environment variables, the largest of these being of Limit Setting: children with higher Limit Setting scores tended to have higher Prosocial Behaviour. There was a positive effect of formal group ECEC use aged two to three on this outcome.

Figure 14: Comparing effect sizes for Prosocial Behaviour in terms of formal group, formal individual and informal individual ECEC use aged two to three and home environment and demographic variables.



Relative effect sizes of factors on SDQ Prosocial Scale

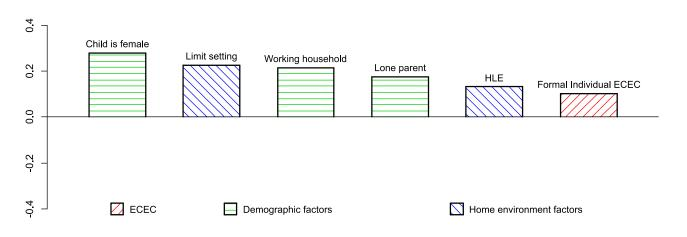
Sample size = 4,583.

Behavioural Self-regulation

This scale shows effects of demographic, home environment and ECEC factors (see Figure 15). Behavioural Self-regulation tended to be better for girls, where Limit Setting was higher and where the Home Learning environment was higher and for children from working households. Use of formal individual ECEC was associated with better Behavioural Self-regulation.

Behavioural Self-regulation also tended to be higher for children from lone parent households. It should be remembered that this effect of coming from a lone parent rather than a couple household is from a multivariate regression model, so that this is the effect of having a lone parent when all other factors (e.g., mother's education, income, social class) are equal. Often when children's outcomes are found to be poorer in lone parent households this is likely to be due to other socio-economic and demographic factors that are associated with lone parenting, rather than lone parenting itself. The effect found here was after allowing for a wide range of demographic factors.

Figure 15: Comparing effect sizes for Behavioural Self-regulation in terms of formal group, formal individual and informal individual ECEC use aged two to three and home environment and demographic variables.

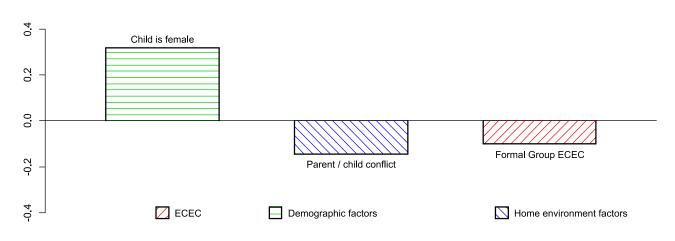


Relative effect sizes of factors on Behavioural Self-Regulation Scale

Emotional Self-regulation

Emotional Self-regulation tended to be higher for girls; it tended to be poorer where Parent/child Conflict was higher (see Figure 16). There was also a small negative effect of formal group ECEC use on Emotional Self-regulation. This parallels the association of formal group ECEC use with more Conduct Problems (see Figure 12).

Figure 16: Comparing effect sizes for Emotional Self-regulation in terms of formal group, formal individual and informal individual ECEC use aged two to three and home environment and demographic variables.

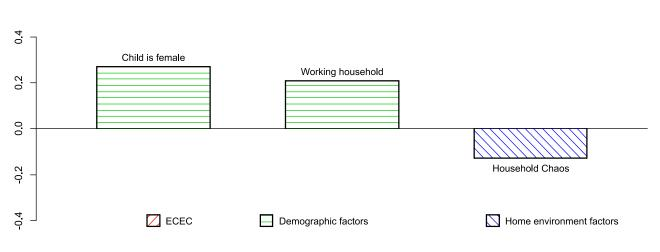


Relative effect sizes of factors on Emotional Self-Regulation Scale

Co-operation

Co-operation tended to be higher for girls and for children from working families (see Figure 17). It tended to be lower where household disorder (CHAOS scale) was higher.

Figure 17: Comparing effect sizes for Co-operation in terms of formal group, formal individual and informal individual ECEC use aged two to three and home environment and demographic variables.



Relative effect sizes of factors on Co-operation Scale

Sample size = 4,583.

Note: All statistically significant effects are shown in decreasing order of absolute size.

Interactions between ECEC use and the Home Learning Environment

Analysis has shown that both ECEC use and Home Learning Environment Index were associated with child outcomes. It was hypothesised that there may be an interaction between ECEC use and the Home Learning Environment: specifically, that the effect of ECEC use on the outcomes would be smaller when the Home Learning Environment Index score was high and the effect would be larger when the Home Learning Environment Index score was low. This may be characterised as a saturation effect; i.e. children already experiencing a rich home learning environment may have received enough "learning opportunities" and thus may derive less benefit from time in an ECEC setting than those whose home learning environment was less rich.

There was a significant interaction only between formal individual ECEC use (with childminders) and Home Learning Environment Index in Picture Similarities outcomes, but not for any other outcome.³¹ To investigate this interaction further, separate models for children with high and low Home Learning Environment Index scores were analysed.

³¹ Interactions between Home Learning Environment Index and each type of ECEC are presented in Table 35 of the accompanying Technical Report.

The results showed that there was only a positive association between Picture Similarities and time in formal individual ECEC for children with lower Home Learning Environment Index scores, in accordance with the "saturation hypothesis".

For all other relationships between the three types of ECEC use and the ten child outcomes (two cognitive outcomes and eight socio-emotional outcomes), no significant interaction with Home Learning Environment was identified. This indicates that for most outcomes ECEC was similarly beneficial for children with low and high Home Learning Environment scores.

Chapter conclusions

Cognitive and socio-emotional outcomes reported in this chapter were significantly associated with aspects of the home environment, including the quality of the parent/child relationship, and with demographic factors. These findings are in line with previous research which has found a relationship between factors of the home learning environment and children's cognitive and social development such as the EPPE project (Sammons et al., 2003).

As with the findings in Chapter 4, it may be assumed that home environment predicts child developmental outcomes, although it is likely in the case of these factors that causation may be bi-directional such that child socio-emotional characteristics may also influence parenting for example.³²

Analyses also compared the effect sizes associated with ECEC use aged between two and three, home environment variables and demographic variables. For cognitive outcomes, the effects for demographics (particularly child gender and maternal education) and home environment factors (particularly HLE and Limit Setting) are stronger than those for individual ECEC (both formal and informal). For most socioemotional outcomes, the effects for formal group or individual ECEC are similar to those seen for home environment factors (particularly Limit Setting and Parent/child Conflict), although weaker than those seen for certain demographic factors (particularly a child's gender and whether they come from a working household). Formal individual ECEC also has a significant but smaller association with Behavioural Self-regulation than demographic factors (particularly gender and working or lone parent household) and home environment factors (particularly Limit Setting). ECEC however has no association with hyperactivity or cooperation, both of which are particularly influenced by demographic factors (gender and working household) as well as showing a smaller association with home environment factors (Parent/child Conflict or Closeness, and Household Chaos respectively).

³² For further information on causal relationships see Chapter 2 in the accompanying Technical Report.

Analyses also considered a potential interaction between the effects of Home Learning Environment and ECEC use. However, an interaction was found in only one case: specifically, ECEC with childminders was associated with higher Picture Similarities, but only for children with lower HLE scores. This suggests that the advantages of a rich home learning environment and the beneficial effects of time in ECEC are largely independent, with even children having the most positive home environments still showing beneficial associations from spending time in ECEC in most cases.

Chapter 6: Discussion and conclusions

Aims

This report was concerned with two main objectives:

- 1. To explore the impact of introducing a policy of free early education for disadvantaged two-year-olds on take-up of early education between two and three years of age in the year following introduction of the policy.
- 2. To study the associations between the amount of differing types of early childhood education and care (ECEC) and child development, as well as associations with aspects of parenting.

Results and Discussion

The Impact of funded early education on ECEC use

Entitlement to funded early education for two-year-olds was introduced in September 2013 for children in the 20% most disadvantaged families and extended to children in the 40% most disadvantaged families in September 2014. The analysis explored the effects of the official policy change on take-up and use of ECEC. ECEC was measured according to a three-way classification, formal group ECEC (e.g. nurseries and playgroups, and eligible for government funding), formal individual ECEC (e.g. childminders, and eligible for government funding), and informal individual ECEC (e.g. with friends, relatives or nannies, that is not eligible for government funding).

In summary, there was limited evidence of any increased use of early education in response to the policy change.

Three possible explanations for these findings are:

- This evaluation of the use of early education by two-year-olds occurred too soon after the introduction of the policy change. In line with this, more recent census data has shown subsequent increased take-up of ECEC among disadvantaged two-year-olds.
- 2. Practice differed markedly amongst local authorities. In some cases parents were funded to receive early education for two-year-olds in advance of the policy change; conversely in some cases parents were unable to take up funded places due to a lack of supply.
- 3. The results accurately reflect a lack of demand for early education by parents of two-year-olds eligible for the policy.

Other studies of the effects of policy change have also found that it can take several years for the effect of a policy change to be evident, as discussed previously.

Are variations in use of ECEC associated with child development outcomes?

The analyses provided evidence that the amount of early childhood education and care (ECEC) that children received between the ages of two and three was associated with differences for cognitive and socio-emotional outcomes measured at age three.

The associations were identified across all three groups of children studied, suggesting that ECEC use has a positive benefit on cognitive and socio-emotional outcomes at age three regardless of a child's family disadvantage level. However, given the baseline SEED report has indicated a lower starting point among disadvantaged children (Speight et al., 2015), and that disadvantaged children are less likely to attend childcare settings (Speight et al., 2010a), ECEC may be of particular importance for this group.

These associations were seen after allowing for the effects of a number of home environment and demographic measures. The results varied for formal group, formal individual and informal individual ECEC use.

Cognitive outcomes

There was a beneficial effect associated with use of both formal individual ECEC (i.e. childminders) and informal individual ECEC (i.e. friends, relatives, neighbours and nannies) for language development. For formal individual ECEC, greater time spent in ECEC appears to relate to greater improvements in verbal abilities.

Socio-emotional outcomes

The socio-emotional outcomes of hyperactivity and co-operation under three years of age appear to be unrelated to ECEC use. However, for other dimensions there are several associations linked to formal group ECEC. The beneficial outcomes associated with use of formal group ECEC (primarily day nurseries, nursery schools and playgroups) include fewer emotional symptoms and peer problems and more prosocial behaviour. More formal individual ECEC (with childminders) was associated with more prosocial behaviour, and also better behavioural self-regulation.

Further detailed analysis of number of hours per week in ECEC revealed that greater time spent in formal ECEC often related to increasing benefits for socio-emotional development, particularly for emotional symptoms and peer problems. Benefits for prosocial behaviour were particularly associated with between 26 and 35 hours per week of formal group ECEC. Benefits for behavioural self-regulation were particularly associated with between 16 and 25 hours per week of ECEC with childminders. Other research has frequently found beneficial effects associated with more time in formal group ECEC, as in the review by Melhuish et al. (2015).

However children who received more than 35 hours per week of group ECEC were found to have unfavourable associations with higher conduct problems and lower emotional self-regulation than children receiving less than two hours a week (the baseline comparison group), although this group of children comprised only 3.25% of sample (n=149). It is noteworthy that the children who received more than 35 hours of group ECEC when aged between two and three years were also more likely to have started formal group ECEC use early in life. Analysis suggested that the early start in formal group ECEC combined with high use aged two to three is a significant factor behind these effects. Subgroup analysis indicated that spending 35 hours or less in group ECEC was not associated with higher levels of Conduct Problems or lower Emotional Self-regulation. It should also be noted that these high formal group ECEC use children experience lower levels of Peer Problems and Emotional Symptoms than other children, indicating there are also benefits of spending more than 35 hours per week in formal group settings.

Are variations in the home environment associated with child development?

In line with previous research, analysis in this report showed that cognitive and socioemotional outcomes were also significantly associated with variations in the home environment, including the quality of the parent/child relationship, aspects of parenting behaviour, Home Learning Environment (HLE) and with demographic factors.

The relative importance of ECEC use compared to the effects associated with the home environment varied depending on the outcome considered. For those outcomes where there was a significant association with ECEC, the relative size of association in comparison with home and demographic factors varied. For cognitive outcomes, the effects for demographic and home environment factors were often stronger than those for ECEC. For most socio-emotional outcomes, the effects for formal ECEC were similar to those seen for home environment factors, although weaker than those seen for certain demographic factors. ECEC had no association with hyperactivity or cooperation, both of which are particularly influenced by demographic factors as well as showing a smaller association with home environment factors.

Interactions between ECEC and Home Learning Environment (HLE)

Analysis found that the beneficial effects of ECEC use and of a rich Home Learning Environment (HLE) are largely independent of each other. A positive association between formal individual ECEC (childminders) use and non-verbal ability (Picture Similarities) was only found for children with low HLE scores. In all other cases an interaction of this sort was absent, indicating that children with a rich HLE still benefit from ECEC use.

Final conclusions

While this study did not offer clear evidence of the two-year-old offer affecting the take-up of early education, subsequent census data (DfE, 2017a) indicate that such an effect is now appearing. This suggests that a longer-term perspective of the effects of this policy is warranted.

Individual ECEC, whether eligible for government funding (formal) or not (informal), was associated with benefits for language development at age three years. Formal group ECEC was associated with benefits for several aspects of socio-emotional development, with fewer emotional symptoms, more prosocial behaviour and fewer peer problems.

It was found that the effects of ECEC use on child outcomes were the same for families with all levels of disadvantage, in accordance with results from earlier English studies (e.g., the EPPE study, Sylva et al., 2004). However, given that lower levels of baseline functioning have been indicated for disadvantaged children (Speight et al., 2015), and these children may be less likely to attend childcare settings (Speight et al., 2010a), disadvantaged groups may be considered to have more to gain.

In addition, there were substantial effects upon child development outcomes at age three years associated with aspects of the home environment, and these effects were often similar in size to the effects of ECEC.

The beneficial effects of ECEC use and of a rich Home Learning Environment (HLE) were found to be largely independent of each other, although there was some indication that non-verbal benefits of formal individual ECEC were seen only for children with a low HLE.

It remains to be seen whether and how these associations with child development change over time, particularly as ECEC use changes as children get older, and the role of quality in the impact of childcare, and these issues will be considered in later reports from the Study of Early Education and Development (SEED).

References

Barnes, J., Leach, P., Malmberg, L. E., Stein, A., Sylva, K., & FCCC Team. (2010). Experiences of childcare in England and socio-emotional development at 36 months. *Early Child Development and Care, 180*, 1215-1229. doi: 10.1080/03004430902943959

Barnes, J & Melhuish, E. (2016). Amount and timing of group-based childcare from birth and cognitive development at 51 months: A UK study. *International Journal of Behavioral Development*, doi: 10.1177/0165025416635756

Barnett, W. S. (1995). Long-term effects of early childhood programs on cognitive and school outcomes. *The Future of Children, 5*(3), 25-50. doi: 10.2307/1602366

Barnett, W. S. (2011). Effectiveness of early educational intervention. *Science*, *333*(6045), 975-978. doi: 10.1126/science.1204534

Becker, B. (2011). Social disparities in children's vocabulary in early childhood. Does preschool education help to close the gap? *The British Journal of Sociology, 62*(1), 69-88. doi: 10.1111/j.1468-4446.2010.01345.x

Belsky, J. (2001). Emanuel Miller Lecture: Developmental risks (still) associated with early child care. *Journal of Child Psychology and Psychiatry and Allied Disciplines, 42*(7), 845-859. doi: 10.1111/1469-7610.00782

Belsky, J., Vandell, D. L., Burchinal, M., Clarke-Stewart, K. A., McCartney, K., & Owen, M. T. (2007). Are there long-term effects of early child care? *Child Development*, *78*(2), 681-701. doi: 10.1111/j.1467-8624.2007.01021.x

Bornstein, M. H., Hahn, C. S., Gist, N. F., & Haynes, O. M. (2006). Long-term cumulative effects of childcare on children's mental development and socioemotional adjustment in a non-risk sample: the moderating effects of gender. *Early Child Development and Care, 176*(2), 129-156. doi: 10.1080/0300443042000266286

Brooks-Gunn, J. (2003). Do you believe in magic: What can we expect from early childhood intervention programs? *Society for Research in Child Development, 17*, 1-14.

Department for Education (2016). *Childcare and Early years Survey of Parents in England, 2014 to 2015.* SFR 09/2016, 3 March 2016. London: DfE. https://www.gov.uk/government/uploads/system/uploads/attachment_data/file/504693/SFR09-2016_Childcare_and_Early_Years_Survey_of_Parents_2014-15_SFR.pdf

Department for Education (DfE) (2016). *Provision for children under five years of age in England, January, 2016.* SFR 23/2016, 30 June, 2016. London: DfE. https://www.gov.uk/government/uploads/system/uploads/attachment_data/file/532575/SFR23_2016_Text.pdf

Department for Education (DfE) (2017a). *Provision for children under five years of age in England, January 2017.* SFR 29/2017, 29 June, 2017. London: DfE.

https://www.gov.uk/government/uploads/system/uploads/attachment_data/file/622632/SFR29_2017_Text.p_df

Department for Education (2017b). *Study of Early Education and Development: Good Practice in Early Education*. January 2017. London: DfE. <u>https://www.gov.uk/government/uploads/system/uploads/attachment_data/file/586242/SEED___Good_Pract</u> ice in Early Education - RR553.pdf

Dunning, T. (2012). *Natural experiments in the social sciences: A design-based approach*. Cambridge, UK: Cambridge University Press.

Elliot, C., Smith, P. & McCulloch, K. (2011). *British Ability Scales Third Edition (BAS III)*. Windsor: GL-Assessment.

Eryigit-Madzwamuse, S., & Barnes, J. (2014). Patterns of childcare arrangements and cognitive development. *Journal of Child and Adolescent Behavior, 2*(5).

European Commission, Directorate-general for Education, Youth, Sport and Culture. (2014). Study of the effective use of early childhood education and care (ECEC) in preventing early school leaving (ESL). Brussels: European Commission. http://bookshop.europa.eu/en/study-on-the-effective-use-of-early-childhood-education-and-care-ecec-in-preventing-early-school-leaving-esl--pbNC0414322/

Goodman R. (1997). The Strengths and Difficulties Questionnaire: A research note. *Journal of Child Psychology and Psychiatry*, 38 (5), 581-586.

Hansen, K and Hawkes, D. (2009). Early Childcare and Child Development. *Journal of Social Policy*, 38, pp 211-239 doi:10.1017/S004727940800281X

Harris, F., Law, J., & Roy, P. (2005). *The third implementation of the Sure Start Language Measure*. SSU/2005/Fr/014. London, DCSF. http://webarchive.nationalarchives.gov.uk/20130401151715/http://www.education.gov.uk/publications/eOrd eringDownload/SSU-2005-SF-014.pdf

Heckman, J. J. (2006). Skill formation and the economics of investing in disadvantaged children. *Science*, *312*(5782), 1900-1902

Hesterberg, T., *Combining multiple imputation t, chi-square, and F inferences . Research report No 75.* Seattle, WA; MathSoft, 1998. <u>http://www.uvm.edu/~dhowell/StatPages/Missing_Data/tech75-mi-inference.pdf</u>

Hogan, A.E., Scott, K.G., & Bauer, C.R. (1992). The Adaptive Social Behavior Inventory (ASBI): A new assessment of social competence in high-risk three-year-olds. *Journal of Psychoeducational Assessment*, 10, 230-239.

Honaker J, King G, Blackwell M. Amelia II (R package) 2010. <u>http://cran.r-project.org/web/packages/Amelia/index.html</u>.

Huskinson, T., Kostadintcheva, K., Greevy, H., Salmon, C., Dobie, S., Medien K., with Gilby, N., Littlewood M., & D'Souza, J. (2014). *Childcare and Early years Survey of Parents 2012 to 2013*. SFR 06/2014, January 2014. London: DfE. https://www.gov.uk/government/uploads/system/uploads/attachment_data/file/275992/SFR06-2014_Childcare_and_Early_Years_Survey_of_Parents_2012-13_final.pdf

Huskinson, T., Hobden, S., Oliver, D., Keyes, J., Littlewood, M., Pye, J., & Tipping, S. (2016). *Childcare and early years survey of parents 2014-2015*. London; DfE.

Huston, A. C., Bobbitt, K. C., & Bentley, A. (2015). Time spent in child care: How and why does it affect social development? *Developmental Psychology*, *51*(5), 621-634. doi: 10.1037/a0038951

Jaffee, S. R., Van Hulle, C., & Rodgers, J. L. (2011). Effects of nonmaternal care in the first 3 years on children's academic skills and behavioral functioning in childhood and early adolescence: A sibling comparison study. *Child Development, 82*(4), 1076-1091.

Karoly, L. A., Greenwood, P. W., Everingham, S. S., Houbé, J., Kilburn, M. R., Rydell, C. P., . . . Chiesa, J. (1998). *Investing in our children: What we know and don't know about the costs and benefits of early childhood interventions*. Santa Monica, CA: RAND.

Kessler, R.C., Andrews, G., Colpe, .et al (2002). Short screening scales to monitor population prevalences and trends in non-specific psychological distress. *Psychological Medicine*, 32, 959-956.

Lee, V. E., Brooks-Gunn, J., & Schnur, E. (1988). Does Head Start work? A 1-year follow-up comparison of disadvantaged children attending Head Start, no preschool, and other preschool programs. *Developmental Psychology*, *24*(2), 210-222.

Lefebvre, P., & Merrigan, P. (2002). The effect of childcare and early education arrangements on developmental outcomes of young children. *Canadian Public Policy/Analyse de Politiques, 28*(2), 159-186. doi: 10.2307/3552323

Loeb, S., Bridges, M., Bassok, D., Fuller, B., & Rumberger, R. W. (2007). How much is too much? The influence of preschool centers on children's social and cognitive development. *Economics of Education Review*, *26*(1), 52-66.

Love, J. M., Harrison, L., Sagi-Schwartz, A., Van IJzendoorn, M. H., Ross, C., Ungerer, J. A., . . . Brooks-Gunn, J. (2003). Child care quality matters: How conclusions may vary with context. *Child Development*, *74*(4), 1021-1033.

Matheny A P, Wachs T, Ludwig J L, Phillips K. (1995), Bringing order out of

chaos: Psychometric characteristics of the Confusion, Hubbub and Order Scale. *Journal of Applied Developmental Psychology*, 16, 429-444.

McCartney, K., Burchinal, M., Clarke-Stewart, A., Bub, K. L., Owen, M. T., & Belsky, J. (2010). Testing a series of causal propositions relating time in child care to children's externalizing behavior. *Developmental Psychology*, *46*(1), 1

Meadows, P. & NESS team (2006). Cost-effectiveness of Implementing SSLPS: An Interim Report. Research Report NESS/2006/FR/015. London: Department for Education and Skills. <u>http://www.ness.bbk.ac.uk/cost-effectiveness/documents/1240.pdf</u>

Melhuish, E. (2010). Why children, parents and home learning are important. In K. Sylva, E. Melhuish, P. Sammons, I. Siraj-Blatchford & B. Taggart (Eds.), *Early Childhood Matters: Evidence from the Effective Pre-school and Primary Education Project*. London: Routledge.

Melhuish E. C. (2011). Preschool matters. Science, 333, 299-300.

Melhuish, E. C., Lloyd, E., Martin, S., & Mooney, A. (1990). Type of childcare at 18 months: II relations with cognitive and language development. *Journal of Child Psychology and Psychiatry*, *31*(6), 861-870.

Melhuish, E. C., Sylva, K., Sammons, P., Siraj-Blatchford, I., & Taggart, B. (2001). *The Effective Provision of Pre-school Education Project, Technical Paper 7: Social/behavioural and cognitive development at 3-4 years in relation to family background.* London: Institute of Education/DfES.

Melhuish, E. C. (2004). A literature review of the impact of early years provision on young children, with emphasis given to children from disadvantaged backgrounds. London: National Audit Office. <u>http://media.nao.org.uk/uploads/2004/02/268_literaturereview.pdf</u>

Melhuish, E., Quinn, L., Hanna, K., Sylva, K., Siraj-Blatchford, I., Sammons, P. & Taggart, B. (2006) *The Effective Pre-school Provision in Northern Ireland Project, Summary Report.* Belfast, N.I.: Stranmillis University Press. http://www.deni.gov.uk/researchreport41.pdf

Melhuish, E.C., Sylva, K., Sammons, P., Siraj-Blatchford, I., Taggart, B., & Phan, M. (2008a) Effects of the Home Learning Environment and preschool center experience upon literacy and numeracy development in early primary school. *Journal of Social Issues, 64,* 95-114.

Melhuish, E. Belsky, J., Leyland, A.H., Barnes, J. & NESS Team (2008b). Effects of fullyestablished Sure Start Local Programmes on 3-year-old children and their families living in England: a quasi-experimental observational study. *Lancet*, *372*, 1641-1647. Melhuish, E., Ereky-Stevens, K., Petrogiannis, K., Ariescu, A., Penderi, E., Rentzou, K., Tawell, A., Slot, P., Broekhuizen, M., & Leseman, P. (2015). A review of research on the effects of early childhood Education and Care (ECEC) upon child development. CARE project; Curriculum Quality Analysis and Impact Review of European Early Childhood Education and Care (ECEC). <u>http://ecec-care.org/resources/publications/</u>

Melhuish, E., Quinn, L., Sylva, K., Sammons, P., Siraj-Blatchford, I., and Taggart, B. (2010). Pre-school Experience and Key Stage 2 performance in English and Mathematics. Belfast: DfE, Northern Ireland. <u>www.deni.gov.uk/no_52_2010.pdf</u>

Melhuish, E., Quinn, L., Sylva, K., Sammons, P., Siraj-Blatchford, I., & Taggart, B. (2012). Preschool affects longer term literacy and numeracy: results from a general population longitudinal study in Northern Ireland. *School Effectiveness and School Improvement: An International Journal of Research, Policy and Practice*, *24*, 234-250.

Millennium Cohort Study, ed. K. Hansen (2010). A guide to the datasets, fifth edition. Centre for Longitudinal Studies, Institute of Education, University of London. <u>http://www.cls.ioe.ac.uk/library-</u> media%5Cdocuments%5CMCS%20Guide%20to%20the%20Datasets%20v5.pdf

Muennig, P., Schweinhart, L., Montie, J., & Neidell, M. (2009). Effects of a prekindergarten educational intervention on adult health: 37-year follow-up results of a randomized controlled trial. *American Journal of Public Health*, *99*(8), 1431-1437. doi: 10.2105/AJPH.2008.148353

NESS (2005). *Early impacts of Sure Start Local Programmes on children and families. Sure Start Report 13*. London: Department for Education and Skills. <u>http://www.ness.bbk.ac.uk/impact/documents/1183.pdf</u>

NICHD Early Child Care Research Network. (2000). The relation of child care to cognitive and language development. *Child Development, 71*, 960-980.

OECD. (2004). *Learning for tomorrow's world: First results from Pisa 2003*. Paris: Organisation For Economic Co-operation And Development (OECD)/UNESCO.

OECD. (2006). *Early childhood education and care*. Paris: OECD Publishing.

OECD. (2011). *Pisa in focus 2011/1: Does participation in pre-primary education translate into better learning outcomes at school?* Paris: OECD Publishing.

OECD (2016). Who uses childcare? Background brief on inequalities in the use of formal early childhood education and care (ECEC) among very young children. Paris: OECD Publishing. <u>https://www.oecd.org/els/family/Who_uses_childcare-</u> Backgrounder_inequalities_formal_ECEC.pdf Oden, S., Schweinhart, L., Weikart, D., Markus, S., & Xie, Y. (1996). *Summary of the long term benefits of Head Start study.* Head Start Third National Research Conference, Washington, DC.

Pianta, R. C. (2001). The Student-Teacher Relationship Scale. Odessa FL: PAR.

Ramey, C. T., Campbell, F. A., Burchinal, M., Skinner, M. L., Gardner, D. M., & Ramey, S. L. (2000). Persistent effects of early childhood education on high-risk children and their mothers. *Applied Developmental Science*, *4*(1), 2-14.

Reynolds, A. J., Temple, J. A., Ou, S.-R., Arteaga, I. A., & White, B. A. B. (2011). Schoolbased early childhood education and age-28 well-being: Effects by timing, dosage, and subgroups. *Science*, 333(6040), 360-364. doi: 10.1126/science.1203618

Rubin, D. B. (1987). *Multiple imputation for nonresponse in surveys*. Chichester: Wiley.

Sammons, P., Sylva, K., Melhuish, E., Taggart, B., Elliot, K., & Siraj-Blatchford, I. (2002). *The Effective Provision of Pre-School Education (EPPE) Project: Measuring the impact of pre-school on children's cognitive progress over the pre-school period*. London: Institute of Education, University of London/ Department for Education and Skills.

Sammons, P., Sylva, K., Melhuish, E., Siraj-Blatchford, I., Taggart, B., & Elliot, K. (2003). Measuring the impact of pre-school on children's social/behavioural development over the pre-school period. *The Effective Provision of Pre-School Education (EPPE) Project. Technical Paper 8b. University of London, Institute of Education. London.*

Smith, R., Purdon, S., Schneider, V., La Valle, I., Wollny, I., Owen, R., . . . Lloyd, E. (2009). *Early education pilot for two year old children: Evaluation*. London: DCSF.

Solheim, E., Wichstrøm, L., Belsky, J., & Berg-Nielsen, T. S. (2013). Do time in child care and peer group exposure predict poor socioemotional adjustment in Norway? *Child Development*, *84*(5), 1701-1715.

Speight, S., Smith, R., Lloyd, E., and Coshall, C. (2010a) *Families Experiencing Multiple Disadvantage: Their Use of and Views on Childcare Provision*, Research Report DCSF-RR191, London: Department for Children, Schools and Families.

Speight, S., Smith, R., Lloyd, E., and Coshall, C. (2010b) *Towards Universal Early Years Provision: Analysis of Take-up by Disadvantaged Families From Recent Annual Childcare Surveys*, DfE Research Report DFE-RR066. London: DfE.

Speight, S., Maisey, R., Chanfreau, J., Haywood, S., Lord C., and Hussey, D. (2015). *Study of Early Education and Development: Baseline survey of families. Research Report, July 2015.* DFE-RR480. ISBN: 978-1-78105-509-0. London: DfE. <u>http://www.seed.natcen.ac.uk/media/5645/Study_of_early_education_and_development_survey_of_familie</u> <u>s.pdf</u> Stein, A., Malmberg, L-E., Leach, P., Barnes, J., Sylva, K. and the FCCC Team. (2013) The Influence of Different Forms of Early Childcare on Children's Emotional and Behavioural Development. *Child: Care, Health and Development,* 39(5):676-87. doi: 10.1111/j.1365-2214.2012.01421.x

Stipek, D. J., & Ryan, R. H. (1997). Economically disadvantaged preschoolers: Ready to learn but further to go. *Developmental Psychology*, *33*(4), 711.

Sylva, K., Melhuish, E., Sammons, P., Siraj-Blatchford, I., and Taggart, B. (2004). *Effective Pre-school Provision*. London: Institute of Education.

Sylva, K., Melhuish, E., Sammons, P., Siraj-Blatchford, I., & Taggart, B. (2008). Final report from the primary phase: Pre-school, school and family influences on children's development during Key Stage 2 (7-11). Nottingham, United Kingdom: Department for Children, Schools and Families.

Sylva, K., Melhuish, E., Sammons, P., Siraj-Blatchford, I., & Taggart, B. (2010). *Early childhood matters: Evidence from the effective pre-school and primary education project*. Oxon: Routledge.

Sylva, K., Melhuish, E. C., Sammons, P., Siraj-Blatchford, I., Taggart, B., Toth, K., ... & Welcomme, W. (2012). Effective pre-school, primary and secondary education 3-14 project (EPPSE 3-14)-Final report from the Key Stage 3 phase: influences on students' development from age 11-14.

UNICEF Innocenti Research Centre. (2008). The child care transition. A league table of early childhood education and care in economically advanced countries. Florence, Italy: UNICEF.

Wylie, C., Hodgen, E., Ferral, H., & Thompson, J. (2006). *Contributions of early childhood education to age-14 performance*. Wellington, New Zealand: Ministry of Education. <u>www.educationcounts.govt.nz/___data/assets/pdf_file/0003/7716/Contributions-of-ECE-to-age-14-Performance.pdf</u>

Yamauchi, C., & Leigh, A. (2011). Which children benefit from non-parental care? *Economics of Education Review, 30*(6), 1468-1490.

Yoshikawa, H., Weiland, C., Brooks-Gunn, J., Burchinal, M. R., Espinosa, L. M., Gormley, W. T., . . . Zaslow, M. J. (2013). Investing in our future: The evidence base on preschool education. Ann Arbor, MI/ New York, NY: Society for Research in Child Development/ Foundation for Child Development.

Zachrisson, H. D., Dearing, E., Lekhal, R., & Toppelberg, C. O. (2013). Little evidence that time in child care causes externalizing problems during early childhood in Norway. *Child Development*, *84*(4), 1152-1170.



© NatCen Social Research & University of Oxford 2021

Reference: DFE-RR706

ISBN: 978-1-78105-783-4

The views expressed in this report are the authors' and do not necessarily reflect those of the Department for Education.

Any enquiries regarding this publication should be sent to us at: ey.analysisandresearch@education.gov.uk or www.education.gov.uk/contactus

This document is available for download at <u>www.gov.uk/government/publications</u>