Royal Navy and Royal Marines Monthly Personnel Situation Report for 1 January 2017



(Published 09 February 2017)

Statistical Release

Issued by: Defence Statistics

The statistician responsible for this report is the Defence Statistics (Navy) Head of Branch.

Email:

Defstrat-stat-navy-hd@mod.uk

If you would like to be informed by email of updates to this publication please subscribe via email: Defstrat-stat-Navy@mod.uk

We welcome feedback, comments and queries on this report. Please contact us on the above email

The Background Quality Report for this publication can be found at:

<u>Background Quality Report</u>

Links to other publications which may be of interest

UK Armed Forces Monthly
Personnel Statistics This publication
provides information on the number
of Military Personnel in (defined as
the strength), joining (intake) and
leaving (outflow) the UK Armed
Forces. Detail is provided for both
the Full-time Armed Forces and
Reserves

Royal Navy Quarterly Pocket Brief This quarterly publication contains information on strengths, requirements, intakes and outflows from the Royal Navy service

This publication is a monthly report providing information on the number of Royal Navy and Royal Marine personnel joining and leaving the Regular service. It also shows the strengths of the Regular and Full Time Reserves Service (FTRS) Royal Navy and Royal Marines by rank and Length of Service. This publication is complemented by the Royal Navy Quarterly Pocket Brief which also shows breakdown of ethnicity in the RN/RM, Army and RAF.

Information about some of the tables used in this report The Royal Marine Aircrew-men are included with Warfare (Air); Royal Marine Medical Assistants are included with Medical. Where an RM/RN total split is given they are included with the RM. Warfare Officers include Royal Marine pilots. From August 2015 Communication and Information Specialists are now counted towards Engineer Technician (Weapon Engineer) having moved from Warfare branch. This has implications for tables 1a, 9b, 10b and 12b. FTRS are only included in table 1, unless otherwise stated.

Voluntary Outflow (VO) Voluntary Outflow exit rates are calculated using the 12 month total VO divided by the average strength, which is calculated using a 12 month centered rolling average. This centres the data and gets a midpoint month. 13 months of strengths are used, starting mid-way through one month and ending mid-way through the same month a year later. This way the moving average VO rate falls on a specific month rather than being in between months.

Key points for January 2017

Strengths

- The trained regular strength of the RN/RM including FTRS Regulars was 29,500 giving a deficit of 2.2% against the liability as shown in Table 1a.
- The trained regular strength excluding FTRS regulars was 29,190, an increase of 50 from the previous month, also shown in Table 1a.

Outflows

• The total outflow from the trained regular strength excluding FTRS, was 2,400 in the 12 months to 1 January 2017, made up of 2,050 Ratings and 360 Officers as shown in Tables 9a and 9b.

Royal Navy and Royal Marines Monthly Personnel Situation Report - Contents List

Summary of NATO Ranks

Glossary of Terms and Definitions used within this publication

Revisions

Data Sources

Data Issues - Strengths and Weaknesses

Rounding Policy

Liability

Feedback

Current and Historic Trained Strengths

- 1a. Trained strengths and liability
- 1b. Summary of RN/RM strengths by service and arm
- 1c. Graph of historic Trained Regular strengths and liability by Quarter
- 1d. Graph of recent Trained Regular strengths and liability by Month

Trained strengths by Branch, Specialisation and Arm

- 2a. Trained Regular Officer strengths and liability by Branch, Specialisation and Arm
- 2b. Trained Regular Ratings strengths and liability by Branch, Specialisation and Arm
- 2c. FTRS Officers (Regular and Non Regular) strengths by Branch, Specialisation and Arm
- 2d. FTRS Ratings (Regular and Non Regular) strengths by Branch, Specialisation and Arm

Trained Regular strengths by Branch and Paid Rank

- 3a. Trained Regular Officer strengths and liability by Branch and Paid Rank
- 3b. Trained Regular Ratings strengths and liability by Branch and Paid Rank
- 3c. Graphs of Trained Regular Officer surplus/deficit by Paid Rank
- 3d. Graphs of Trained Regular Ratings surplus/deficit by Paid Rank
- 3e. FTRS Officer (Regular and Non Regular) strengths by Branch and Paid Rank
- 3f. FTRS Ratings (Regular and Non Regular) strengths by Branch and Paid Rank

Trained Regular strengths by Branch Specialisation, Arm and Paid Rank

- 4a. (GS) Trained Regular Officer General Service strengths by Branch, Specialisation, Arm and Paid Rank
- 4a. (SM) Trained Regular Officer Submarine strengths by Branch, Specialisation, Arm and Paid Rank
- 4a. (FAA) Trained Regular Officer Fleet Air Arm Branch, Specialisation, Arm and Paid Rank
- 4b. (GS) Trained Regular Ratings General Service strengths by Branch, Specialisation, Arm and Paid Rank
- 4b. (SM) Trained Regular Ratings Submarine strengths by Branch, Specialisation, Arm and Paid Rank
- 4b. (FAA) Trained Regular Ratings Fleet Air Arm strengths by Branch, Specialisation, Arm and Paid Rank

Untrained Regular strengths by branch and Paid Rank

- 5a. Untrained Regular Officer strengths by Branch and Paid Rank
- 5b. Untrained Regular Ratings strengths by Branch and Paid Rank

Trained Regular strengths by Top Level Budget (TLB) and Paid Rank

6a. Trained Regular strength by TLB and Paid Rank

Trained Regular length of service (LoS)

- 7a. Trained Regular length of service by rank
- 7b. Graph of Trained Regular Officer length of service by paid rank split by RN and RM
- 7c. Graph of Trained Regular Rating length of service by paid rank split by RN and RM

Trained Regular outflow

- 9a. Trained Regular Officer outflow
- 9b. Trained Regular Rating outflow

Trained Regular Voluntary Outflow

- 10a. Trained Regular Officer voluntary outflow exits by Paid Rank
- 10b. Trained Regular Rating voluntary outflow exits by Paid Rank

Trained regular promotion to Substantive Rank

- 11a. Trained Regular Officer promotions to Substantive Rank
- 11b. Trained Regular Ratings promotions to Substantive Rank

Gains to the Trained Strength (GTS)

- 12a. Gains to the Officer Trained strength by Branch
- 12b. Gains to the Ratings trained strength by Branch and Specialisation

Trained Intake from 'Civil Life' or 'Another Service'

• 13a. Trained intake to the regular service

Summary of NATO Ranks

	Officers										
NATO Rank	Royal Navy	Royal Marines	Army	RAF							
OF10	Admiral of The Fleet	N/A	Field Marshal	Marshal of the RAF							
OF9	Admiral of The Fleet	General	General	Air Chief Marshal							
OF8	Vice Admiral	Lieutenant General	Lt – General	Air Marshal							
OF7	Rear Admiral	Major General	Major General	Air Vice Marshal							
OF6	Commodore	Brigadier	Brigadier	Air Commodore							
OF5	Captain	Colonel	Colonel	Group Captain							
OF4	Commander	Lt Colonel	Lt Colonel	Wing Commander							
OF3	Lieutenant Commander	Major	Major	Squadron Leader							
OF2	Lieutenant	Captain	Captain	Flight Lieutenant							
OF1	Sub-Lieutenant	Lieutenant / 2 nd Lieutenant	Lieutenant / 2 nd Lieutenant	Flying Officer / Pilot Officer							
OFD	Officer Designate	Officer Designate	N/A	N/A							

	Ratings										
NATO Rank	Royal Navy	Royal Marines	Army	RAF							
OR9	Warrant Officer 1	Warrant Officer 1	Warrant Officer 1	Warrant Officer							
OR8	Warrant Officer 2	Warrant Officer 2	Warrant Officer 2	N/A							
OR7	Chief Petty Officer	Colour Sergeant	Staff Sergeant	Flight Sergeant							
OR6	Petty Officer	Sergeant	Sergeant	Sergeant							
OR5	N/A	N/A	N/A	N/A							
OR4	Leading Rate	Corporal	Corporal	Corporal							
OR3	N/A	Lance Corporal	Lance Corporal	N/A							
OR2	Able Rate	Marine (1 st Class)	Private	JT/LAC/SAC/AC							
OR1*	Ordinary Rate / Junior	Marine (2 nd Class) / Junior	N/A	N/A							

^{*} Now obsolete

Glossary of Terms and Specialisations used within this publication

Term	Definition
Officer	An officer is a member of the Armed Forces holding the Queen's Commission to lead and command elements of the forces. Officers form the middle and senior management of the Armed Forces. This includes ranks from Sub-Lt/2nd Lt/Pilot Officer up to Admiral of the Fleet/Field Marshal/Marshal of the Royal Air Force, but excludes Non-Commissioned Officers
Other Ranks /	Other Ranks are members of the Royal Marines who are not Officers (but
Ratings	Other Ranks do include Non-Commissioned Officers). The equivalent group in the Royal Navy is known as "Ratings".
Ministry of Defence	The Ministry of Defence (MOD) is the United Kingdom government department responsible for the development and implementation of government defence policy and is the headquarters of the UK Armed Forces. The principal objective of the MOD is to defend the United Kingdom and its interests. The MOD also manages day to day running of the armed forces, contingency planning and defence procurement.
RNR	Royal Naval Reserve is the Volunteer Reserve element of the Royal Navy. Together with the Royal Marine Reserve they make up the Maritime Reserve.
RMR	Royal Marine Reserve is the Volunteer Reserve element of the Royal Marines. Together with the Royal Naval Reserve they make up the Maritime Reserve .
Maritime Reserve	Is the Volunteer Reserve element of the Naval Service that count towards the Future Reserve 2020 (FR20) programme. They comprise the Royal Naval Reserve and the Royal Marine Reserve and include mobilised and High Readiness Maritime Reserve personnel, plus Maritime Reserve personnel serving on FTRS and ADC contracts. The FR20 Trained Strength target for the Maritime Reserve is 3,100.
FTRS	FTRS (Full-Time Reserve Service) are personnel who fill Service posts for a set period on a full-time basis (this is different from mobilisation) while being a member of one of the Reserve Forces, either as an ex-regular or as a volunteer.
FTRS Regular FTRS Non Regular Transfer Trainees GS SM	Each Service uses FTRS personnel differently. The Naval Service predominantly uses FTRS to backfill gapped regular posts. However, they do have a small number of FTRS personnel that are not deployable for operations overseas. FTRS Personnel counted against the Regular Liability FTRS Personnel not counted against the Regular Liability Trained Personnel undergoing further training in an alternative discipline General Service - Surface Fleet Submarine Service

FAA Fleet Air Arm – The Royal Navy's Aviation branch.

VO Voluntary Outflow - all voluntarily generated exits from trained personnel
TX Time Expiry - personnel who leave service at the end of their engagement
OW Other Wastage - outflow from trained strength due to a number of reasons,

including (but not limited to) disciplinary, death, medical

JPA Joint Personnel Administration: the system used by the Armed Forces to deal

with matters of pay, leave and other personnel administrative tasks. JPA

replaced the Naval Service IT system in November 2006

QARNNS Queen Alexandra's Royal Naval Nursing Service - the Nursing branch of the

Royal Navy which work alongside the Royal Navy Medical branch

Strength The number of personnel (for each Service, strength is partially determined by

its requirement)

Trained Strength Comprises military personnel who have completed Phase 1 and Phase 2 training:

Phase 1 training includes all new entry training to provide basic military skills

Phase 2 training includes initial individual specialisation, sub-specialisation and
technical training following Phase 1 training prior to joining the trained strength

Untrained Strength Comprises military personnel who have yet to complete Phase 2 training

Outflow Tables 9a, 9b, 10a, 10b

The outflow tables presented in this report give a true reflection of the number of service personnel who have left the Royal Navy or the Royal Marines. Where a breakdown of outflow by branch is given, Royal Marine Aircrew-men are included with Warfare (Air) and Royal Marine Medical Assistants are included with Medical. Warfare Officers include Royal Marine pilots. The figures at the top of each of the tables show how many personnel have left the Royal Navy or the Royal Marines in total and therefore in these data they are included with the Royal Marines.

The very top line of each table shows the sum of the exits from the Royal Navy and the Royal Marines. As a result, this total figure includes the number of people who have transferred between the Royal Navy and Royal Marines. The UK Armed Forces Monthly Personnel Statistics, produced by Defence Statistics (Tri Service) reports on the total number of outflows from each of the three services (Royal Navy and Royal Marines are reported together as a single service) in tables 5c and 5d. Since the Tri Service report does not include transfers between the Royal Navy and the other services, the figures reported will differ between the two publications, with the UK Armed Forces Monthly Personnel Statistics indicating a lower number of outflows.

Background Information

Revisions

Corrections to the published statistics will be made if errors are found, or if figures change as a result of improvements to methodology or changes to definitions. When making corrections, we will follow the Ministry of Defence Statistics Revisions and Corrections Policy. All corrected figures will be identified by the symbol "r", and an explanation will be given of the reason for and size of the revision. Corrections which would have a significant impact on the utility of the statistics will be corrected as soon as possible, by reissuing the publication. Minor errors will also be corrected, but for convenience these corrections may be timed to coincide with the next release of the publication.

Marked figures in table 1a have been revised to represent Defence Planning Liability 2016, which was in use from April 2016 and is therefore the appropriate liability against which to measure 1 April 2016 strength. This is consistent with the UK Armed Forces Monthly Service Personnel Statistics.

Data Sources

Royal Navy/ Royal Marines statistics prior to March 2006 are compiled from pay records held by the Service Personnel and Veterans Agency (SPVA, formerly the Armed Forces Personnel Administration Agency). In March 2006 the transfer of all Regular Service personnel records to the Joint Personnel Administration (JPA) system began. Statistics are compiled from JPA for the Royal Navy/ Royal Marines from November 2006.

Rounding Policy

All totals are rounded as a means of disclosure control and to improve the clarity of outputs, therefore totals may not equal the sum of their parts. All numbers are rounded to the nearest 10 with numbers ending in 5 rounded to the nearest multiple of 20 to avoid bias. Numbers that would be rounded to 0 are represented by '~'.

Liability

Liability is also known as requirement. The liability used in this publication is taken from the Planning Liability PL 2-16, scaled to Defence Planning Liability 2016.

Feedback

At Defence Statistics we welcome feedback on our statistical products, if you have any comments or questions about this publication or about the statistics produced by Defence Statistics in general, please contact us as follows:

Contact: **Defence Statistics**

Email: <u>DefStrat-Stat-Navy@mod.uk</u>

Visit our website: www.gov.uk/organisations/ministry-of-defence/about/statistics

		Apr-13	Apr-14	Apr-15	Apr-16		Jul-16	Aug-16	Sep-16	Oct-16	Nov-16	Dec-16	Jan-17
	RN/RM Regulars	31,280	30,310	29,800	29,400		29,340	29,360	29,200	29,200	29,130	29,140	29,190
	FTRS "Regulars" *	150	200	250	310		310	320	320	310	310	310	310
	FTRS "Non-Regulars" *	250	300	350	380		410	410	420	430	440	450	450
	,					,							
Total	RN/RM Strength	31,420	30,510	30,060	29,700		29,650	29,680	29,520	29,520	29,440	29,450	29,500
	Royal Navy	24,430	23,260	22,790	22,510		22,490	22,510	22,390	22,400	22,350	22,350	22,400
	Royal Marines	6,850	7,050	7,020	6,880		6,850	6,850	6,810	6,800	6,780	6,790	6,790
	FTRS "Regulars" *	150	200	250	310		310	320	320	310	310	310	310
	Liability	30,530	30,340	30,280	30,100		30,120	30,130	30,140	30,150	30,160	30,170	30,180
	Regular Surplus/Deficit	750	-40	-480	-700		-780	-770	-940	-950	-1,030	-1,020	-990
	Regular Surplus/Deficit (%)	2.4%	-0.1%	-1.6%	-2.3%		-2.6%	-2.6%	-3.1%	-3.1%	-3.4%	-3.4%	-3.3%
	Total Surplus/Deficit	890	160	-230	-400		-480	-450	-620	-640	-710	-710	-670
	Total Surplus/Deficit (%)	2.9%	0.5%	-0.7%	-1.3%		-1.6%	-1.5%	-2.1%	-2.1%	-2.4%	-2.4%	-2.2%
Officers		6,240	6,100	6,000	5,920		5,950	5,920	5,890	5,900	5,880	5,890	5,930
	Royal Navy	5,400	5,250	5,150	5,040		5,080	5,060	5,030	5,050	5,030	5,010	5,040
	Royal Marines General Service	750	750	750	750		740	730	730	720	720	750	740
	Royal Marines Band Service	10	10	10	10		10	10	10	10	10	10	10
	Transfer Trainees	10	10	10	10		10	10	10	10	10	10	20
	FTRS "Regulars" *	60	80	80	100		100	100	100	100	100	100	110
	Liability	5,810	5,850	5,950	5,940		5,940	5,870	5,870	5,870	5,870	5,870	5,860
	Surplus/Deficit	420	240	60	-20		10	50	30	40	10	20	60
	Surplus/Deficit (%)	7.3%	4.1%	1.0%	-0.3%		0.1%	0.9%	0.4%	0.6%	0.2%	0.4%	1.1%
Ratings		25,190	24,410	24,050	23,780		23,700	23,760	23,620	23,610	23,570	23,560	23,570
	Warfare (General Service)	4,720	4,480	4,450	3,840		3,820	3,840	3,820	3,820	3,810	3,830	3,830
	Warfare (Submarine)	790	760	780	570		570	580	570	560	560	560	570
	Warfare (Air)	730	690	690	660		660	660	660	660	660	650	650
	Engineering (General Service)	4,100	3,740	3,540	4,230		4,210	4,220	4,200	4,230	4,220	4,250	4,270
	Engineering (Submarine)	2,060	1,970	1,920	2,070		2,090	2,100	2,090	2,090	2,090	2,090	2,090
	Engineering (Air)	3,110	3,030	2,970	2,880		2,810	2,810	2,790	2,780	2,770	2,760	2,760
	Logistics	2,680	2,630	2,560	2,480		2,480	2,480	2,470	2,470	2,460	2,460	2,450
	Medical	920	900	890	880		860	860	850	850	850	840	830
	Royal Marines General Service	5,630	5,720	5,700	5,590		5,570	5,580	5,540	5,530	5,520	5,500	5,510
	Royal Marines Band Service	340	340	340	340		340	340	340	340	340	340	340
	FTRS "Regulars" *	90	120	170	210		210	220	210	210	210	210	200
	Unknown	-	-	-	-		-	-	-	-	-	-	-
	Transfer Trainees	30	30	40	40		80	80	80	80	70	70	80
	Liability	24,720	24,490	24,340	24,160		24,180	24,270	24,270	24,280	24,290	24,300	24,310
	Surplus/Deficit	470	-80	-280	-380		-480	-500	-650	-670	-720	-740	-740
1	Surplus/Deficit (%)	1.9%	-0.3%	-1.2%	-1.6%		-2.0%	-2.1%	-2.7%	-2.8%	-3.0%	-3.0%	-3.0%

From Jan 10 and elsewhere in this document, liability split by Officer/Rating, Branch & Spec is taken from the relevant Planning Liability (currently PL 2-16) scaled to DP16. Monthly liability figures are calculated using a straight line interpolation between the relevant April points (currently April 2016 and April 2017).

* In this table only, the FTRS Strength has been split into those that are counted against the Regular liability (FTRS "Regulars"), and those that are not (FTRS "Non-Regulars").

1b Summary of Royal Navy and Royal Marines Strength by Service and Arm

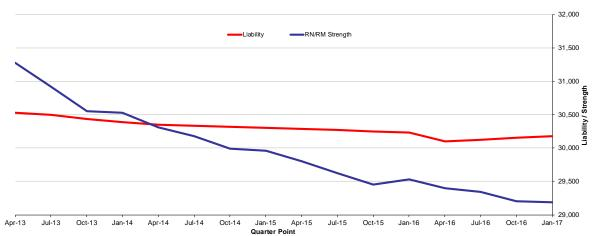
Total	29,500
Royal Navy	22,670
Royal Marines	6,830

	Officers	Ratings
Total	5,930	23,570
Royal Navy	5,160	17,510
Royal Marines	770	6,060

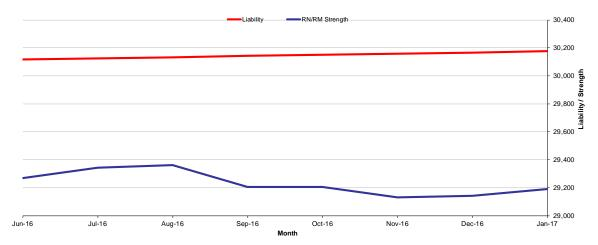
	GS	SM	FAA
Total	20,830	4,050	4,620
Royal Navy	14,070	4,050	4,550
Royal Marines	6,760	-	80

The strength shown is the total trained Regular and FTRS Regular Personnel RN/RM figures are the Royal Navy and Royal Marines combined

1c Historic Trained Regular Royal Navy and Royal Marines Strengths and Liability by Quarter



1d Recent Trained Regular Royal Navy and Royal Marines Strengths and Liability by Month



2a Trained Regular Royal Navy and Royal Marine Officer Strengths* and Liability** by Branch, Specialisation and Arm

Branch	Specialisation	GS	SM	FAA	Total	Liability St	urplus/Defici
Total		3,820	830	1,150	5,800	5,860	-60
Warfare		1,350	300	880	2,530	2,610	-80
	Air Traffic Control	-	-	70	70		
	Aviation	-	-	40	40		
	Communications	30	-	-	30		
	Intelligence Officer	130	-	-	130		
	Fighter Controller	40	-	-	40		
	General Service Warfare	320	-	-	320		
	Hydrographic/Meteorological Mine Clearance Diver	180 70	-	-	180 70		
	Mine Warfare	20	-	-	20		
	Observer	20		310	310		
	Pilot	_	_	430	430		
	RM Pilot	_	_	30	30		
	Principal Warfare Officer (PWO)	220	_	-	220		
	PWO (Above Water)	150	_	-	150		
	PWO (Communications)	60	_	-	60		
	PWO (Navigation)	70	-	-	70		
	PWO (Under Water)	80	-	-	80		
	Royal Naw Police	20	-	-	20		
	Submariner	-	300	-	300		
	Unspecified	-	-	-	-		
Engineer		820	440	270	1,530	1,590	-60
	Air Engineer	-	-	270	270		
	Engineer (Information Systems)	40	-	-	40		
	Engineer (Info Systems Submarines)		~	-	~		
	Engineer (Training Manager)	190	-	-	190		
	Eng (Training Manager Submarines)	-	20	-	20		
	Marine Engineer	250	-	-	250		
	Marine Engineer (Submarines)	330	230	-	230 330		
	Weapons Engineer Weapons Engineer (Submarines)	330	180	-	180		
	Unspecified	-	-	-	-		
Logistics		420	100		520	480	40
Logistics	Barrister	40	~		40	400	40
	Chartered Management Accountant	20	~	_	20		
	Logistics	370	100	_	460		
	Logistics Family Services	~	-	-	~		
Medical		440	_	_	440	430	10
	Medical Officer	260	-	-	260		
	Medical Services	60	-	-	60		
	Dental Services	40	-	-	40		
	QARNNS	80	-	-	80		
Chaplain		60	-	-	60	60	-
Royal Marines		720	_	_	720	700	30
	Band Service	10	-	-	10		
	General Service	710			710		

^{*} The Trained Strength shown in this table does not include the Transfer Trainee Strength, hence the slightly lower figures.

^{**} Smoothed Planning Liability 2-16 has been used and scaled to the interpolated monthly DP16 total figure.

Total Warfare (General Service Warfare (Submarine)	Warfare Specialist (WS) WS (Above Water Tactical) WS (Above Water Warfare) WS (Under Water) WS (Electronic Warfare) Hydrographic/Meteorological (H/M) H/M (Hydrographic) H/M (Meteorological) Mine Warfare Diver Seaman Specialist Naval Airman (Photographer) Physical Training Instructor Royal Navy Police Communications Technician	16,730 3,810 - 520 440 250 350 110 90 340 650 40 200 220 220	3,140	3,420 20 	3,830 	3,980	-1,02 -15
	Warfare Specialist (WS) WS (Above Water Tactical) WS (Above Water Warfare) WS (Under Water) WS (Electronic Warfare) Hydrographic/Meteorological (H/M) H/M (Hydrographic) H/M (Meteorological) Mine Warfare Diver Seaman Specialist Naval Airman (Photographer) Physical Training Instructor Royal Navy Police Communications Technician	520 440 250 350 110 90 340 380 650 40 200 220		20	520 440 250 350 110 110 340 380 650 40 200 220	3,980	-15
Warfare (Submarine)	WS (Above Water Tactical) WS (Above Water Warfare) WS (Under Water) WS (Electronic Warfare) Hydrographic/Meteorological (H/M) H/M (Hydrographic) H/M (Meteorological) Mine Warfare Diver Seaman Specialist Naval Airman (Photographer) Physical Training Instructor Royal Naya Police Communications Technician	440 250 350 - 110 90 340 380 650 40 200 220		20	440 250 350 - 110 110 340 380 650 40 200 220		
Warfare (Submarine)	WS (Above Water Warfare) WS (Under Water) WS (Electronic Warfare) Hydrographic/Meteorological (H/M) H/M (Hydrographic) H/M (Meteorological) Mine Warfare Diver Seaman Specialist Naval Airman (Photographer) Physical Training Instructor Royal Navy Police Communications Technician	440 250 350 - 110 90 340 380 650 40 200 220		20	440 250 350 - 110 110 340 380 650 40 200 220		
Warfare (Submarine)	WS (Under Water) WS (Electronic Warfare) Hydrographic/Meteorological (H/M) H/M (Hydrographic) H/M (Meteorological) Mine Warfare Diver Seaman Specialist Naval Airman (Photographer) Physical Training Instructor Royal Navy Police Communications Technician	250 350 - 110 90 340 380 650 40 200 220		20	250 350 110 110 340 380 650 40 200 220		
Warfare (Submarine)	WS (Electronic Warfare) Hydrographic/Meteorological (H/M) H/M (Hydrographic) H/M (Meteorological) Mine Warfare Diver Seaman Specialist Naval Airman (Photographer) Physical Training Instructor Royal Naw Police Communications Technician	350 - 110 90 340 380 650 40 200 220		20	350 110 110 340 380 650 40 200 220		
Warfare (Submarine)	Hydrographic/Meteorological (H/M) H/M (Hydrographic) H/M (Meteorological) Mine Warfare Diver Seaman Specialist Naval Airman (Photographer) Physical Training Instructor Royal Naw Police Communications Technician	110 90 340 380 650 40 200 220		20	110 110 340 380 650 40 200 220		
Warfare (Submarine)	H/M (Hydrographic) H/M (Meteorological) Mine Warfare Diver Seaman Specialist Naval Airman (Photographer) Physical Training Instructor Royal Navy Police Communications Technician	90 340 380 650 40 200 220	-	20	110 340 380 650 40 200 220		
Warfare (Submarine)	H/M (Meteorological) Mine Warfare Diver Seaman Specialist Naval Airman (Photographer) Physical Training Instructor Royal Navy Police Communications Technician	90 340 380 650 40 200 220	-	20 - - - - ~	110 340 380 650 40 200 220		
Warfare (Submarine)	Mine Warfare Diver Seaman Specialist Naval Airman (Photographer) Physical Training Instructor Royal Navy Police Communications Technician	340 380 650 40 200 220	-	- - - ~	340 380 650 40 200 220		
Warfare (Submarine)	Mine Warfare Diver Seaman Specialist Naval Airman (Photographer) Physical Training Instructor Royal Navy Police Communications Technician	380 650 40 200 220	- - - - -	- - - - - -	380 650 40 200 220		
Warfare (Submarine)	Seaman Specialist Naval Airman (Photographer) Physical Training Instructor Royal Navy Police Communications Technician	650 40 200 220	- - - -	- - ~ - -	650 40 200 220		
Warfare (Submarine)	Naval Airman (Photographer) Physical Training Instructor Royal Navy Police Communications Technician	650 40 200 220	- - - -	- ~ - -	650 40 200 220		
Warfare (Submarine)	Naval Airman (Photographer) Physical Training Instructor Royal Navy Police Communications Technician	40 200 220	-	- - -	40 200 220		
Warfare (Submarine)	Physical Training Instructor Royal Naw Police Communications Technician	200 220	-		200 220		
Warfare (Submarine)	Royal Navy Police Communications Technician	220	-	-	220		
Warfare (Submarine)	Communications Technician		-	-			
Warfare (Submarine)	Covernia (Submorines)				-		
Warfare (Submarine)	Covernain (Submarines)						
	Coxswain (Submarines) - 30 - 30 Warfare Spec (Sensors Submarines) - 300 - 300	-	570	-	570	610	-4
	Warfare Spec (Sensors Submarines)	-	230	-			
	Wanale Spec (Tactical Submannes)		230		230		
Varfare (Air)		-	-	650	650	690	-
	Aircrewman	-	-	80		230 650 80 100 420 40 4,680 100 2,030	
	Naval Airman (Aircraft Control)	-	-	100	100		
	Naval Airman (Aircraft Handler)	-	-	420	420		
	Royal Marines Aircrewman	-	-	40	40		
		4.070				4 000	
Engineer General Servic		4,270	-	-		4,680	-4
	Marine Engineer Mechanic	100	-	-			
	Weapon Engineer Mechanic	30	-	-			
	Eng Technician (Marine Engineers)	2,030	-	-	2,030		
	Eng Technician (Weapon Engineers)	2,120	-	-	2,120		
Engineer Submariner		_	2,090		2,090	2 260	-1
Linginical Gubinannia	Eng Tech (Marine Eng Submarines)		1,090		1,090	2,200	
		-		-			
	Eng Tech (Weapon Eng Submarines)	-	980	-	980		
	Marine Engineer Mechanic Weapon Engineer Mechanic	-	20	-	20		
Air Engineer				2,760	2,760	2 820	
an Engineer	Air Engineer Artificer			40	40	2,020	
	Air Engineer Mechanic	-	-	60	60		
	Air Engineer Technician	-	-	2,530	2,530		
	Naval Airman (Survival Equipment)	-	-	130	130	690	
ogistics		2,050	390	-	2,450	3,980 610 690 4,680 2,260 2,820 2,630	-1
	Caterer	20	-	-	20		
	Chef	540	150	-	690	4,680 2,260 2,820 2,630	
	Family Service	40	-	-	40		
	Steward	280	70	-	360		
	Supply Chain	480	100	-	580		
	Writer	620	80	-	700		
	Royal Marines Chef	70	-	-	70	3,980 610 690 4,680 2,260 2,820 2,630	
ledical		740	90	-	830	940	-1
	Dental Hygienist	10	-	-	10		
	Dental Surgery Assistant	70	-	-	70		
	Medical Assistant	400	90	-	490		
	Medical Technician	60	-	-	60		
	Naval Nurse	150	-	-	150		
	Royal Marines Medical Assistant	60	-	-	60		
Royal Marines (excl Che	fs, Med Asst & Aircrewmen)	5,850	-	-	5,850	5,710	1
	Band Service	280	-	-	280		
	Bugler	70	-	-	70		
	General Service	5,510	-	-	5,510		

^{*} The Trained Strength shown in this table does not include the Transfer Trainee Strength, hence the slightly lower figures.

^{**} Smoothed Planning Liability 2-16 has been used and scaled to the interpolated monthly DP16 total figure.

2c

Royal Navy and Royal Marines FTRS Officer (Regular and Non-Regular) Strengths by Branch, Specialisation and Arm

Branch	Specialisation	GS	SM	FAA	Total
Total		170	20	30	220
Warfare		60	10	30	90
	Air Traffic Control	-	-	~	~
	Aviation	-	-	10	10
	Communications	~	-	-	~
	Intelligence Officer	-	-	-	-
	Fighter Controller	-	-	-	-
	General Service Warfare	10	-	-	10
	Hydrographic/Meteorological	~	-	-	~
	Mine Clearance Diver	~	-	-	~
	Mine Warfare	10	-		10
	Observer	-	-		10
	Pilot	-	-	10	10
	RM Pilot	-	-	-	-
	Principal Warfare Officer (PWO)	~	-	-	~
	PWO (Above Water)	10	-	-	10
	PWO (Communications)	~	-	-	~
	PWO (Navigation)	-	-	-	-
	PWO (Under Water)	10	-	-	10
	Royal Navy Police	-	-	-	-
	Submariner	-	10	-	10
	Unspecified	-	~	-	~
Engineer		20	~	30 30 ~	30
	Air Engineer	-	-	~	~
	Engineer (Information Systems)	~	-	-	~
	Engineer (Info Systems Submarines)	-	-	-	-
	Engineer (Training Manager)	10	-	-	10
	Eng (Training Manager Submarines)	-	~	-	~
	Marine Engineer	10	-	-	10
	Marine Engineer (Submarines)	-	~	-	~
	Weapons Engineer	~	-	-	~
	Weapons Engineer (Submarines)	-	~	-	~
	Unspecified	-	-	-	-
Logistics		20	_	-	20
	Barrister	-	-	-	-
	Chartered Management Accountant	-	-	-	-
	Logistics	20	-	-	20
	Logistics Family Services	-	-	-	-
Medical		~	_	_	~
	Medical Officer	_	_	_	_
	Medical Services	~	_	-	~
	Dental Services	_	_	-	_
	QARNNS	~	-	-	~
Chaplain		~	-	-	~
Careers		~	-	-	~
Royal Marines		10			10
Noyal Mailles	Band Service	10	-	-	10
	General Service	10	-	-	10
Royal Navy Reserves		60	-	-	60
Royal Marines Reserves		-	_	_	_

Branch	Specialisation	GS	SM	FAA	To
Total		470	70	10	55
Warfare (General Ser	vice)	100	10		
•	Warfare Specialist (WS)	-	-	-	
Warfare (General Service) Warfare Specialist (WS) WS (Above Water Tactica WS (Above Water Warfare WS (Under Water) WS (Electronic Warfare) Hydrographic/Meteorologic H/M (Hydrographic) H/M (Meteorological) Mine Warfare Diver Seaman Specialist Weapons Analyst Naval Airman (Photograph Physical Training Instruct Royal Navy Police Communications Technici Unspecified Warfare (Submarine) Coxswain (Submarines) Warfare Specialist (Senso Warfare Specialist (Tactic: Warfare (Air) Aircrewman Naval Airman (Aircraft Con Naval Airman (Aircraft Har RM Aircrewman Unspecified Engineer General Service Marine Engineer Mechanic Weapon Engineer Mechanic Eng Technician (Marine E Eng Technician (Marine E)			-	-	1
			-	-	2
	,		-	-	
			-	-	
				~	
			_	_	
		10	-	-	1
			-	-	2
	Weapons Analyst	~	-	-	
	Naval Airman (Photographer)	10	-	-	
	Physical Training Instructor	10	-	-	
	Royal Navy Police	10	-	-	
	Communications Technician	~	-	-	
	Unspecified	-	-	-	
Varfare (Submarine)		-		-	
		-	~	-	
	Warfare Specialist (Sensors Sub)	-	~	-	
	Warfare Specialist (Tactical Sub)	-	~	-	
Varfaro (Air)					
variate (Alf)	Aircrewman	-	-	~	
		-	-		
		-	-		
			-	~	
			-	-	
	Orispecified				
ngineer General Ser	vice	70	_	_	
angimoor contorui cor			_	_	
				_	
	Eng Technician (Marine Engineer)			_	
	Eng Technician (Weapon Engineer)			_	
		-	-	-	
	,				
ngineer Submariner		-	60	-	
	Eng Technician (Marine Eng Sub)	-	30	-	;
	Eng Technician (Weapon Eng Sub)	-	20	-	
	Marine Engineer Mechanic	-	~	-	
	Weapon Engineer Mechanic	-	~	-	
ir Engineer		-	-	10	
		-	-	~	
		-	-	-	
		-	-	~	
	Naval Alman (Survival Equipment)	-	-	~	
		40			
ogistics	Cotoror		~	-	
			~	-	
		~	~	-	
		-	-	-	
			-	-	
			~	-	
		-	-	-	
	S. Specifica				
ledical		~	~	_	
	Dental Hygienist	_	-	_	
		_	-	_	
		~	~	-	
	Medical Technician		-	-	
	RM Medical Assistant	-	-	-	
	Naval Nurse	~	-	-	
	Unspecified	-	-	-	
oyal Marines (excl C	hefs, Med Asst & Aircrewmen)	60	-	-	(
	Band Service	~	-	-	
	Bugler	-	-	-	
	General Service	60	-	-	
		10	-	-	
Royal Navy Reserves					
	20	_	_	_	
oyal Navy Reserves Coyal Marines Reserv	es	-	-	-	

		OF7							
Branch		and above	OF-6	OF-5	OF-4	OF-3	OF-2	OF-1	Tota
Total	Strength	40	80	260	1,020	2,030	1,980	390	5,80
	Liability	30	80	260	1,000	1,940	2,550	-	5,86
	Surplus / Deficit	~	~	10	20	90	-570	390	-60
W arfare									
wartare	Strength	20	30	100	380	930	920	140	2,530
	Liability	20	40	100	370	880	1,200	-	2,61
	Surplus / Deficit	~	~	~	10	50	-280	140	-8
	% Surplus / Deficit	6.3%	-6.6%	-3.6%	3.0%	6.2%	-23.2%	140	-3.19
Engineer	70 Guipius / Bellett	0.376	-0.0 /6	-3.0 /0	3.076	0.2 /0	-23.270	-	-3.17
ingineer	Ctronath	10	30	90	270	540	530	60	4 52
	Strength								1,530
	Liability	10	20	80	250	540	680	-	1,59
	Surplus / Deficit	-10	~	10	10	~	-150	60	-6
	% Surplus / Deficit	-44.3%	7.0%	6.7%	5.6%	0.5%	-21.5%	-	-3.9%
ogistics	Strongth	~	10	20	90	170	180	50	520
	Strength	~						-	480
	Liability		10	20	90	160	210		
	Surplus / Deficit	~	~	~	~	10	-30	50	4
	% Surplus / Deficit	-	36.6%	18.3%	4.8%	7.1%	-14.3%	-	9.4%
ledical									
	Strength	~	~	30	120	160	120	10	44
	Liability	-	~	20	130	140	140	-	43
	Surplus / Deficit	~	~	~	-10	20	-20	10	10
	% Surplus / Deficit	-	35.2%	21.3%	-9.8%	13.0%	-12.1%	-	2.4%
Chaplain									
	Strength	~	~	-	50	-	-	-	6
	Liability	~	-	~	50	-	-	-	6
	Surplus / Deficit	~	~	~	~	-	-	-	
	% Surplus / Deficit	1.4%	-	-100.0%	0.7%	-	-	-	0.8%
Royal Marines General Se	ervice								
	Strength	~	10	30	110	220	220	110	710
	Liability	~	10	30	110	210	320	-	69
	Surplus / Deficit	see note 1	~	~	~	~	-100	110	2
	% Surplus / Deficit	see note 1	-1.0%	2.1%	0.6%	0.3%	-30.3%	-	3.1%
Royal Marines Band Serv	·		1.070	2.170	0.070	0.070	00.070		0.17
toyal Marilles Ballu Serv	Strength						10		10
	•	-	-	-	~	~	10	~	10
	Liability Surplus / Deficit	-	-	-					11
	•	-	-	-	~	~	~	~	40.00
	% Surplus / Deficit	-	-	-	5.2%	33.2%	27.6%	-	48.8%
Careers/Other	0								
	Strength	-	-	-	-	-	-	-	
	Liability	-	-	-	-	-	-	-	
	Surplus / Deficit	-	-	-	-	-	-	-	
	% Surplus / Deficit	-	-	-	-	-	-	-	
Jnspecified									
	Strength	_		_					

^{*} The Trained Strength shown in this table does not include the Transfer Trainee Strength, hence the slightly lower figures.

^{**} Smoothed Planning Liability 2-16 has been used and scaled to the interpolated monthly DP16 total figure.

^{***} Figures exclude FTRS personnel in regular posts.

¹ At OF7+ RM GS Officers are assigned under the same regime as their RN counterparts, occupying common appointments where liability is attributable across the RN/RM OF7+ population.

Branch		OR-9	OR-8 ³	OR-7	OR-6	OR-4	OR-3	OR-2	Total
Total									
	Strength	940	400	2,810	3,750	5,470	710	9,200	23,290
	Liability	890	220	2,870	4,480	6,210	see note 2	9,640	24,310
	Surplus / Deficit	50	180	-50	-740	-740	710	-430	-1,020
Warfare (General Service)									
Tianaro (Conorai Con 1100)	Strength	150	~	480	690	960	-	1,540	3,830
	Liability	140	-	490	800	1,150	-	1,390	3,980
	Surplus / Deficit	10	~	-10	-110	-190	-	150	-150
	% Surplus / Deficit	8.7%	-	-2.9%	-13.6%	-16.6%	-	10.9%	-3.8%
Marfara (Cubmarina)									
Warfare (Submarine)	Strength	30	_	80	70	120	_	260	570
	Liability	30	-	80	90	130	-	280	610
	Surplus / Deficit	~	-	~	-20	-10	-	-20	-40
	% Surplus / Deficit	14.5%	-	-3.1%	-19.2%	-7.3%	-	-6.3%	-7.1%
184									
Warfare (Air)	Strength	20		80	130	160		260	650
	Strength Liability	30	-	80	160	220	-	210	690
	Surplus / Deficit	~	-	~	-20	-60	-	50	-40
	% Surplus / Deficit	-9.6%	-	-5.0%	-14.2%	-27.9%	-	22.1%	-6.3%
m									
Engineering (General Service	e) Strength	220	20	700	740	940		1 F40	4,270
	Liability	330 300	20	730	990	1,140		1,540 1,520	4,680
	Surplus / Deficit	30	20	-30	-250	-190	_	10	-410
	% Surplus / Deficit	9.8%		-4.1%	-25.2%	-16.9%	-	0.9%	-8.8%
Engineering (Submarine)									
	Strength	120	150	280	310	500	-	730	2,090
	Liability Surplus / Deficit	140 -20	150	330 -50	570 -260	560 -60	-	660 70	2,260 -170
	% Surplus / Deficit	-16.3%	-	-15.2%	-45.4%	-10.1%	_	10.6%	-7.3%
	·								
Engineering (Air)									
	Strength	100	~	440	600	670	-	940	2,760
	Liability Surplus / Deficit	90 10	~	430 10	610	740 -70	-	950 -10	2,820 - 6 0
	% Surplus / Deficit	10.9%	~	1.5%	-0.1%	-9.2%		-1.2%	-2.1%
	,, , , , , , , , , , , , , , , , , , ,	10.070		1.070	0.170	0.270		1.270	2.170
Logistics									
	Strength	60	~	240	420	730	~	1,000	2,450
	Liability	60	-	220	430	800	-	1,110	2,630
	Surplus / Deficit % Surplus / Deficit	1.5%	~	10 6.3%	-20	-70 -8.4%	~	-120 -10.6%	-180 -6.9%
	70 Outplus / Delicit	1.576	-	0.576	-3.5%	-0.470		-10.076	-0.970
Medical									
	Strength	30	-	120	160	270	~	260	830
	Liability	30	-	120	200	310	-	270	940
	Surplus / Deficit	-10	-	4 40/	-40	-50	~	-20	-110
	% Surplus / Deficit	-14.9%	-	-1.4%	-19.1%	-14.9%	-	-6.9%	-11.5%
Royal Marines General Servi	ce Excludes RM Med Ass	sistant. RM Air	crewman. I	RM Band.	RM Caree	ers Service	and RM Che	efs	
,	Strength	90	220	370	570	1,050	690	2,510	5,510
	Liability	70	210	350	600	1,100	see note 2	3,050	5,390
	Surplus / Deficit	20	10	20	-30	-50	690	-540	120
	% Surplus / Deficit	32.7%	3.0%	4.7%	-4.8%	-4.2%	-	-17.9%	2.2%
Pount Marinae Band Carettee									
Royal Marines Band Service	Strength	10	10	40	50	50	10	180	340
	Liability	~	10	20	50	60	-	180	330
	Surplus / Deficit	~	~	10	~	~	10	~	20
	% Surplus / Deficit	54.2%	17.8%	46.0%	-0.9%	-6.6%	-	-0.9%	5.6%
Unspecified	Strength	-	-	-	-	-	-	-	-
Unspecified CAPPS	Strength Liability	-	-	-	-	-	-	-	-

^{*} The Trained Strength shown in this table does not include the Transfer Trainee Strength, hence the slightly lower figures.

*** Smoothed Planning Liability 2-16 has been used and scaled to the interpolated monthly DP16 total figure.

**** Figures exclude FTRS personnel in regular posts.

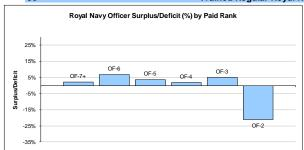
² Royal Marines are the only part of the RN/RM Service to currently contain OR3 strength.

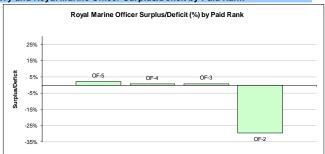
As no separate liability for OR3 is produced for the RN/RM, the liability for OR2 also includes OR3.

³ The latest liability (PL2-16) no longer includes RN OR8. This rank will still be reflected in RN strength.

3с

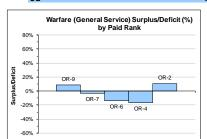
Trained Regular Royal Navy and Royal Marine Officer Surplus/Deficit by Paid Rank

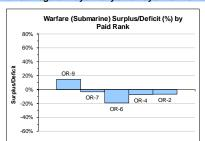


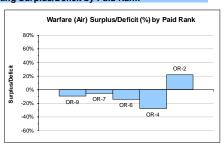



3d


Trained Regular Royal Navy and Royal Marine Rating Surplus/Deficit by Paid Rank




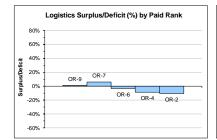




















3e I	Royal Navy and I	Royal Mari					Non-Reg	jular)
Branch	OF7+	OF6	OF5	OF4	OF3	OF2	OF1	Total
Total	-	~	10	50	110	40	-	220
Warfare	-	-	~	20	50	10	-	90
Engineer	-	-	~	~	10	10	-	30
Logistics	-	-	~	~	10	-	-	20
Medical	-	-	-	-	~	~	-	~
Chaplain	-	-	-	~	-	-	-	~
Royal Marines General Service	-	-	~	~	10	~	-	10
Royal Marines Band Service	-	-	-	-	-	-	-	-
Royal Navy Reserves	-	~	-	10	40	10	-	60
Royal Marines Reserves	-	-	-	-	-	-	-	-
Careers/Other	-	-	-	-	-	~	-	~

3f Roy	al Navy and R Str	oyal Mari ength by l					Non-Regi	ular)
Branch	OR9	OR8	OR7	OR6	OR4	OR3	OR2	Total
Total	80	10	220	180	40	~	20	550
Warfare (General Service)	20	-	40	30	10	-	~	110
Warfare (Submarine)	~	-	~	~	~	-	~	10
Warfare (Air)	-	-	~	~	-	-	-	~
Engineering (General Service)	10	~	40	10	10	-	~	70
Engineering (Submarine)	~	~	30	10	~	-	-	60
Engineering (Air)	~	-	~	~	~	-	-	10
Logistics	~	-	20	10	10	-	~	50
Medical	~	-	~	~	-	-	-	~
Royal Marines General Service	~	~	20	20	10	~	10	60
Excludes RM Med Assistant, RM Aircre	wman, RM Band ar	nd RM Career	s Service					
Royal Marines Band Service	-	-	~	-	-	-	-	~
Royal Navy Reserves	~	-	~	~	-	-	-	~
Royal Marines Reserves	-	-	-	-	-	-	-	-
Career	30	~	50	90	-	-	-	180
Unspecified	-	-	_	_	-	_	-	-

4a (GS) Trained* Regular Royal Navy and Royal Marine Officer General Service Strengths by Branch and Specialisation and Paid Rank

		OF-7							
Branch	Specialisation	and above	OF-6	OF-5	OF-4	OF-3	OF-2	OF-1	Tota
Total		20	60	180	680	1,330	1,230	330	3,820
Warfare		10	20	50	190	510	470	100	1,350
Wallale	Communications	-	-	-	~	10	10	~	30
	Intelligence Officer	-	_	_	10	50	60	10	130
	Fighter Controller	-	-	_	-	10	30	-	40
	General Service Warfare	-	-	-	~	20	210	80	320
	Hydrographic/Meteorological	-	-	~	20	60	80	10	180
	Mine Clearance Diver	-	-	-	~	30	40	-	70
	Mine Warfare	-	-	-	-	~	20	-	20
	Principal Warfare Officer (PWO)	~	~	10	30	170	10	-	220
	PWO (Above Water)	~	10	20	50	60	~	-	150
	PWO (Communications)	~	~	~	20	30	-	-	60
	PWO (Navigation)	~	~	~	20	40	~	-	70
	PWO (Under Water)	~	~	10	30	30	-	-	80
	Royal Navy Police	-	-	-	~	10	10	~	20
	Unspecified	-	-	-	-	-	-	-	-
Engineer		~	10	50	140	300	270	50	820
	Engineer (Information Systems)	-	-	~	10	20	~	-	40
	Engineer (Training Manager)	-	~	10	20	70	80	10	190
	Marine Engineer	~	~	20	50	90	70	20	250
	Weapons Engineer	-	10	20	60	120	120	10	330
	Unspecified	-	-	-	-	-	-	-	-
Logistics			10	20	60	140	140	50	420
	Barrister	-	~	~	10	20	~	-	40
	Chartered Management Accountant	-	-	~	10	10	-	-	20
	Logistics	-	~	10	50	110	140	50	370
	Logistics Family Services	-	-	-	-	~	~	-	~
Medical		~	~	30	120	160	120	10	440
	Medical Officer	~	~	20	80	100	60	-	260
	Medical Services	-	-	~	10	20	20	10	60
	Dental Services	-	-	10	10	20	~	-	40
	QARNNS	-	~	~	10	20	40	10	80
Chaplain		~	~	-	50	-	-	-	60
Other		-	-	-	-	-	-	-	-
Royal Maı	rines	~	10	30	110	220	230	120	720
	Band Service	-	-	-	~	~	10	~	10
	General Service	~	10	30	110	220	220	110	710

^{*} The Trained Strength shown in this table does not include the Transfer Trainee Strength, hence the slightly lower figures.

4a (SM) Trained* Regular Royal Navy and Royal Marines Officer Submarine Strengths by Branch and Specialisation and Paid Rank

		OF-7							
Branch	Specialisation	and above	OF-6	OF-5	OF-4	OF-3	OF-2	OF-1	Total
Total		10	10	50	150	260	320	30	830
Warfare		~	10	10	50	90	120	20	300
	Submariner	~	10	10	50	90	120	20	300
Engineer		~	10	30	80	140	160	10	440
	Engineer (Info Systems Submarines)	-	-	-	-	~	-	-	~
	Engineer (Training Mgr Submarines)	-	-	~	10	~	10	-	20
	Marine Engineer (Submarines)	~	~	10	40	80	80	~	230
	Weapons Engineer (Submarines)	~	~	20	30	60	70	10	180
	Unspecified	-	-	-	-	-	-	-	-
Logistics		~	~	~	30	30	40	-	100
	Barrister	-	-	-	~	~	-	-	~
	Chartered Management Accountant	-	-	-	~	~	-	-	~
	Logistics	~	~	~	20	30	40	-	100
	Logistics Family Services	-	-	-	-	-	-	-	-
Other		-	-	-	-	-	-	-	-

^{*} The Trained Strength shown in this table does not include the Transfer Trainee Strength, hence the slightly lower figures.

4a (FAA) Trained* Regular Royal Navy and Royal Marine Officer Fleet Air Arm Strengths by Branch and Specialisation and Paid Rank

		OF-7							
Branch	Specialisation	and above	OF-6	OF-5	OF-4	OF-3	OF-2	OF-1	Total
Total		10	20	40	190	440	440	20	1,150
Warfare		~	10	30	140	340	340	20	880
	Air Traffic Control	-	-	~	~	20	40	~	70
	Aviation	-	-	-	~	10	20	10	40
	Observer	~	~	10	70	120	100	-	310
	Pilot	~	~	10	60	170	170	~	430
	RM Pilot	-	-	~	10	20	10	-	30
	Unspecified	-	-	-	-	-	-	-	-
Engineer		~	10	10	50	100	100	10	270
	Air Engineer	~	10	10	50	100	100	10	270
Other		-	_	_	_	_	_	-	-

^{*} The Trained Strength shown in this table does not include the Transfer Trainee Strength, hence the slightly lower figures.

4b (GS)	Trained* Regular Rating General Service Strengths
(/	by Branch and Specialisation and Paid Rank

Branch	Specialisation	OR-9	OR-8	OR-7	OR-6	OR-4	OR-3	OR-2	Total
Total		660	250	1,880	2,540	3,870	710	6,820	16,730
Warfare		140	~	470	690	960	_	1,540	3,810
	Warfare Specialist (WS)	-	-	-	-	-	-	~	~
	WS (Above Water Tactical)	20	-	60	100	110	-	230	520
	WS (Above Water Warfare)	20	-	80	80	100	-	160	440
	WS (Under Water)	10	-	40	50	50	-	100	250
	WS (Electronic Warfare)	20	-	40	60	80	-	150	350
	Hydrographic/Meteorological (H/M)	-	-	-	-	-	-	-	-
	H/M (Hydrographic)	~	-	10	20	30	-	60	110
	H/M (Meteorological)	-	-	~	10	30	-	50	90
	Mine Warfare	10	-	20	60	70	-	180	340
	Diver	20	-	30	60	90	-	190	380
	Seaman Specialist	20	-	40	60	130	-	400	650
	Physical Training Instructor	10	-	20	60	100	-	-	200
	Royal Navy Police	10	-	40	80	90	-	-	220
	Communications Technician	20	~	80	40	60	-	20	220
	Unspecified	-	-	-	-	-	-	-	-
Engineer		330	20	700	740	940	-	1,540	4,270
	Marine Engineer Mechanic	30	-	50	10	-	-	-	100
	Weapon Engineer Mechanic	10	-	20	~	-	-	-	30
	Eng Technician (Marine Engineer)	170	~	260	350	470	-	770	2,030
	Eng Technician (Weapon Engineer)	130	10	370	370	470	-	760	2,120
	Unspecified	-	-	-	-	-	-	-	-
Logistics		60	~	200	350	620	~	810	2,050
	Caterer	20	-	-	-	-	-	-	20
	Steward	-	-	10	30	100	-	140	280
	Chef	~	-	60	80	160	-	240	540
	Writer	20	-	70	110	190	-	230	620
	Supply Chain	20	-	50	80	150	-	190	480
	Family Services	~	-	10	30	-	-	-	40
	Royal Marine Chef	~	~	10	20	20	~	10	70
Medical		30	-	100	140	240	~	240	740
	Dental Hygienist	-	-	~	~	~	-	-	10
	Dental Surgery Assistant	~	-	~	10	20	-	30	70
	Medical Assistant	20	-	50	50	110	-	180	400
	Naval Nurse	~	-	30	40	80	-	~	150
	Royal Marines Medical Assistant	~	-	~	10	10	~	30	60
	Medical Technician	~	-	20	20	20	-	~	60
Other		-	-	-	-	-	-	-	-
Royal Mar	ines	100	230	400	620	1,110	700	2,690	5,850
	Royal Marines Band Service	10	10	40	50	50	10	180	340
<u></u>	Royal Marines General Service	90	220	370	570	1,050	690	2,510	5,510

^{*} The Trained Strength shown in this table does not include the Transfer Trainee Strength, hence the slightly lower figures.

4b (SM)	Trained* Regular Rating Submarine Strengths by Branch and Specialisation and Paid Rank

Branch	Specialisation	OR-9	OR-8	OR-7	OR-6	OR-4	OR-3	OR-2	Total
Total		150	150	410	470	760	-	1,190	3,140
Warfare		30	-	80	70	120	-	260	570
	Coxswain (Submarines)	10	-	20	-	-	-	-	30
	Warfare Spec (Sensors Submarine)	10	-	40	50	70	-	140	300
	Warfare Spec (Tactical Submarine)	10	-	20	20	50	-	120	230
	Unspecified	-	-	-	-	-	-	-	-
Engineer		120	150	280	310	500	_	730	2,090
	Marine Engineer Mechanic	-	-	20	-	-	-	-	20
	Weapon Engineer Mechanic	-	-	-	-	-	-	-	-
	Eng Technician (Marine Engineer)	60	110	140	140	250	-	390	1,090
	Eng Technician (Weapon Engineer)	60	40	120	170	260	-	340	980
	Unspecified	-	-	-	-	-	-	-	-
Logistics		~	_	30	70	110		180	390
	Caterer	_	_	_	_	_	_	_	-
	Steward	_	_	~	10	20	_	40	70
	Chef	~	-	20	30	40	-	60	150
	Writer	~	-	10	20	20	-	30	80
	Supply Chain	-	-	10	20	30	-	50	100
	Family Services	-	-	-	-	-	-	-	-
Medical		~	_	10	20	30		20	90
	Medical Assistant	~	-	10	20	30	-	20	90
Other			_			_		_	_

^{*} The Trained Strength shown in this table does not include the Transfer Trainee Strength, hence the slightly lower figures.

4b (FAA)		* Regula	•				s		
Branch	Specialisation	OR-9	OR-8	OR-7	OR-6	OR-4	OR-3	OR-2	Total
Total		130	~	530	740	830	-	1,200	3,420
Warfare (A	uir)	20	-	80	130	160	-	260	650
	Aircrewmen	10	-	20	40	20	-	-	80
	Naval Airman (Aircraft Control)	10	-	20	30	40	-	20	100
	Naval Airman (Aircraft Handler)	10	-	30	60	90	-	240	420
	RM Aircrewmen	~	-	10	10	10	-	-	40
	Unspecified	-	-	-	-	-	-	-	-
Warfare (G	General Service)	~	_	10	_	_	_	~	20
	H/M (Meteorological)	~	-	10	-	-	-	~	20
	Naval Airman (Photographer)	~	-	-	-	-	-	-	~
Engineer		100	~	440	600	670		940	2,760
	Air Engineer Artificer	-	-	40	-	-	-	-	40
	Air Engineer Mechanic	10	-	30	20	-	-	~	60
	Air Engineer Technician	90	~	360	560	630	-	890	2,530
	Naval Airman (Survival Equipment)	~	-	20	30	40	-	50	130
Other		-	-	-	-	-	-	-	-

^{*} The Trained Strength shown in this table does not include the Transfer Trainee Strength, hence the slightly lower figures.

Untrained Regular Royal Navy and Royal Marines Officer Strengths by Branch and Paid Rank

	OF4+	OF3	OF2	OF1	OFD	Total
Total	-	-	120	450	360	940
Warfare	-	-	70	260	180	520
Engineer	-	-	10	130	110	250
Logistics	-	-	-	10	20	30
Medical	-	-	40	40	-	80
Chaplain	-	-	-	-	-	-
No Specialisation	-	-	-	-	-	-
RM General Service	-	-	-	~	50	50
RM Band Service	-	-	-	-	-	-
Careers/Other	-	-	-	-	-	-

Jan-17 Edition.

Note: Midshipmen are counted as OF-D

		OR6+	OR4	OR3	OR2	Tota
Total		~	40	-	2,280	2,310
Warfare (General Serv	vice)				320	320
Wanare (General Gen	Warfare Specialist	_	_	_	~	-
	Warfare Specialist (Above Water Tactical)	_	_	_	80	80
	Hydrographic/Meteorological	_	_	_	10	10
	H/M (Hydrographic)	_	_	_	-	
	H/M (Meteorological)	_	_	_	_	
	Mine Warfare	_	_	_	10	10
	Diver	_	_	_	50	50
	Seaman Specialist	_	_	_	80	80
	Naval Airman (Photographer)	_	_	_	-	
	Communications Technician	_	_	_	40	40
	Unspecified	_	_	-	_	
Warfare (Submarine)		-	-	-	50	50
	Warfare Specialist (Sensors Submarine)	-	-	-	20	20
	Warfare Specialist (Tactical Submarine)	-	-	-	20	20
	Unspecified	-	-	-	-	
Warfare (Air)		-	-	-	90	90
	Aircrewman	-	-	-	40	40
	Naval Airman (Aircraft Control)	-	-	-	10	10
	Naval Airman (Aircraft Handler)	-	-	-	40	40
	Unspecified	-	-	-	-	
Engineer General Ser	vice	~	20	-	410	420
	Eng Technician (Marine Engineer)	~	20	-	190	210
	Eng Technician (Weapon Engineer)	-	-	-	220	220
	Unspecified	-	-	-	-	
Engineer Submariner		_	20	_	270	280
	Eng Technician (Marine Engineer Sub)	_	20	_	130	150
	Eng Technician (Weapon Engineer Sub)	_	~	_	130	130
	Unspecified	-	-	-	-	
Air Engineer		-	-	-	400	400
	Air Engineer Technician	-	-	-	370	370
	Naval Airman (Survival Equipment) Unspecified	-		-	30	30
	Chapcomed					
_ogistics		-	-	-	120	120
	Chef	-	-	-	50	50
	Steward	-	-	-	10	10
	Supply Chain	-	-	-	30	30
	Writer	-	-	-	30	30
	Unspecified	-	-	-	~	~
Medical		_	-	_	90	90
	Dental Surgery Assistant	-	-	-	~	~
	Medical Assistant	-	-	-	70	70
	Medical Technician	-	-	-	~	-
	Naval Nurse	-	-	-	20	20
	Unspecified	-	-	-	-	
Royal Marines Genera	Il Service	-	-	-	460	460
Royal Marines Band S	envice.				70	70
Noyal Warmes Barid S	Band	-	-	-	7 0 60	60
		-	-	-		90
	Bugler Unspecified	-	-	-	-	7
Jnknown						

6 Trained* Regular Royal Navy and Royal Marine Strength by Top Level Budget and Paid Rank

Officer	ç

ILB	OF9	OF8	OF7	OF6	OF5	OF4	OF3	OF2	OF1	Total	% of Total Trained Strength
Total	~	10	30	80	260	1,020	2,030	1,980	390	5,800	100.0%
Navy Command	~	~	10	50	110	550	1,420	1,540	340	4,040	69.6%
HOCS	~	~	10	20	60	160	130	30	-	400	6.9%
DES Bespoke Trading	-	~	~	10	30	70	90	80	~	280	4.9%
JFC	-	~	~	20	60	200	260	170	20	730	12.6%
DIO	-	-	-	-	~	~	~	-	-	~	0.1%
Land Command	-	-	-	-	~	20	70	90	10	190	3.3%
Air Command	-	-	-	-	~	20	60	70	~	160	2.7%

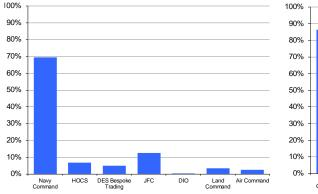
Ratings

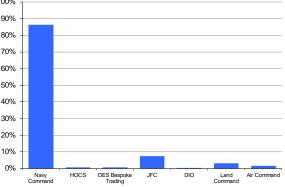
									% of Total
TLB									Trained
155	OR9	OR8	OR7	OR6	OR4	OR3	OR2	Total	Strength

iotai	940	400	2,810	3,750	5,470	710	9,200	23,290	100.0%
Navy Command	750	330	2,160	3,070	4,710	570	8,520	20,100	86.3%
HOCS	20	~	60	40	40	-	10	180	0.8%
DES Bespoke Trading	70	10	70	10	~	-	~	160	0.7%
JFC	60	40	280	300	480	130	420	1,720	7.4%
DIO	-	-	~	-	~	-	-	~	0.0%
Land Command	20	~	120	190	170	10	230	740	3.2%
Air Command	20	10	120	130	70	-	30	380	1.6%

Trained* Regular Royal Navy and Royal Marine Officer strength by Top Level Budget







* The Trained Strength shown in this table does not include the Transfer Trainee Strength, hence the slightly lower figures.

7a Trained Regular Royal Navy and Royal Marines Length of Service by Rank

Royal Navy Officers

Rank		Average LOS	Current Average	Av	erage LO	S on Exit	
		on Promotion	LOS	Overall	VO	TX	OW
OF7+	Admiral	33.6	34.2	35.4	N/A	35.4	N/A
OF7+ OF6	Commodore	29.9	34.2	32.6	31.2	38.5	N/A
OF5	Captain	27.0	29.3	33.2	31.4	35.5	N/A
OF4	Commander	18.5	23.2	26.3	24.9	28.8	20.9
OF3	Lt Commander	14.7	17.1	18.7	18.6	19.0	17.1
OF2	Lieutenant	12.0	11.1	12.8	11.6	17.7	10.9
OF1	Sub-Lieutenant	9.0	6.1	6.3	N/A	N/A	6.3
OFD	Midshipman	N/A	N/A	N/A	N/A	N/A	N/A
	Overall	16.6	16.4	20.8	19.3	24.9	13.6

Royal Marine Officers

Rank		Average LOS	Current Average	Av	erage LO	S on Exit	
		on Promotion	LÖS	Overall	VO	TX	ow
OF7+	Major General and Above	31.1	32.0	34.7	N/A	34.7	N/A
OF6	Brigadier	28.5	30.0	32.2	34.2	36.5	25.9
OF5	Colonel	23.3	26.6	14.2	14.2	N/A	N/A
OF4	Lt Colonel	16.5	21.5	22.4	23.5	21.8	18.6
OF3	Major	16.2	16.1	17.3	17.3	18.3	15.6
OF2	Captain	15.6	11.2	13.3	10.7	21.8	9.7
OF1	Lieutenant	2.4	6.7	2.4	N/A	N/A	2.4
				•	•	•	
	Overall	13.5	14.7	17.7	16.7	23.4	14.0

Royal Navy Ratings

Rank		Average LOS	Current Average		Average	e LOS on	Exit	
		on Promotion	LOS	Overall	VO	TX	OW	РТО
OR-9	Warrant Officer 1st Class	25.1	28.9	31.3	31.2	32.6	25.3	15.3
OR-8	Warrant Officer 2nd Class	16.6	23.5	25.1	24.5	29.0	N/A	19.2
OR-7	Chief Petty Officer	18.6	21.4	23.9	23.5	27.5	23.5	14.8
OR-6	Petty Officer	12.3	15.8	18.3	17.3	24.7	17.1	13.5
OR-4	Leading Hand	6.8	10.1	11.5	10.0	20.3	12.6	10.3
OR-2	Able Rating	N/A	4.3	6.2	6.4	7.3	6.0	3.8
	Overall	12.1	11.5	12.0	10.6	24.4	8.9	11.8

Royal Marine Ratings

Rank		Average LOS	Current Average		Average	LOS on	Exit	
		on Promotion	LOS	Overall	VO	TX	OW	РТО
OR-9	Warrant Officer 1st Class	24.5	27.6	28.9	26.5	30.4	24.3	25.3
OR-8	Warrant Officer 2nd Class	19.8	24.2	27.7	26.3	28.3	30.0	22.6
OR-7	Colour Sergeant	17.2	20.7	21.0	24.9	21.2	21.5	15.8
OR-6	Sergeant	12.4	15.4	15.5	14.4	21.6	13.8	14.0
OR-4	Corporal	8.6	11.0	13.1	11.2	20.3	12.7	N/A
OR-3	Lance Corporal	8.4	6.3	N/A	N/A	N/A	N/A	N/A
OR-2	Marine	N/A	5.0	7.2	6.5	17.7	7.7	3.2
	Overall	12.7	9.7	10.7	8.4	24.0	9.6	13.3

Notes

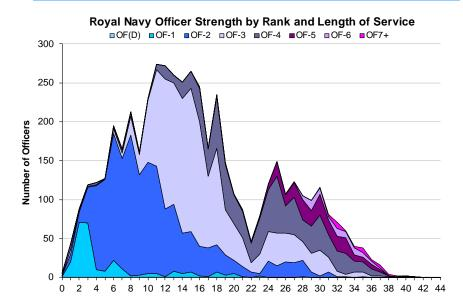
- 1 Flows data are for the last 12 months
- 2 LOS is taken from entry into the RN/RM
- 3 RN Rating and RM Other Rank exits include Promotion to Officer
- 4 Paid rank has been used for the current average LOS, but all other calculations feature substantive rank

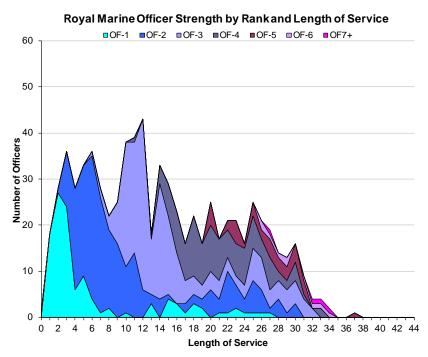
Key

VO Voluntary Outflow

TX Time Expiry

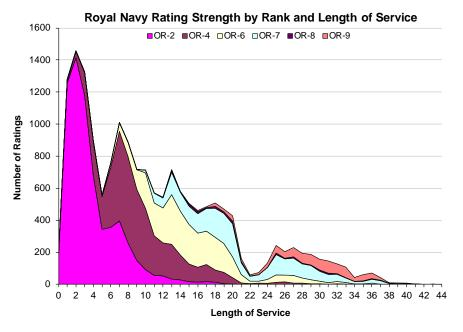
OW Other Wastage PTO Promotion to Officer



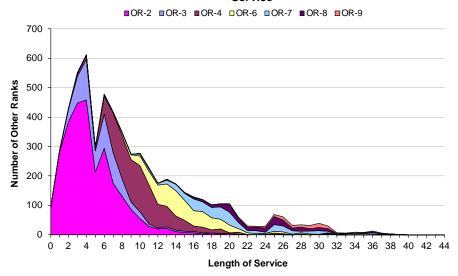


Length of Service

7c Trained Regular RN Rating and RM Other Ranks Length of Service by Paid Rank



Royal Marine Other Rank Strength by Rank and Length of Service



0-	Trained Beguler Bevel New	u and Bayal Marina Officer Outflows
9a	i rained Regular Royal Nav	y and Royal Marine Officer Outflow*

			2012/2013		2013/2014	:	2014/2015		2015/2016	12 Mths to 1s	st Jan 17	Ī	
		Nos.	%	Nos.	%	Nos.	%	Nos.	%	Nos.	%	L	Actual Dec 16
Total Officers		540	8.5%	460	7.6%	430	7.2%	420	7.1%	360	6.1%	[10
Royal Navy Officers												Ī	
	Total	460	8.3%	410	7.6%	380	7.3%	360	7.1%	310	6.1%		10
	Voluntary Outflow	200	3.7%	230	4.3%	230	4.4%	210	4.1%	170	3.3%		10
	Other Wastage	40	0.7%	30	0.6%	30	0.7%	30	0.7%	30	0.6%		-
	Time Expiry	150	2.7% 1.2%	140	2.7% 0.1%	120	2.2% 0.0%	110 10	2.2% 0.1%	110	2.2% 0.0%		~
	Redundancy	70	1.270	~	0.1%	~	0.0%	10	0.1%	-	0.0%		-
Royal Marine Office		20	40 50/		7 40/	50	0.70/		7.40/		0.40/		
	Total Voluntary Outflow	80 30	10.5% 4.1%	60 40	7.4% 5.0%	50 20	6.7% 2.9%	60 30	7.4% 4.0%	50 30	6.4% 3.7%		~
	Other Wastage	10	1.7%	10	1.1%	10	1.7%	10	1.1%	10	1.2%		~
	Time Expiry	20	2.9%	10	1.3%	20	2.0%	20	2.3%	10	1.5%		-
	Redundancy	10	1.8%	-	0.0%	-	0.0%	-	0.0%	-	0.0%		-
Warfare													
	Total	190	7.1%	200	7.4%	190	7.4%	160	6.4%	140	5.7%		~
	Voluntary Outflow	90	3.1%	100	3.8%	120	4.4%	90	3.6%	80	3.3%		~
	Other Wastage	20	0.7%	20	0.8%	20	0.8%	10	0.6%	10	0.6%		-
	Time Expiry Redundancy	70 20	2.7% 0.5%	70 ~	2.8% 0.0%	60	2.2% 0.0%	60	2.3% 0.0%	50	1.9% 0.0%		~
	· · · · · · · · · · · · · · · · · · ·		- 100 100										
Engineer	Total	150	8.6%	140	8.7%	130	8.0%	130	8.3%	110	7.0%		~
	Voluntary Outflow	90	5.0%	100	5.7%	80	4.6%	90	5.5%	60	3.7%		~
	Other Wastage	10	0.6%	~	0.3%	10	0.5%	10	0.6%	10	0.5%		-
	Time Expiry	50	2.8%	40	2.6%	50	2.8%	30	2.1%	40	2.7%		~
	Redundancy	~	0.2%	-	0.0%	-	0.0%	-	0.0%	-	0.0%		-
Logistics													
	Total	70	12.7%	20	4.8%	30	5.7%	20	4.8%	20	4.9%		~
	Voluntary Outflow Other Wastage	10	2.6% 0.7%	10 ~	2.6% 0.4%	20 ~	3.9% 0.2%	20	3.2% 0.0%	20	3.3% 0.2%		~
	Time Expiry	10	1.3%	10	1.6%	10	1.6%	10	1.6%	10	1.4%		
	Redundancy	40	8.0%	~	0.2%	-	0.0%	-	0.0%	-	0.0%		-
Medical													
wedical	Total	40	9.6%	40	8.7%	30	7.0%	40	10.2%	30	5.9%		~
	Voluntary Outflow	20	4.1%	20	3.4%	20	4.5%	20	4.3%	10	1.8%		~
	Other Wastage	10	1.3%	10	1.6%	~	1.1%	10	2.3%	~	1.1%		-
	Time Expiry Redundancy	10	3.0% 1.1%	10	3.0% 0.7%	~	0.9% 0.5%	10 10	2.3% 1.4%	10	2.9% 0.0%		-
	rtoduridanoy		,		0.170		0.070		1.170		0.070		
Chaplain	Total	~	5.3%	~	7.0%	~	7.0%	~	7.1%	10	10.6%		
	Voluntary Outflow	~	1.8%	~	3.5%	~	3.5%	~	1.8%	~	3.5%		
	Other Wastage	-	0.0%	-	0.0%	_	0.0%	_	0.0%	~	1.8%		-
	Time Expiry	~	3.5%	~	3.5%	~	3.5%	~	5.3%	~	5.3%		-
	Redundancy	-	0.0%	-	0.0%	-	0.0%	-	0.0%	-	0.0%		-
Other / No Spec													
	Total	-	N/A	-	N/A	-	N/A	-	N/A	-	N/A		-
	Voluntary Outflow	-	N/A	-	N/A	-	N/A	-	N/A	-	N/A		-
	Other Wastage Time Expiry	-	N/A N/A	-	N/A N/A	-	N/A N/A		N/A N/A		N/A N/A		
	Redundancy	-	NA	-	NA	-	N/A	-	N/A	-	N/A		-
B 1 M													
Royal Marines Gene	Total	80	10.0%	50	7.2%	50	6.2%	50	7.1%	50	6.2%		~
	Voluntary Outflow	30	3.7%	40	4.8%	20	2.6%	30	3.7%	30	3.8%		~
	Other Wastage	10	1.6%	10	1.1%	10	1.6%	10	1.1%	10	1.2%		~
	Time Expiry	20	2.9%	10	1.4%	20	2.0%	20	2.3%	10	1.2%		-
	Redundancy	10	1.8%	-	0.0%	-	0.0%	-	0.0%	-	0.0%		-
Royal Marines Band													
	Total Voluntary Outflow	~	16.9% 8.5%	~	17.9% 17.9%	-	0.0% 0.0%	-	0.0% 0.0%	-	0.0% 0.0%		-
	Other Wastage	~	8.5%	-	0.0%	-	0.0%	-	0.0%		0.0%		-
	Time Expiry	-	0.0%	-	0.0%	-	0.0%	-	0.0%	-	0.0%		-
	Redundancy	-	0.0%	-	0.0%	-	0.0%	-	0.0%	-	0.0%		-
Career													
	Total	-	N/A	-	N/A	-	N/A	-	N/A	-	N/A		-
	Voluntary Outflow	-	N/A	-	N/A	-	N/A	-	N/A	-	N/A		-
	Other Wastage Time Expiry	-	N/A N/A	-	N/A N/A	-	N/A N/A	-	N/A N/A		N/A N/A		-
	Redundancy	-	N/A	-	N/A N/A	-	N/A	-	N/A		N/A		-

^{*} Total Figures in this table may deviate from those found in the UK Armed Forces Monthly Personnel Statistics. Please see page 6 for a comment on this.

2012/2013 2013/2014 2014/2015 2015/2016 Nos. % Nos. % Nos. % Nos. % 12 Mths to 1st Jan 17 Nos. %

Actual Dec 16

Total Ratings		3,290	12.7%	2,760	11.2%	2,560	10.7%	2,180	9.2%	2,050	8.7%
Royal Navy Ratings											
, , ,	Total	2,390	12.1%	2,280	12.4%	2,000	11.2%	1,670	9.6%	1,520	8.7%
	Voluntary Outflow	1,060	5.3%	1,190	6.4%	1,160	6.5%	960	5.5%	850	4.9%
	Other Wastage	400	2.1%	380	2.1%	400	2.2%	410	2.3%	390	2.3%
	Time Expiry	530	2.7%	610	3.3%	380	2.1%	240	1.3%	190	1.1%
	Promotion to Officer	50	0.2%	70	0.4%	60	0.3%	70	0.4%	80	0.5%
	Redundancy	350	1.8%	40	0.2%	-	0.0%	-	0.0%	-	0.0%
Royal Marine Rating	S										
	Total	900	14.6%	480	7.7%	570	9.0%	500	8.1%	530	8.7%
	Voluntary Outflow	560	9.0%	240	3.8%	340	5.3%	280	4.5%	260	4.3%
	Other Wastage	190	3.1%	130	2.1%	130	2.1%	160	2.6%	190	3.1%
	Time Expiry	140	2.3%	80	1.4%	80	1.3%	40	0.7%	60	1.0%
	Promotion to Officer	10	0.2%	20	0.4%	20	0.3%	20	0.2%	20	0.3%
	Redundancy	-	0.0%	-	0.0%	-	0.0%	-	0.0%	-	0.0%
Warfare (General Se	rvice)										
	Total	710	14.5%	550	12.1%	520	11.6%	370	9.2%	330	8.6%
	Voluntary Outflow	320	6.6%	300	6.6%	310	7.0%	230	5.7%	180	4.8%
	Other Wastage	110	2.2%	110	2.5%	110	2.4%	80	2.1%	100	2.5%
	Time Expiry	140	2.7%	130	2.8%	90	2.1%	50	1.2%	40	0.9%
	Promotion to Officer	10	0.2%	10	0.2%	10	0.2%	10	0.4%	20	0.4%
	Redundancy	140	2.7%	~	0.1%	-	0.0%	-	0.0%	-	0.0%
Warfare (Submarine)											
Tanare (Submarine)	Total	80	9.4%	80	9.8%	70	8.7%	50	8.4%	40	7.2%
	Voluntary Outflow	30	4.0%	30	4.0%	40	4.5%	20	3.3%	20	2.8%
	Other Wastage	20	2.2%	20	2.1%	20	2.3%	10	2.1%	10	1.6%
	Time Expiry	30	3.2%	20	3.2%	10	1.7%	20	2.7%	10	1.9%
	Promotion to Officer	-	0.0%	~	0.5%	~	0.1%	~	0.3%	~	0.9%
	Redundancy	-	0.0%	-	0.0%	-	0.0%	-	0.0%	-	0.0%
Warfare (Air)											
,	Total	100	13.0%	80	11.5%	70	9.4%	50	8.2%	50	8.2%
	Voluntary Outflow	20	2.6%	40	5.0%	40	5.3%	30	5.0%	30	4.7%
	Other Wastage	10	1.8%	10	1.4%	10	2.0%	20	2.4%	10	2.0%
	Time Expiry	20	2.0%	20	2.7%	10	1.9%	~	0.2%	10	0.9%
	Promotion to Officer	~	0.5%	~	0.4%	~	0.3%	~	0.6%	~	0.6%
	Redundancy	50	6.0%	10	2.0%	-	0.0%	-	0.0%	-	0.0%
Engineering (Genera	I Service)										
• • •	Total	600	14.1%	680	17.4%	550	15.1%	420	10.3%	370	8.8%
	Voluntary Outflow	310	7.3%	430	10.9%	330	9.0%	250	6.3%	230	5.4%
	Other Wastage	80	1.9%	90	2.2%	110	2.9%	100	2.4%	90	2.2%
	Time Expiry	120	2.7%	150	3.9%	100	2.7%	50	1.3%	30	0.7%
	Promotion to Officer	10	0.3%	20	0.4%	20	0.5%	20	0.4%	20	0.4%
	Redundancy	80	2.0%	-	0.0%	-	0.0%	-	0.0%	-	0.0%
Engineering (Subma	rine)										
5 5	Total	200	9.5%	240	11.8%	240	12.6%	200	9.9%	160	7.5%
	Voluntary Outflow	110	5.2%	120	5.9%	140	7.1%	100	5.1%	70	3.5%
	Other Wastage	30	1.5%	50	2.3%	40	2.2%	60	2.7%	50	2.5%
	Time Expiry	60	2.7%	70	3.4%	60	3.0%	40	1.8%	20	1.2%
	Promotion to Officer	~	0.2%	~	0.2%	~	0.3%	~	0.2%	10	0.3%
	Redundancy	-	0.0%	-	0.0%	-	0.0%	-	0.0%	-	0.0%
Engineering (Air)											
	Total	240	7.7%	280	9.0%	260	8.7%	280	9.5%	280	10.1%
	Voluntary Outflow	110	3.3%	120	4.0%	170	5.7%	180	6.0%	180	6.5%
	Other Wastage	50	1.6%	50	1.5%	30	1.1%	40	1.5%	50	1.7%
	Time Expiry	70	2.2%	80	2.8%	40	1.3%	40	1.3%	40	1.2%
	Promotion to Officer	10	0.2%	20	0.7%	20	0.5%	20	0.7%	20	0.7%
	i iomotion to onice	10									

^{*} Total Figures in this table may deviate from those found in the UK Armed Forces Monthly Personnel Statistics. Please see page 6 for a comment on this. Jan-17 Edition.

			2012/2013		2013/2014		2014/2015		2015/2016	12 Mths to 1	st Jan 17		
		Nos.	%	Nos.	%	Nos.	%	Nos.	%	Nos.	%	Actual	Dec 1
Logistics													
-	Total	340	12.2%	290	11.2%	240	9.0%	240	9.6%	210	8.4%		2
	Voluntary Outflow	110	3.9%	110	4.3%	110	4.4%	110	4.5%	100	4.0%		1
	Other Wastage	80	2.9%	50	1.8%	60	2.5%	90	3.5%	70	2.7%		
	Time Expiry	90	3.3%	110	4.2%	50	2.0%	40	1.4%	40	1.5%		
	Promotion to Officer	~	0.1%	10	0.3%	~	0.2%	10	0.3%	10	0.2%		
	Redundancy	60	2.1%	20	0.7%	-	0.0%	-	0.0%	-	0.0%		
Medical													
	Total	120	12.5%	90	10.2%	90	9.5%	90	9.9%	100	11.3%		1
	Voluntary Outflow	50	5.1%	40	4.8%	40	4.4%	40	4.9%	40	5.0%		
	Other Wastage	20	2.1%	20	2.3%	20	2.3%	30	3.3%	30	3.6%		
	Time Expiry	20	2.5%	20	2.4%	20	2.2%	10	0.9%	10	1.5%		
	Promotion to Officer	10	1.0%	~	0.5%	~	0.6%	10	0.8%	10	1.1%		
	Redundancy	20	1.8%	~	0.2%	-	0.0%	-	0.0%	-	0.0%		
Other / No Spec													
Other / No Spec	Total		N/A		N/A		N/A		N/A	_	N/A		
	Voluntary Outflow	_	N/A	_	N/A	_	N/A	_	N/A	_	N/A		
	Other Wastage	_	N/A	_	N/A	_	N/A	_	N/A	_	N/A		
	Time Expiry	_	N/A	_	N/A	_	N/A		N/A	_	N/A		
	Promotion to Officer		N/A	_	N/A	_	N/A		N/A		N/A		
	Redundancy	-	N/A	-	N/A	-	N/A	-	N/A	-	N/A		
David Maria a Can	! 0												
Royal Marines Gen	Total	870	15.2%	440	7.7%	520	9.0%	460	8.0%	480	8.7%		30
	Voluntary Outflow	540	9.5%	220	3.9%	310	5.4%	260	4.6%	250	4.5%		10
	Other Wastage	180	3.2%	120	2.2%	120	2.1%	140	2.5%	160	3.0%		10
	Time Expiry	140	2.4%	70	1.3%	70	1.2%	40	0.7%	60	1.0%		
	Promotion to Officer	10	0.1%	20	0.4%	20	0.3%	10	0.7%	20	0.3%		
	Redundancy	-	0.1%	-	0.4%	-	0.0%	-	0.2%	-	0.0%		
	•												
Royal Marines Ban	d Service Total	20	5.3%	30	7.6%	20	7.3%	20	5.8%	20	4.4%		
	Voluntary Outflow	10	1.8%	10	2.6%	10	4.1%	10	2.6%	~	1.5%		
	Other Wastage	~	1.5%	~	1.2%	-	0.0%	~	0.9%	10	1.8%		
	Time Expiry	~	1.5%	10	3.2%	10	2.9%	10	2.0%	~	0.9%		
	Promotion to Officer	~	0.6%	~	0.6%	~	0.3%	~	0.3%	~	0.3%		
	Redundancy	-	0.0%	-	0.0%		0.0%	-	0.0%	-	0.0%		
Career													
Jareer	Total	-	N/A	_	N/A	_	N/A	_	N/A	_	N/A		
	Voluntary Outflow	_	N/A	_	N/A	_	N/A	_	N/A	_	N/A		
	Other Wastage	_	N/A	-	N/A	-	N/A	-	N/A		N/A		
	Time Expiry	_	N/A	-	N/A	-	N/A	_	N/A		N/A		
	Promotion to Officer	-	N/A	-	N/A	-	N/A	-	N/A		N/A		
	Redundancy	-	N/A	-	N/A	-	N/A	-	N/A		N/A		
	. Countainty		11075	•	1421		1471		1971		7 * 7		

^{*} Total Figures in this table may deviate from those found in the UK Armed Forces Monthly Personnel Statistics. Please see page 6 for a comment on this. Jan-17 Edition.

10a Trained Regular Royal Navy and Royal Marine Officer Voluntary Outflow Exits by Paid Rank*

	2	2012/2013	2	013/2014	20	014/2015	2	015/2016	12 Months to	Ist Jan 17	Actua
	Nos.	%	Nos.	%	Nos.	%	Nos.	%	Nos.	%	Dec 1
Total Officers	240	3.7%	260	4.3%	250	4.2%	240	4.1%	200	3.4%	10
Royal Navy Officers											
Total	200	3.7%	230	4.3%	230	4.4%	210	4.1%	170	3.3%	10
OF9	-	-	-		-		-	-	-	_	
OF8	-	-	-	-	-	-	-	-	-	-	
OF7	-	-	-	-	-	-	~	3.7%	-	-	
OF6	10	10.2%	10	13.9%	10	9.1%	~	2.9%	~	7.0%	
OF5	10	5.3%	20	6.4%	20	8.1%	20	7.3%	20	7.1%	~
OF4	40	4.3%	40	4.8%	50	5.2%	30	3.8%	40	4.0%	
OF3	70	3.9%	80	4.3%	80	4.4%	70	4.3%	60	3.2%	-
OF2	70	3.1%	80	3.7%	80	3.7%	80	4.1%	50	2.8%	~
OF1	-	-	-	-	~	1.0%	-	-	-	-	
Royal Marine Officers											
Total	30	4.1%	40	5.0%	20	2.9%	30	4.0%	30	3.7%	_
OF9	-		-	-	-	-	-	-	-	-	
OF8	-	-	-	-	-	-	-	-	-	-	
OF7	-	-	-	-	-	-	-	-	-	-	
OF6	~	27.3%	-	-	~	7.7%	~	15.2%	~	9.0%	
OF5	-	-	~	5.8%	~	9.8%	~	9.2%	~	2.9%	
OF4	10	5.1%	10	7.0%	-	-	~	4.0%	10	7.2%	
OF3	10	3.9%	10	4.7%	~	1.7%	10	3.5%	10	3.1%	
OF2	10	4.3%	20	5.2%	10	4.9%	10	4.6%	10	4.0%	~
OF1	-	-	-	-	-	-	-	-	-	-	

^{*} Total Figures in this table may deviate from those found in the UK Armed Forces Monthly Personnel Statistics. Please see the front pages for a comment on this.

	2	012/2013	2	013/2014	2	014/2015	2	015/2016	ſ	12 Months to	1st Jan 17	Actual
	Nos.	%	Nos.	%	Nos.	%	Nos.	%		Nos.	%	Dec 16
Total Ratings	1,610	6.2%	1,420	5.8%	1,490	6.2%	1,240	5.2%	[1,110	4.7%	60
Varfare (General Service)									ſ		1	
Total	320	6.6%	300	6.6%	310	7.0%	230	5.7%		180	4.8%	10
OR9	10	8.8%	~	3.3%	10	6.2%	10	6.4%		10	4.8%	
OR8	~	13.4%	~	9.3%	~	16.1%	~	32.9%		~	50.0%	
OR7	40	6.4%	20	4.2%	20	4.1%	20	4.3%		20	3.1%	
OR6	40	4.4%	30	3.5%	20	3.3%	20	3.4%		20	2.5%	
OR4	60	4.4%	60	5.2%	70	5.7%	50	4.9%		30	3.5%	
OR2	180	8.7%	180	9.8%	180	10.3%	120	7.4%		110	7.0%	
Warfare (Submarine)												
Total	30	4.0%	30	4.0%	40	4.5%	20	3.3%		20	2.8%	
OR9	~	11.5%	~	3.1%	-	-	~	3.2%		~	3.3%	
OR8	-	-	-	-	-	-	-	-		-	-	
OR7	~	2.9%	10	7.2%	~	4.2%	~	3.7%		~	1.3%	
OR6	~	1.6%	~	3.4%	~	0.9%	_	-		_	_	
OR4	~	2.3%	~	0.6%	~	1.8%	_	_		~	1.7%	
OR2	20	5.2%	20	4.9%	30	7.4%	20	5.7%		10	4.4%	
Marfara (Air)												
Warfare (Air) Total	20	2.6%	40	5.0%	40	5.3%	30	5.0%		30	4.7%	
OR9	~	3.1%	~	13.7%	10	21.9%	~	8.6%		~	12.3%	
OR8	-	-	-	-	-	-	-	-		-	-	
OR7	~	5.7%	~	6.2%	10	10.0%	~	6.5%		~	2.7%	
OR6	~	1.9%	10	5.3%	~	3.4%	~	2.1%		10	5.2%	
OR4	~	1.7%	10	3.7%	~	2.5%	10	5.9%		~	3.1%	
OR3	-	-	-	-	-	-	-	-		-	-	
OR2	10	2.9%	10	4.5%	10	5.4%	10	5.1%		10	5.3%	
Engineering (General Servi	ce)											
Total	310	7.3%	430	10.9%	330	9.0%	250	6.3%		230	5.4%	10
OR9	20	12.3%	10	6.7%	10	5.6%	10	2.6%		10	3.9%	
OR8	30	12.8%	40	15.4%	10	15.3%	10	19.3%		~	4.6%	
OR7	50	5.5%	70	9.0%	50	7.2%	30	4.6%		10	0.9%	
OR6	50	7.0%	70	11.0%	50	9.7%	20	3.7%		20	2.1%	
OR4	50	5.6%	80	9.3%	70	9.2%	70	7.6%		70	7.8%	
OR2	120	8.0%	170	12.7%	120	9.7%	110	7.6%		120	7.9%	10
Engineering (Submarine) Total	110	5.2%	120	5.9%	140	7.1%	100	5.1%		70	3.5%	10
OR9		4.8%		1.7%		1.4%		1.1%			1.8%	
OR8	~ 10	4.8% 4.0%	~	1.7%	~ 10	6.1%	~	0.7%		~	0.7%	
OR7									l	~ 10		
OR7 OR6	30	6.0%	40	7.9%	30	8.7%	20	5.7%		10	2.4%	
OR4	30 20	9.0%	30	11.9%	30 40	11.0%	10 40	4.6%		10 40	2.5%	-
OR2	20	5.3% 2.9%	20 20	5.8% 3.8%	30	10.7% 3.7%	30	8.1% 4.5%		20	7.9% 2.3%	
Engineering (Air)	440	2 20/	400	4.00/	470	E 70/	400	C 00/		400	C 50/	
Total	110	3.3%	120	4.0%	170	5.7%	180	6.0%		180	6.5%	10
OR9	~	5.5%	~	7.2%	~	3.9%	~	3.2%		~	4.1%	
OR8	~	2.0%	~	5.4%	~	2.8%	~	7.7%	l	~	14.6%	
OR7	20	3.5%	20	3.9%	30	6.5%	20	3.9%		20	3.4%	
OR6	20	3.0%	30	4.0%	30	4.5%	30	4.6%		30	4.6%	
		0.407	40	4 70/	00	0.00/	20	4.00/			4.70/	1
OR4	20	3.1%	10	1.7%	30	3.3%	30	4.2%	ı	30	4.7%	

^{*} Total Figures in this table may deviate from those found in the UK Armed Forces Monthly Personnel Statistics. Please see the front pages for a comment on this. Jan-17 Edition.

		2	2012/2013	2	013/2014	20	014/2015	2	015/2016	12 Months	to 1st Jan 17	Actual
		Nos.	%	Nos.	%	Nos.	%	Nos.	%	Nos.	%	Dec 16
Logistic	s											
	Total	110	3.9%	110	4.3%	110	4.4%	110	4.5%	100	4.0%	10
	OR9	~	6.5%	~	8.7%	~	1.6%	~	8.1%	~	7.9%	~
	OR8	-	-	-	-	-	-	-	-	-	-	-
	OR7	10	4.1%	10	5.5%	~	2.2%	10	4.3%	10	2.5%	~
	OR6	10	2.1%	10	3.5%	10	2.0%	10	2.0%	10	1.5%	~
	OR4	30	3.4%	20	3.2%	30	4.5%	20	2.0%	20	2.5%	~
	OR3	-	-	-	-	-	-	~	14.3%	-	-	-
	OR2	60	4.5%	60	4.9%	60	5.7%	70	6.8%	60	6.2%	~
Medical												
Wedical	Total	50	5.1%	40	4.8%	40	4.4%	40	4.9%	40	5.0%	~
	ODO		44.00/		44.40/		2.00/		0.00/		2.40/	
	OR9	~	11.2%	~	11.1%	~	3.6%	~	6.8%	~	3.4%	-
	OR8	-	-	-		-		-		~	342.9%	-
	OR7	~	3.3%	~	4.3%	10	5.1%	10	6.0%	10	5.1%	~
	OR6	~	2.8%	~	1.7%	10	4.7%	10	4.9%	~	2.5%	-
	OR4	20	5.6%	20	7.2%	10	4.3%	10	2.6%	10	2.6%	~
	OR3	-	-	-	-	-	-	-	-	-	-	-
	OR2	20	6.4%	10	4.1%	10	4.3%	20	6.6%	20	8.3%	-
Royal M	arines General Se	rvice										
	Total	540	9.5%	220	3.9%	310	5.4%	260	4.6%	250	4.5%	10
	OR9	10	10.2%	~	1.2%	~	3.5%	~	2.3%	~	1.1%	
	OR8	10	4.0%	10	3.9%	~	1.3%	10	2.7%	10	3.6%	~
	OR7	20	3.9%	10	1.9%	10	1.6%	~	1.1%	10	1.6%	_
	OR6	30	5.3%	10	1.1%	~	0.7%	10	1.8%	10	1.3%	
	OR4	140	12.7%	30	2.5%	30	2.8%	30	3.0%	20	1.9%	_
	OR3	20	3.0%	20	2.6%	20	3.5%	20	3.5%	30	3.9%	_
	OR3 OR2	330	11.8%	160	5.6%	240	3.5% 8.5%	180	6.7%	180	6.9%	10
Royal M	arines Band Servi Total	ce 10	1.8%	10	2.6%	10	4.1%	10	2.6%	_	1.5%	_
		10	1.070	10	2.070	10	-1.17U	10	2.370		1.570	
	OR9	-	-	-	-	-	-	-	-	-	-	-
	OR8	-	-	-	-	~	8.2%	-	-	-	-	-
	OR7	-	-	-	-	~	3.2%	-		-	-	-
	OR6	-	-	~	3.9%	~	2.1%	~	2.0%	-	-	-
	OR4	-	-	~	1.7%	-	-	~	1.6%	~	5.3%	-
	OR3	-	-	-	-	-	-	-	-	-	-	-
	OR2	10	3.3%	10	3.3%	10	5.9%	10	3.8%	~	1.1%	-

^{*} Total Figures in this table may deviate from those found in the UK Armed Forces Monthly Personnel Statistics. Please see the front pages for a comment on this.

11a	Trained Regular Royal Navy and Royal Marine Officer Promotions to Substantive Rank											
	2012/2013	2013/2014	2014/2015	2015/2016	12 Months to 1st Jan 17							
Total Officers	490	510	560	600	550							
OF7 and Above	10	10	10	10	10							
OF6	20	20	30	10	20							
OF5	30	50	70	50	40							
OF5 OF4	100	90	110	130	130							
OF3	210	220	240	290	240							
OF2	120	120	100	100	110							

446	Trained Regular Royal Navy and Royal Marine Rating and Other Rank
11b	Promotions to Substantive Rank

	2012/2013	2013/2014	2014/2015	2015/2016
Total Ratings	1,530	2,660	1,990	2,500
OR9	30	110	80	260
OR8	30	150	100	150
OR7	300	420	360	440
OR6	410	740	560	670
OR4	760	1,220	900	990
OR3	~	-	-	-

12a Gains to the Trained Regular Royal Navy and Royal Marines Officer Strength from Untrained by Branch

		2012/2013	2013/2014	2014/2015	2015/2010
Royal Navy	Officers				
	Total	290	240	280	250
Royal Marines	Officers				
	Total	50	50	60	60
	Warfare	140	110	140	100
	Engineer	100	80	100	80
	Logistics	20	20	30	20
	Medical	20	20	20	40
	Chaplain	~	~	-	10
	Other	-	-	-	
	Royal Marines General Service	50	50	60	60
	Royal Marines Band Service	~	-	-	~

12 Months to 1st Jan 17
310
40
130
90
40
30
10
-
40
~

		Jan-16	Feb-16	Mar-16	Apr-16	May-16	Jun-16	Jul-16	Aug-16	Sep-16	Oct-16	Nov-16	Dec-16
Royal Navy	Officers												
	Total	20	20	20	40	40	40	~	~	60	~	20	50
Royal Marines	Officers												
	Total	-	10	-	-	-	-	-	-	-	-	30	-
	Warfare	~	10	10	20	20	10	~	~	30	~	10	20
	Engineer	20	10	10	~	10	10	-	~	10	~	10	10
	Logistics	-	-	-	10	~	10	-	-	10	-	-	10
	Medical	-	-	-	10	10	~	-	-	~	-	-	~
	Chaplain	-	~	-	-	-	-	-	-	~	-	-	-
	Other	-	-	-	-	-	-	-	-	-	-	-	-
	Royal Marines General Service	-	10	-	-	-	-	-	-	-	-	30	
	Royal Marines Band Service	-	~	-	-	-	-	-	-	-	-	-	-

		2012/2013	2013/2014	2014/2015	2015/2016	12 Months to 1st Jan 17
Royal Navy	Ratings					
	Total	980	1,230	1,580	1,440	1,260
Royal Marines	Other Ranks Total	540	650	520	360	360
Warfare	Total	270	310	450	400	330
(General Service)	Warfare Specialist (WS)	120	120	160	140	30
, , , , , , , , , , , , , , , , , , , ,	WS (Above Water Tactical)	-	-	-	20	80
	WS (Above Water Warfare)	-	-	-	-	~
	WS (Electronic Warfare)	-	-	-	-	10
	WS (Under Water)	-	-	-	~	~
	Comms Info Systems Specialist Hydrographic/Meteorological (H/M)	40 20	40 20	80 20	10 20	10
	H/M (Hydrographic)	-	-	-	~	10
	H/M (Meteorological)	~	-	-	-	10
	Mine Warfare	40	50	50	40	40
	Diver	20	30	30	30	30
	Seaman Specialist	20	40	100	110	90
	Naval Airman (Photographer) Physical Training Instructor	-	-	-]	
	Royal Naw Police	-	-			
	Communications Technician	10	10	10	20	20
	Unspecified	-	-	-	-	-
Warfare	Total	40	50	80	60	40
(Submarine)	Coxswain (Submarines)	-	-	-	-	
	Warfare Specialist (Sensors Submarines) Warfare Specialist (Tactical Submarines)	20 10	30 10	40 20	20 30	10 30
	Comms Info Systems Spec (Submarines)	10	10	20	10	30
	Unspecified	-	-	-	-	-
Warfare (Air)	Total	20	30	70	60	50
	Aircrewman	-	~	-	-	~
	Naval Airman (Aircraft Control) Naval Airman (Aircraft Handler)	10 10	30	10 60	10 50	10 40
	Royal Marines Aircrewman	-	-	-	-	40
	Unspecified	-	-	-	-	_
Engineering	Total	210	310	350	370	340
(General Service)	Marine Engineer Mechanic	-	-	-	-	-
	Weapon Engineer Mechanic	-	-	-	-	-
	Engineer Technician (Marine Engineer) Engineer Technician (Weapon Engineer)	150 60	200 120	190 160	200 170	200 150
	Unspecified	-	-	-	-	-
Engineering	Total	130	150	190	130	150
(Submarine)	Marine Engineer Mechanic	-	-	-	-	-
	Weapon Engineer Mechanic	-	-	-	-	-
	Engineer Technician (Marine Engineer Sub)	90	90	110	60 70	100 50
	Engineer Tech (Weapon Engineer Sub)	40	70	80	70	50
Engineering (Air)	Total	100	190	200	210	180
5	Air Engineer Artificer	-				-
	Air Engineer Mechanic	-	-	-	-	-
	Air Engineer Technician	100	180	190	200	170
	Naval Airman (Survival Equipment)	-	10	10	10	10
	Unspecified	-	-	-	-	-
Logistics	Total	140	120	180	160	130
Logistics	Caterer	-	-	-	-	-
	Chef	40	50	90	50	40
	Steward	20	30	10	20	10
	Supply Chain	30	30	40	50	40
	Writer	50	20	30	50	30
	Family Service	-	-	-	-	-
	Unspecified	-	-			-
Medical	Total	60	60	60	50	40
	Dental Hygienist	-	-	-	-	
	Dental Surgery Assistant	~	~	~	~	10
	Medical Assistant	40	50	40	40	20
	Naval Nurse	10	~	20	10	10
	Medical Technician	~	~	-	~	~
	Royal Marines Medical Assistant Unspecified	-	-	-	_	-
	Опоробино	-	-	-		
RM General Service	e Total	520	630	490	350	340
					[ſ
						l l
RM Band Service	Total Band	20 20	20 20	30 30	20 10	20 20

1,260
360
330
30 80
~
10
10
10
10 40
30 90
-
-
20
40
10
30
-
50 ~
10
40
-
340
200
150
150
100 50
180
-
170
10
130
40
10
40 30
-
40 -
10 20
10
-
-
340
20
20

		Jan-16	Feb-16	Mar-16	Apr-16	May-16	Jun-16	Jul-16	Aug-16	Sep-16	Oct-16	Nov-16	Dec-16
Royal Navy	Ratings												
	Total	100	110	120	80	50	200	120	10	160	110	110	100
Royal Marines	Other Ranks												
.,	Total	20	40	-	40	-	60	50	-	70	30	20	30
144	Total		50	40			50	40		40			
Warfare (General Service)	Total Warfare Specialist (WS)	20 10	50 10	10	-	20 10	-	40	-	40 ~	20	30	20
	WS (Above Water Tactical)	~	10	10	-	10	10	10	~	30	-	-	-
	WS (Above Water Warfare)	-	-	-	-	-	-	-	-	-	-	-	~
	WS (Under Water) WS (Electronic Warfare)	-	-	-	-	-	-	-	-	~	-	10	~
	Comms Info Systems Specialist	-	-	-	-	-		-	-	-	-	-	-
	Hydrographic/Meteorological (H/M)	~	10	-	-	-		-	-	-	-	-	-
	H/M (Hydrographic) H/M (Meteorological)	-	~	-	-	-	~	10	-	-	-	-	10
	Mine Warfare	-	10	10	-	-	10	-	-	-	10	-	-
	Diver	-	10	-	-	-	10	10	-	-	-	~	-
	Seaman Specialist Naval Airman (Photographer)	-	10	20	-	10	10	10	-	10	10	10	-
	Physical Training Instructor	-	-	-	-		-	-	-	-	-	-	
	Royal Navy Police	-	-	-	-	-		-	-	-	-	-	-
	Communications Technician	-	-	-	-	-	10	-	-	-	-	10	-
	Unspecified	-	-	-	-	-	-	-	-	-	-	-	-
Warfare	Total	~	-	~	10	-	10	10	-	~	~	-	10
(Submarine)	Coxswain (Submarines)	-	-	-	-	-	-	-	-	-	-	-	-
	Warfare Specialist (Sensors Submarines) Warfare Specialist (Tactical Submarines)	-	-	~	~	-	10	10	-	~	~	-	~
	Comms Info Sys Specialist (Submarines)	-	-	-	-	-	-	-	-	-	-	-	
	Unspecified	-	-	-	-	-	-	-	-	-	-	-	-
Warfare (Air)	Total	10	_	20			20	_	_	_	_	_	_
wanare (Air)	Aircrewman	-	-	-	-	-	~	-	-	-	-	-	-
	Naval Airman (Aircraft Control)	10	-	-	-	-	-	-	-	-	-	-	-
	Naval Airman (Aircraft Handler) Royal Marines Aircrewman	-	-	20	-	-	20	-	-	-	-	-	-
	Unspecified	-	-	-	-	-	-	-	-	-	-	-	-
Engineering	Total	10	20	20	10	10	60	30	-	60	30	50	40
(General Service)	Marine Engineer Mechanic Weapon Engineer Mechanic	-	-	-	-	-	-	-	-	-	-	-	-
	Engineer Technician (Marine Engineer)	-	20	20	10	-	40	10	-	30	20	20	20
	Engineer Technician (Weapon Engineer)	10	~	-	-	10	10	20	-	30	10	40	10
	Unspecified	-	-	-	-	-	-	-	-	-	-	-	-
Engineering	Total	30	-	~	20	-	30	20	~	10	20	-	10
(Submarine)	Marine Engineer Mechanic	-	-	-	-	-	-	-	-	-	-	-	-
	Weapon Engineer Mechanic Engineer Technician (Marine Engineer Sub)	20	-	~	20	-	20	20	-	10	10	-	10
	Engineer Tech (Weapon Engineer Sub)	10	-	~	10	-	10	~	~	~	10	-	-
Engineering (Air)	Total Air Engineer Artificer	20	20	10	20	10	10	20	~	20	20	10	20
	Air Engineer Mechanic	-	-	-	-	-	-	-	-	-	-	-	-
	Air Engineer Technician	10	20	10	20	10	10	20	~	20	20	10	20
	Naval Airman (Survival Equipment) Unspecified	10	~	-	-	-	-	-	-	-	-	-	-
	Orispecifica												
Logistics	Total	10	10	10	20	10	20	10	~	20	-	20	~
	Caterer Chef	10	~	~	~	-	-	10	-	-	-	-	-
	Steward	-	-	10	~	~	-	-	~	~	-	-	-
	Supply Chain	-	10	~	10	-	10	~	-	10	-	10	~
	Writer Family Service	~	-	~	10	-	10	~	-	10	-	~	-
	Unspecified	-	-	-	-			-	-	-	-	-	-
Medical	Total Dental Hygianist	~	~	~	~	~	~	~	~	10	~	~	~
	Dental Hygienist Dental Surgery Assistant	-	-	-	~	-	-	-	~	~	-	-	~
	Medical Assistant	-	-	~	~	-	-	~	-	10	~	-	-
	Naval Nurse Medical Technician	~	~	-	-	~	~	-	-	~	~	~	~
	Royal Marines Medical Assistant	-	-	-	-	-	-	-	-	-	-	-	-
	Unspecified	-	-	-	-	-	-	-	-	-	-	-	-
PM Comers! Com.	Total		40		40						20		-
RM General Service	: IVIAI	20	40	-	40	-	60	50	-	60	30	20	30
RM Band Service	Total	~	-	-	~	-	-	-	-	10	-	~	-
	Band	~	-	-	~	-	-	-	-	10	-	~	-
	Bugler	~	-	-	~	-	-	-	-	-	-	-	

Trained Intake to the Regular Royal Navy and Royal Marine Service 13 12 Months to Actual 1st Jan 17 Dec 16 2012/2013 2013/2014 2014/2015 2015/2016 **Total Officers** 10 10 20 10 ~ Warfare Engineer Logistics 10 Medical Chaplain Royal Marines General Service Royal Marines Band Service No Value **Total Ratings** 60 70 60 80 100 10 Warfare (General Service) 20 10 10 20 20 Warfare (Submarine) Warfare (Air) Engineering (General Service) 10 20 20 Engineering (Submarine) 10 Engineering (Air) 10 20 Logistics 10 10

10

10

10

10

10

20

30

Medical

Royal Marines General Service

Royal Marines Band Service

The figures above show trained intake to the regular strength from Civil Life, from Another Service, from LTA,

To Other Ranks from Officer and To Officer from Other Ranks