

# **Smart Meters**

Quarterly Report to end September 2016

Statistical Release: Experimental National Statistics



#### © Crown copyright 2016.

You may re-use this information (not including logos) free of charge in any format or medium, under the terms of the Open Government Licence.

To view this licence, visit <a href="www.nationalarchives.gov.uk/doc/open-government-licence/version/3/">www.nationalarchives.gov.uk/doc/open-government-licence/version/3/</a> or write to the Information Policy Team, The National Archives, Kew, London TW9 4DU, or email: <a href="mailto:psi@nationalarchives.gsi.gov.uk">psi@nationalarchives.gsi.gov.uk</a>.

Any enquiries regarding this publication should be sent to us at <a href="mailto:energyefficiency.stats@beis.gov.uk">energyefficiency.stats@beis.gov.uk</a>.

This publication is available for download at <a href="https://www.gov.uk/government/publications">www.gov.uk/government/publications</a>.

# **Contents**

Contents	2
Executive Summary	3
Chapter 1: Introduction to Smart Metering	4
1.1 Overview	4
1.2 Types of Premise	5
1.3 Types of Supplier	5
1.4 Types of Gas and Electricity meters	6
1.5 Further information	7
Chapter 2: Domestic Smart Metering	8
2.1 Smart meter installations in domestic properties	8
2.2 Operational meters in domestic properties	9
Chapter 3: Non-domestic Smart Metering	11
3.1 Installations in smaller non-domestic sites	11
3.2 Operational meters in smaller non-domestic sites	12
Annex A: Data and processing	14

# **Executive Summary**

This quarterly release presents statistics on the roll-out of smart meters in Great Britain. It includes information on the number of smart meters installed in domestic properties and smaller non-domestic sites in the last quarter (Q3 2016) by the large energy suppliers, as well as the total number of meters large suppliers operated at the end of quarter three 2016

For completeness, information on small energy suppliers<sup>1</sup> to the end of December 2015 is also included in this report.

#### **Key findings:**

#### Smart meter installations

- A total of 815,000<sup>2</sup> domestic smart meters were installed by the large energy suppliers in the third quarter of 2016 (353,700 gas and 461,300 electricity meters). This represents a 31 per cent increase in domestic smart meter installations compared to the previous quarter.
- Over the same period, 13,600 smart and advanced meters were installed in smaller non-domestic sites by large energy suppliers (of which 7,800 were advanced meters and the rest smart meters). This represents an 18 per cent decrease in overall smart and advanced meter installations compared to quarter two 2016.

#### Smart meters in operation

- As at 30 September 2016 there were 4.05 million meters operated in smart mode by large energy suppliers in domestic properties across Great Britain. Overall, this represents 8 per cent of all domestic meters operated by large energy suppliers.
- As at 30 September 2016 there were 563,400 (47,900 gas and 515,500 electricity) non-domestic smart and advanced meters operating in smart mode or with advanced functionality by large energy suppliers. This represents around one in five of all non-domestic meters operated by large energy suppliers.
- There are now over 4.89 million smart and advanced meters operating across homes and businesses in Great Britain, by both large and small energy suppliers<sup>3,4</sup>.

<sup>&</sup>lt;sup>1</sup> Small energy supplier statistics are collected on annual basis, therefore information on these suppliers relate to the last full calendar year, 2015.

<sup>&</sup>lt;sup>2</sup> Individual numbers are independently rounded to the nearest 100 and can result in totals that are different from the sum of their constituent items.

<sup>&</sup>lt;sup>3</sup> Due to the differing data collection frequency for large and small suppliers, the total quoted reflects the latest operating figures available (as at 30 September 2016 for large suppliers and 31 December 2015 for small suppliers).

<sup>&</sup>lt;sup>4</sup> There is a likelihood that small suppliers approaching the 250,000 customer threshold by end year, will transition to 'large' supplier status over the course of the next calendar year.

# Chapter 1: Introduction to Smart Metering

### 1.1 Overview

The Government is committed to ensuring that every home and small business in the country is offered a smart meter by the end of 2020, delivered as cost effectively as possible. The Smart Metering Programme aims to roll-out over 50 million smart gas and electricity meters to all domestic properties and smart or advanced meters to smaller non-domestic sites in Great Britain - impacting approximately 30 million premises. Further information about the Programme can be found on the <a href="Gov.uk">Gov.uk</a> website.

The Smart Metering Programme is being delivered in two phases. The Foundation Stage, which began in 2011, during which the Government engaged with the energy industry, consumer groups and other stakeholders and has put commercial and regulatory frameworks in place to support smart metering, trial and test systems, protect consumers and learn lessons from early installations. Followed by the main installation stage, which has begun and will run to the end of 2020. This is the period when most households and small businesses will have smart meters installed by their energy supplier using the national smart meters data and communications infrastructure.

Energy suppliers are responsible for planning and delivering the installation of smart meters for their customers and are free to plan the roll-out in a way that suits their business and the needs of their customers, subject to the requirement to complete the roll-out by the end of 2020. As such, energy suppliers proposed approaches to the roll-out vary and take into account factors such as the location of their customer base, installation workforce and when their customers would need their traditional meters replaced on a routine basis. The approaches adopted by energy suppliers may also change as they progress through the roll-out. Fluctuations in the number of smart meters installed each quarter is therefore expected, as different energy suppliers install smart meters according to their own commercial strategies.

The first statistical report on the progress of Smart Metering roll-out obligation for the large energy suppliers was published in September 2013 and has been updated every quarter since. The Q4 2015 report published, for the first time, figures on small suppliers (see Section 1.3 for further details on large and small suppliers). These are included in this report for completeness.

BEIS will continue to monitor smart meter installations and the number of meters in operation in Great Britain on a quarterly basis until the end of the Programme. More detailed information on the methodology used to produce estimates of the number of meters installed and operating during the roll-out period is included in the accompanying methodology note, available at:

https://www.gov.uk/government/collections/smart-meters-statistics

## 1.2 Types of Premise

Under the smart meter obligations, energy suppliers are required to replace traditional meters with smart or advanced meters, in two types of property.

#### **Domestic Properties**

Domestic properties are defined as properties where the customer is supplied with electricity or gas, wholly or mainly for domestic purposes.

#### Smaller non-domestic sites

These are business or public sector customers whose sites use low to medium amounts of electricity (defined as a smaller non-domestic site falling within Balancing and Settlement Code Profile Classes<sup>5</sup> 1, 2, 3 or 4) or gas (defined as a smaller non-domestic site using less than 732MWh of gas per annum). The sites therefore range from individual micro- and small businesses to the smaller sites of private and public sector organisations.

### 1.3 Types of Supplier

#### Large energy suppliers

Large energy suppliers are defined as those that supply gas or electricity to at least 250,000 domestic customers; they may also supply non-domestic sites. A large energy supplier need only supply 250,000 domestic customers a single fuel to be classed as a large energy supplier (i.e. an energy supplier supplying gas to 250,000 domestic customers but who does not supply electricity customers is still classed as a large energy supplier). Under their supply licence conditions large energy suppliers are required to provide numbers of smart meter installations and meters in operation to BEIS on a quarterly basis. This information is reported in the quarterly statistics.

Currently eleven energy suppliers meet these criteria and are thus referred to as large energy suppliers throughout this report (see Annex A for further details).

#### **Small energy suppliers**

Small energy suppliers are defined as those that supply gas to less than 250,000 domestic customers and electricity to less than 250,000 domestic customers; they may also supply non-domestic sites. Under their supply licence conditions, small energy suppliers are required to provide information to BEIS on an annual basis and are therefore reported on at the end of the calendar year (to 31 December).

Currently 36 small energy suppliers were required to provide data returns under these conditions and are referred to as small suppliers throughout this report (see Annex A for further details).

<sup>&</sup>lt;sup>5</sup> https://www.elexon.co.uk/knowledgebase/profile-classes/

### 1.4 Types of Gas and Electricity meters

#### **Smart Meters**

Smart meters are the next generation of gas and electricity meters and offer a range of intelligent functions. All domestic consumers will be offered an In-Home Display (IHD) as part of the smart meter roll-out, which shows how much energy is being used, and how much it is costing, in near-real-time. This information will help them control and manage their energy use, save money and reduce emissions. Smart meters will also bring an end to estimated meter readings, providing consumers with more accurate bills.

A smart meter is compliant with the Smart Meter Equipment Technical Specification (SMETS) and has functionality such as being able to transmit meter readings to energy suppliers and receive data remotely. Each large energy supplier reports the number of smart meters it has installed and is operating in smart mode to BEIS on a quarterly basis, while small suppliers report to BEIS on an annual basis. This includes both meters that are SMETS compliant and those they expect to upgrade to become SMETS compliant. Some smart meters currently installed will need to receive updates before they are fully SMETS compliant.

Only smart meters that meet the SMETS regulations count towards supplier roll-out obligations. Energy suppliers must take all reasonable steps to replace other meter types in domestic properties with these meters by the end of 2020 in order to fulfil their licence conditions.

#### **Smart-type Meters**

Some suppliers have chosen to make an early start by rolling out smart-type meters without the full functionalities included in SMETS. Energy suppliers have learned lessons from installing and operating smart-type meters, which will benefit the smart meter roll-out and has allowed their customers to have early access to some of the benefits of smart metering. All data relating to smart-type meters are referred to as such, in this report.

Smart-type meters are not classed as 'smart meters' and therefore do not count towards the supplier's roll-out obligation in domestic sites. Smart-type meters installed in domestic properties will need to be replaced with SMETS compliant smart meters by the end of 2020 in accordance with energy suppliers' roll-out obligations.

Smart-type meters however exceed the minimum specification for advanced meters (described below) and will count towards supplier roll-out obligations in smaller non-domestic sites.

#### **Advanced Meters (only installed in smaller non-domestic sites)**

Advanced meters must, at minimum, be able to store half-hourly electricity and hourly gas data, to which the customer can have timely access and the supplier has remote access. However, meters described as "advanced" in this report may have additional functions found in a smart meter that meets the Government's technical specification.

<sup>&</sup>lt;sup>6</sup> https://www.gov.uk/government/uploads/system/uploads/attachment\_data/file/381535/SMIP\_E2E\_SMETS2.pdf

#### **Traditional Meters**

Traditional meters are currently found in most domestic and smaller non-domestic sites and do not have any smart capability. Traditional meters will be replaced by smart and advanced meters during the smart meter roll-out.

#### 1.5 Further information

The next quarterly publication is planned for publication on 30 March 2017 at 9.30am. The content and format of the quarterly smart meters statistical report is open to review and will seek to include more relevant information as it becomes available (for example, roll-out progress on the next generation of SMETS meters). The format and context may be subject to change in future versions.

Any enquiries or comments in relation to this statistical release (including suggestions for developing the publication) should be sent to Masuma Ahmed in the Smart Meter Statistics Team at the following email address:

energyefficiency.stats@beis.gov.uk

Contact telephone: 0300 068 5922

The statistician responsible for this publication is Julian Prime.

Further information on energy statistics is available at: <a href="https://www.gov.uk/government/organisations/department-for-business-energy-and-industrial-strategy/about/statistics">https://www.gov.uk/government/organisations/department-for-business-energy-and-industrial-strategy/about/statistics</a>

# **Chapter 2: Domestic Smart Metering**

This chapter reports on the latest number of smart meters installed in domestic properties during the third quarter of 2016 by the large energy suppliers; as well as the final number of meters operating in smart mode as at the end of Quarter 3, 30 September 2016.

Also presented here are the latest domestic smart meter installation activity reported by small energy suppliers during the full 2015 calendar year, and the number operated as at 31 December 2015<sup>7</sup>.

Detailed breakdowns on installation and operating figures can be found in the accompanying tables to this report, available at:

https://www.gov.uk/government/collections/smart-meters-statistics

### 2.1 Smart meter installations in domestic properties

A total of 815,000 smart meters were installed by the large energy suppliers in the third quarter of 2016 (353,700 gas and 461,300 electricity meters)<sup>8</sup>. This represents a 31 per cent increase in smart meter installations compared to the previous quarter (32 per cent increase for gas smart meters and 30 per cent increase for electricity smart meters).

From the start of the Programme up until 30 September 2016, large energy suppliers have reported installing an estimated total of 4,044,100 smart meters across domestic properties in Great Britain – 1,690,700 of which have been gas smart meters and 2,353,400 have been electricity smart meters.

Small energy suppliers have reported installing a total of 285,000 smart meters during the 2015 calendar year, of which, 137,500 were gas smart meters and 147,500 electricity smart meters.

Collectively across both large and small suppliers, around 4.33 million smart meters have been installed in domestic properties to date – 4.04 million of which were installed by the large energy suppliers<sup>9</sup>.

<sup>&</sup>lt;sup>7</sup> Note, a repeat of the small supplier statistics are presented from the March 2016 publication for completeness, as these are collected on an annual basis, with 2015 being the most recent period.

<sup>&</sup>lt;sup>8</sup> Individual numbers are independently rounded to the nearest 100 and can result in totals that are different from the sum of their constituent items.

Due to the differing data collection frequency for small and large suppliers, the installation total quoted reflects all cumulative installations as at 30 September 2016 for large suppliers and 31 December 2015 for small suppliers.

Figure 1 shows the installation activity by large energy suppliers over the course of the Programme. More electricity smart meters have been installed every quarter compared to gas smart meters – this is due to some properties having only electricity supplied and also some energy suppliers choosing to carry out electricity only installations at present.

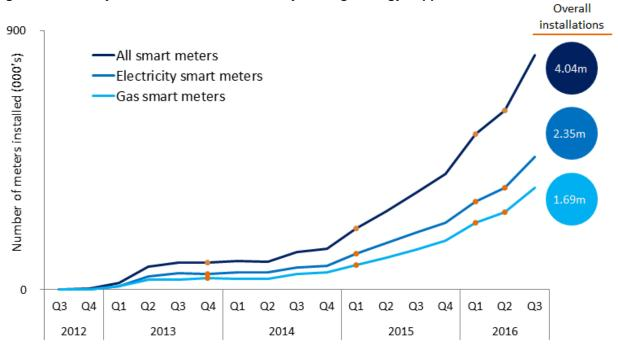


Figure 1: Quarterly domestic installation activity for large energy suppliers

Marks the inclusion of additional large suppliers to the series

Note, the above chart excludes historic data which can be found in the accompanying Excel Table 1a.

### 2.2 Operational meters in domestic properties

As of 30 September 2016, there were a total of 21.70 million gas meters and 26.25 million electricity meters operated by large energy suppliers in domestic properties across Great Britain. Table 1 below shows the breakdown of all large supplier operated meters by different meter and fuel types. Note, only smart meters count towards the roll-out figures reported under this Programme.

Table 1: Domestic meters operated by large energy suppliers as at 30 September 2016<sup>10</sup>

Meters operated as at 30 September 2016	Smart Meters	Smart-Type Meters	Traditional Meters	All Meters
Gas	1,708,900	328,100	19,663,200	21,700,200
Electricity	2,339,500	562,600	23,349,500	26,251,600
Gas and Electricity	4,048,400	890,700	43,012,700	47,951,800

<sup>&</sup>lt;sup>10</sup> Individual numbers are independently rounded to the nearest 100 and can result in totals that are different from the sum of their constituent items.

The number of smart meters in operation is defined as the number of smart meters that energy suppliers are operating in smart mode.

As expected, large energy suppliers have seen a steady increase in the number of smart meters in operation from quarter to quarter<sup>11</sup> and as at 30 September 2016 there were 4.05 million meters operating in smart mode in domestic properties across Great Britain. Overall, this represents 8 per cent of all domestic meters operated by large energy suppliers.

The number of smart meters operating in smart mode at the end of quarter three 2016 (4.05 million) is more than the cumulative installed to date (4.04 million) by the large suppliers. These numbers are not comparable due to the transition of suppliers between the small and large classifications used in this series. Where installation data have been published previously, they have not been transferred across to the supplier's new classification. However, operational totals are reported at the end of each quarter (large suppliers) or year (small suppliers) and therefore reflect current classifications. Therefore the installations carried out by small suppliers prior to transitioning to the 'large' supplier classification *remain* in the overall small supplier totals, but the number of meters they currently operate, are now included in the large supplier totals.

Other reasons operational and installation figures may differ are included in the methodology note for this publication.

It should be noted, the total number of domestic meters in operation is seen to fluctuate between quarters. This occurs for a variety of reasons: for example, meter installations in new buildings, building demolitions and customers switching to and from small energy suppliers.

<sup>&</sup>lt;sup>11</sup> See Table 2a in accompanying tables: <a href="https://www.gov.uk/government/collections/smart-meters-statistics">https://www.gov.uk/government/collections/smart-meters-statistics</a>

# Chapter 3: Non-domestic Smart Metering

This chapter reports on the latest number of smart and advanced meters installed in smaller non-domestic sites during the third quarter of 2016 by large energy suppliers; and the number of meters operated by large suppliers as at 30 September 2016.

Also presented here are the latest smart and advanced meter installation activity reported by small energy suppliers during the full 2015 calendar year<sup>12</sup>.

Detailed breakdowns on installation and operating figures can be found in the accompanying tables to this report, available at:

https://www.gov.uk/government/collections/smart-meters-statistics

#### 3.1 Installations in smaller non-domestic sites

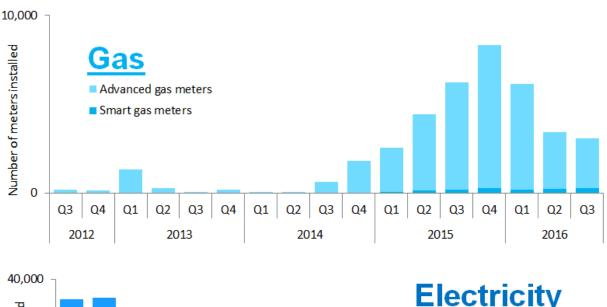
In the third quarter of 2016, there were 13,600 smart and advanced meters installed in smaller non-domestic sites by large energy suppliers (of which 7,800 were advanced meters and the rest smart meters). This represents an 18 per cent decrease in overall smart and advanced meter installations compared to quarter two 2016.

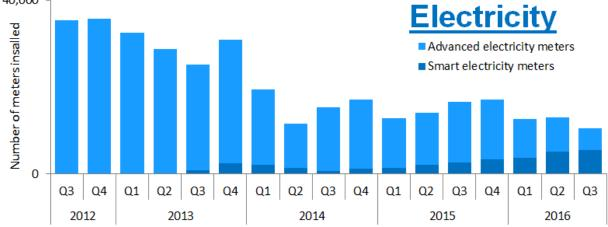
Figure 2 shows the number of non-domestic smart and advanced meter installations over time. From the chart, it is apparent that installation volumes tend to fluctuate from one quarter to the next. This is primarily a result of energy suppliers utilising the Foundation Stage to plan their own installation strategies and refining their reporting methods and back-end systems to provide more accurate information on their non-domestic meter portfolio.

Advanced meters continue to comprise the majority of non-domestic meter installations (across both gas and electricity).

Note, a repeat of the small supplier statistics are presented -from the March 2016 publication for completeness, as these are collected on an annual basis, with 2015 being the most recent period.

Figure 2: Number of smart and advanced meters installed by large energy suppliers in smaller non-domestic sites, by fuel type and quarter





Note, the above chart excludes historic data which can be found in the accompanying Excel Tables 3a, 3b and 3c.

### 3.2 Operational meters in smaller non-domestic sites

As of 30 September 2016, there were a total of 2.58 million meters operated by large energy suppliers in smaller non-domestic sites in Great Britain. Of these, 2.12 million are electricity meters and 0.47 million are gas meters<sup>13</sup>.

<sup>&</sup>lt;sup>13</sup> Individual numbers are independently rounded to the nearest 2 decimal place and can result in totals that are different from the sum of their constituent items.

The total number of smart and advanced meters in operation is defined as the number of smart and advanced meters which energy suppliers are operating in smart mode, or with advanced functionality, at the end of each quarter.

The total number of meters in operation in smaller non-domestic sites is seen to fluctuate between quarters. This occurs for a variety of reasons: for example, meter installations in new buildings, building demolitions and customers switching to and from small energy suppliers who do not operate smart or advanced meters in either a smart mode or with advanced functionality.

At 30 September 2016, there were 563,400 (47,900 gas and 515,500 electricity)<sup>14</sup> non-domestic smart and advanced meters operating in smart mode or with advanced functionality by large energy suppliers. This represents one in five of all non-domestic meters operated by large energy suppliers.

<sup>&</sup>lt;sup>14</sup> Individual numbers are independently rounded to the nearest 100 and can result in totals that are different from the sum of their constituent items.

# Annex A: Data and processing

#### **Energy Suppliers**

The table below lists the energy suppliers included in the analysis for this report.

#### **Large Energy Suppliers:**

- British Gas
- E.ON
- EDF Energy
- Extra Energy
- First Utility
- Npower
- Ovo Energy
- Scottish Power
- SSE
- Utilita
- Utility Warehouse

#### **Small Energy suppliers**

- Axis for Business
- Better Energy
- Bulb
- Business Energy Solutions
- Contract Natural Gas
- Co-operative Energy
- Corona Energy
- Crown Gas and Power
- D-Energi
- Dong Energy
- Dual Energy
- Economy Energy
- Economy Gas
- Ecotricity
- E-Energy
- Extra Energy (small supplier at 31 December 2015)
- Flow Energy
- Gaz Prom
- GB Energy Supply
- GDF Suez Energy
- Gnergy
- Go Effortless Energy
- Good Energy
- Green Energy
- Green Star Energy
- Haven Power
- Hudson Energy
- iSupply Energy
- LoCO2 Energy
- Opus Energy
- Regent Gas

- Robin Hood Energy
- Smartest Energy
- Spark Energy
- TEG
- Total Gas and Power
- Utilia (small supplier at 31 December 2015)
- Zog Energy

#### **Experimental Statistics**

These data are released as Experimental National Statistics, this means they are new statistics and have not undergone the full evaluation process that is required for National Statistics. They are published in order to involve users and stakeholders in their development and as a means to build in quality assurance during development.

More information on the methodology is included in the accompanying Methodology note: <a href="https://www.gov.uk/government/collections/smart-meters-statistics">https://www.gov.uk/government/collections/smart-meters-statistics</a>

As with any new data collection, there are likely to be some data quality issues to resolve as the process beds in. Therefore, data in the quarterly reports should be treated as provisional and subject to revision.

Any revisions will be marked in the data tables and for any significant revisions we will provide an explanation of the main reasons.

© Crown copyright 2016

Department for Business, Energy & Industrial Strategy
3 Whitehall Place, London SW1A 2AW

www.gov.uk/beis