

COMMERCIAL-IN-CONFIDENCE

Comparative Analysis of Silicone Implant Samples

MHRA

October 2012

LGCNW15655



Comparative Analysis of Silicone Implant Samples

Medicines and Healthcare Products Regulatory Agency Floor 4-Y 151 Buckingham Palace Road LONDON SW1W 9SZ

Prepared by:

Technical Approval:

Quality Approval:

Date: October 2012

Report Reference: LGCNW15655

Executive Summary

The aim of the study was to investigate potential chemical differences between the filler material present in silicone implant samples by a comparative analysis of a series of different batches of PIP material together with samples from several alternate suppliers of medical grade material.

The results show no significant differences in the bulk composition between the PIP samples and the medical grade materials.

The analysis does show significantly higher levels of extractable siloxane related species in the PIP samples when compared with the medical grade materials. There is no evidence of any other significant organic impurities in any of the samples tested.

The profile of extractable metals shows no significant differences between the PIP and the medical grade materials with the exception of Platinum where higher levels were found to be present in the medical grade material.

LGCNW15655 Page 3 of 42

1. Background

To investigate potential differences between the filler material present in silicone implant samples. To include analysis of a series of different batches of PIP material plus samples from several alternate suppliers of medical grade material.

2. Samples Received

Customer Reference	Lot Ref	LGC Reference
PIP_IMGHC-TX-H-270	41609	15655-1
PIP_IMGHC-TX-H-130	02808	15655-2
PIP_IMGHC-TX-S-225	37908	15655-3
PIP_IMGHC-TX-H-270	27609	15655-4
PIP_IMGHC-TX-H-130	13606	15655-5
		15655-6
		15655-7
		15655-8
		15655-9
		15655-10
		15655-11

LGCNW15655 Page 4 of 42

3. General Procedure

Samples of silicone implant material analysed as follows;

3.1 Compositional Profile

3.1.1 FTIR Spectroscopy

FTIR of the implant filler to profile the chemical composition.

3.1.2 GC-MS

Samples of implant filler dissolved in ethyl acetate and analysed using GC-MS. Data screened against the NIST mass spectral library to profile the siloxane chain length distribution and identify any volatile organic additives and impurities by comparison of the experimental and library data.

3.2 Extractable Profile

3.2.1 GC-MS

Samples of implant filler extracted by reflux in hexane and then analysed using GC-MS to identify residual monomers, cyclic and linear oligo-siloxanes and other volatile low molecular weight (<1500 Daltons) organic components.

The following cyclic siloxanes are available as certified reference materials and were used to quantify the levels of each present in the sample extracts;

Figure 1 - Cyclotetrasiloxane, octamethyl- [D4]

LGCNW15655 Page 5 of 42

Figure 2 - Cyclopentasiloxane, decamethyl- [D5]

Figure 3 - Cyclohexasiloxane, dodecamethyl- [D6]

3.2.2 Residue Analysis

The residue from the hexane extraction analysed by FTIR in order to profile the chemical composition.

3.2.3 Inorganic Analysis

Samples of implant filler extracted by reflux in 1%v/v nitric acid and then analysed using ICP-MS to quantify the elemental composition.

LGCNW15655 Page 6 of 42

3.3 Abbreviations

FTIR - Fourier Transform Infra Red Spectroscopy

GC-MS - Gas Chromatography Mass Spectrometry

ICP-MS - Inductively Coupled Plasma Mass Spectrometry

NIST Library – Database of Mass Spectra compiled by the National Institute of Standards and Technology (NIST), US Department of Commerce.

The NIST library contains over 190000 reference spectra which are compared to experimental data using an algorithm to produce match factors. As a general guide match factors of greater than 90 is considered an excellent match, 80-90 a good match, 70-80 a reasonable match etc.

Match factors quoted are for information only. Positive confirmation of structure identity carried out by comparison of mass spectral and retention time data with a certified reference material.

LGCNW15655 Page 7 of 42

4. Discussion

Raw data is presented in section 6.3.

4.1 FTIR

FTIR spectra of all samples (see figure 4) shows no significant differences between the raw filler material and the residue from the hexane extraction. Spectra are consistent with silicone with no significant evidence of any additional impurity. Spectral overlays (see figures 5 to 7) show no significant differences between the extracts and the residue samples.

4.2 GC-MS

See section 6.3.2 (Figures 8 to 34)

GC-MS shows significantly increased levels of low molecular weight siloxane related species in the PIP batches when compared with the medical grade samples (see table 1).

The hexane extract samples in all cases appear to show an increased range of similar siloxane related species when compared to the ethyl acetate extract samples.

The data shows no evidence of any significant additional organic impurities in any of the tested batches. The tables associated with the GC-MS chromatograms (see figures 10 to 31) shows results from a comparison of the mass spectral data with the NIST reference library (see section 3.3 for further detail).

LGCNW15655 Page 8 of 42

Total levels of extractable siloxane species determined in the implant samples as follows;

LGC Reference						
15655-1	15655-2	15655-3	15655-4	15655-5	15655-6	15655-9
4800	3980	1680	3230	800	70	180
13440	11140	4720	9060	2240	190	510
270 640 710	100 200 10	270 210 170	180 210 380	40 0 40	20 10 20	50 10 10
	4800 13440 270 640	4800 3980 13440 11140 270 100 640 200	15655-1 15655-2 15655-3 4800 3980 1680 13440 11140 4720 270 100 270 640 200 210	15655-1 15655-2 15655-3 15655-4 4800 3980 1680 3230 13440 11140 4720 9060 270 100 270 180 640 200 210 210	15655-1 15655-2 15655-3 15655-4 15655-5 4800 3980 1680 3230 800 13440 11140 4720 9060 2240 270 100 270 180 40 640 200 210 210 0	15655-1 15655-2 15655-3 15655-4 15655-5 15655-6 4800 3980 1680 3230 800 70 13440 11140 4720 9060 2240 190 270 100 270 180 40 20 640 200 210 210 0 10

Table 1 – GC-MS quantitation of siloxane levels

Note 1: Due to varying responses in peak areas for the individual siloxanes, it was not possible to give a definitive total concentration in each extract sample. The lower and upper response factors were taken to calculate the extreme case concentrations Total $_{LOWER}$ and Total $_{UPPER}$.

Note 2: The levels of D4, D5 and D6 only make up a minor proportion of the total amount of siloxane species present in the extract samples. Figures 7 - 16 clearly shows the presence of a significant number of higher molecular weight siloxanes. Each species gives rise to a separate peak in the GC chromatogram (see figures 29 - 31). The identity of D4, D5 and D6 is confirmed by both the library match and the retention time vs. the individual reference standards (see figures 32 to 34).

Note 3: It should be noted that this is not a validated extraction method and is based on comparable extractions performed, giving comparable data. This may not equate to the total extractable.

Note 4: The levels quoted for the individual Siloxanes D4, D5 and D6 are based on response factors determined from the limited calibration data available.

LGCNW15655 Page 9 of 42

4.3 ICP-MS

See section 6.3.3.

Several common elements such as Mg, K, Ti, Cr, Fe, Mn, Co, Ni, Cu were detected at trace levels (low ppm), see section 6.3.3 for more detail.

There were also some less common elements such as Sn, Cs, Pt, Au, Pb detected at low levels.

Although there were no major differences between PIP and the other samples there were some minor differences that may be significant:-

- Low level Cs (~0.3ppm) detected in all PIP samples but not present in any of the medical grade material.
- Lower Pt levels (~0.1ppm) were found in all PIP samples compared with the
 medical grade material (~3ppm). This may indicate different manufacturing
 conditions. If Pt is being used as a catalyst, variation in catalyst grade/quantity
 may impact the polymerisation process and the distribution of molecular weights
 in the silicone.
- For the remaining elements the differences in levels are considered to be insignificant in the context of this experiment as it stands.

5. Conclusions

FTIR shows no significant differences between the PIP samples and the medical grade materials.

GC-MS shows significantly higher levels (at least an order of magnitude) of extractable siloxane related species in the PIP samples when compared with the medical grade materials. There is no evidence of any other significant organic impurities in any of the samples tested.

ICP-MS shows levels of Pt in all samples with higher levels present in the medical grade material. There are low levels of a number of additional elements but no significant differences between the PIP and the medical grade materials.

LGCNW15655 Page 10 of 42

6. Appendices

6.1 Sample / Standard Preparation

6.1.1 GC-MS

1.0g sample extracted as follows;

- 10ml ethyl acetate (Analytical grade ex. Fisher Scientific) ultrasonic bath for 6 hrs.
- 10ml hexane (Pesticide grade ex. Fisher) reflux for 6 hrs.

6.1.2 ICP-MS

0.1 - 0.2g sample + 8ml HNO₃ (trace analysis grade ex. Fisher Scientific) + 0.5ml H₂O₂ (Aristar grade ex. BDH), microwave digested at 200°C using a CEM Discover/Explorer microwave digestion system.

The cooled solution was made up to 25 ml with water, followed by x10 dilution

6.1.3 FTIR

Samples analysed as received.

6.2 Experimental Procedure

6.2.1 GC-MS Method

Instrument	HP6890 /MSD Ref: SS/GCMS/1
Method	PIP_LL.M
Column	30m x 320μm x 0.25μm CP-SIL CD
Column reference	WCOT/350/L/21
Carrier	Helium at 1.0ml/min constant Flow
Oven temp	40℃ hold for 2min ramp to 300℃ at 20° C/min hold for 30min.
Injection mode	1µl Splitless@250℃
Detector	MSD Scan mode from 50-680 mass units
Data path	C:\MSDCHEM\1\DATA\

Table 2 – GC-MS Method Parameters

Note. The data is compared to NIST08 library. Match factors quoted are for information only. Positive confirmation of structure identity carried out by comparison of mass spectral and retention time data.

LGCNW15655 Page 11 of 42

6.2.2 ICP-MS

Instrument	Agilent 7500 ICP-MS
Spray chamber	Quartz cooled to 2 deg C
RF power	1550 W
Plasma gas flow	15.0 l min ⁻¹
Carrier gas flow	1.0 l min ⁻¹
Make up gas flow	0.1 l min ⁻¹
Nebuliser type	Glass concentric
Sample uptake	80 s
Rinse time	90 s
Pump rate	0.3 rps (~0.5ml min ⁻¹)
No of replicates	3
Replicate time	0.3s mass ⁻¹

Table 3 - ICP-MS Method Parameters

6.2.3 FTIR

SPECTROMETER DESCRIPTION:

Spectrometer: Nexus

Source: IR

Detector: DTGS TEC

Smart Accessory ID: 070-12015

Beamsplitter: KBr

Sample spacing: 2.0000

Digitizer bits: 20 Mirror velocity: 0.6329 Aperture: 100.00 Sample gain: 4.0

High pass filter: 20.0000 Low pass filter: 11000.0000

DATA COLLECTION INFORMATION:

Number of sample scans: 250 Collection length: 185.6 sec

Resolution: 8.000 Levels of zero filling: 2 Number of scan points: 4384 Number of FFT points: 16384 Laser frequency: 15798.3 cm-1 Interferogram peak position: 2048

Apodization: Happ-Genzel Phase correction: Mertz

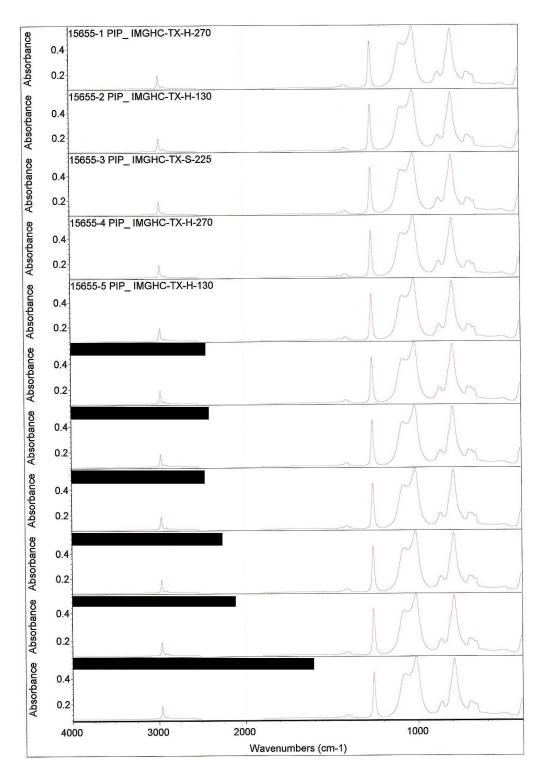
Number of background scans: 250

Background gain: 4.0

LGCNW15655 Page 12 of 42

6.3 Raw Data

6.3.1 FTIR



LGCNW15655 Page 13 of 42

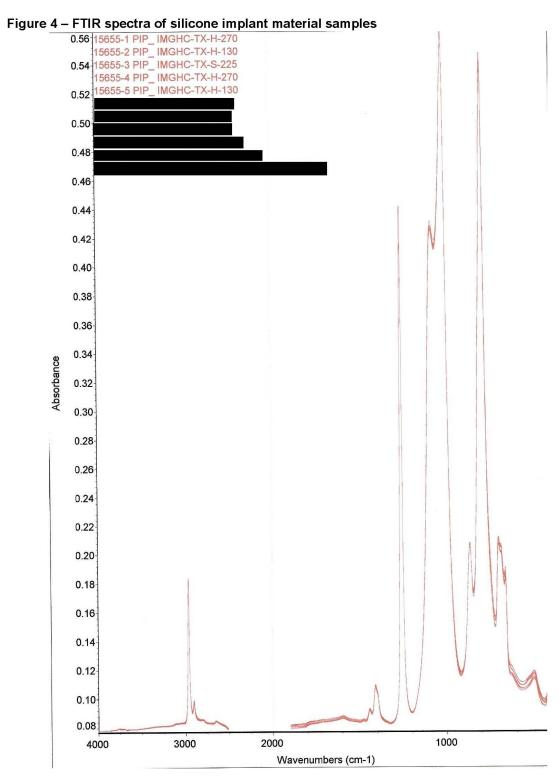


Figure 5 – FTIR spectral overlay of silicone implant material samples (no significant differences evident between any of the implant material samples)

LGCNW15655 Page 14 of 42

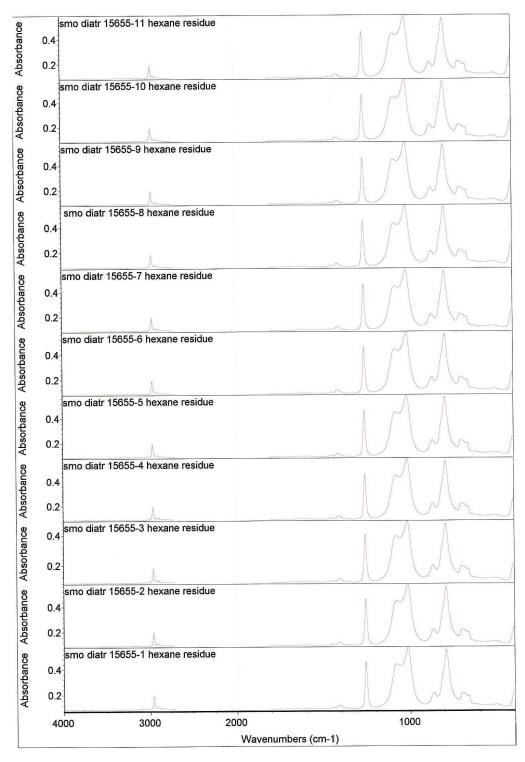


Figure 6 – FTIR spectra of silicone implant residue following hexane extraction (no significant differences evident between any of the residue samples)

LGCNW15655 Page 15 of 42

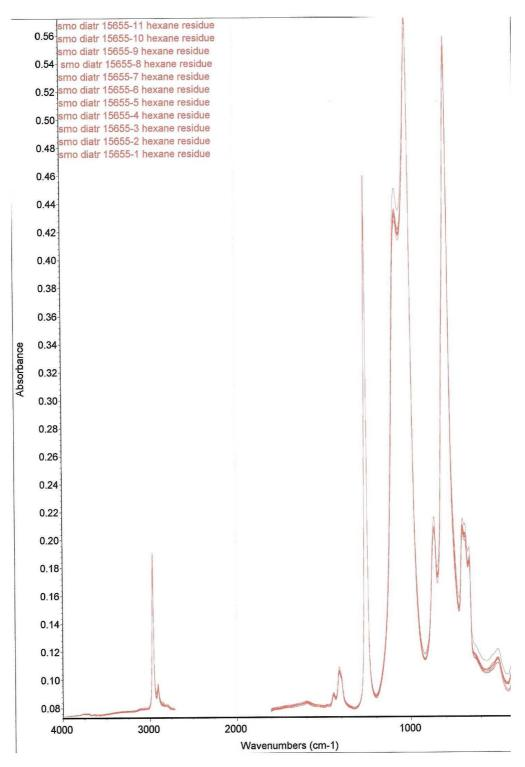


Figure 7 – FTIR spectral overlay of silicone implant residue following hexane extraction (no significant differences evident between any of the residue samples)

LGCNW15655 Page 16 of 42

6.3.2 GC-MS

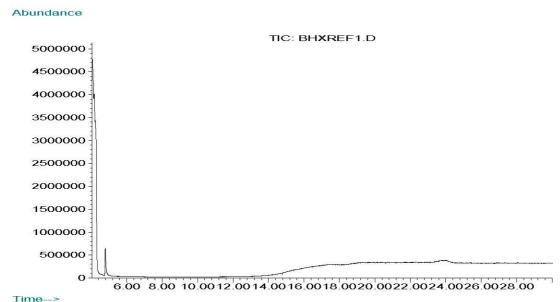


Figure 8 - GC-MS Chromatogram - Hexane Blank

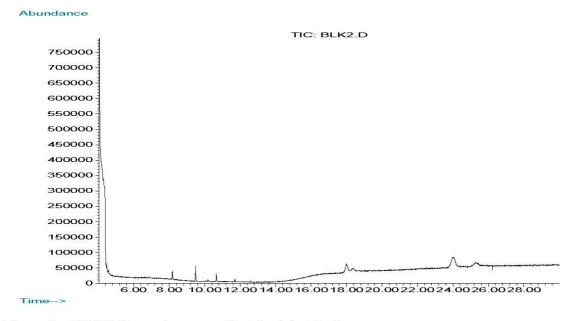
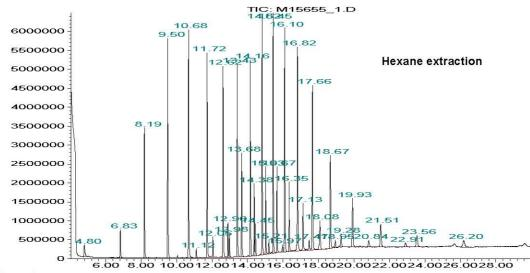


Figure 9 - GC-MS Chromatogram - Ethyl Acetate Blank

LGCNW15655 Page 17 of 42

Abundance



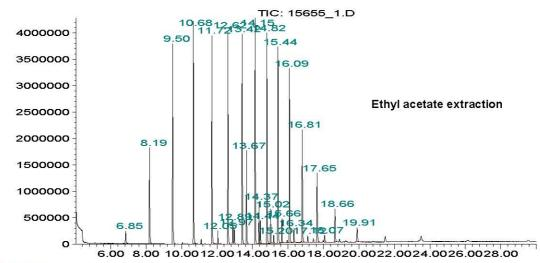
	m		

Retention Time (Min)	Area % NIST Library Match		CAS no	% match	
4.80	0.63	Octane	000111-65-9	80	
6.83	0.81	Cyclotetrasiloxane, octamethyl-	000556-67-2	80	
8.18	3.56	Cyclopentasiloxane, decamethyl-	000541-02-6	91	
9.50	6.00	Cyclohexasiloxane, dodecamethyl-	000540-97-6	74	
10.67	5.87	Trisiloxane, 1,1,1,5,5,5-hexamethy	003555-47-3	38	
11.11	0.22	Trisiloxane, octamethyl-	000107-51-7	37	
11.72	5.23	N-(Trifluoroacetyl)-N,O,O',O"-tet	000000-00-0	38	
12.06	0.51	3,6-Dioxa-2,4,5,7-tetrasilaoctane,	004342-25-0	40	
12.62	5.14	3-Isopropoxy-1,1,1,7,7,7-hexamethy	071579-69-6	32	
12.90	0.91	9,12,15-Octadecatrienoic acid, 2,3	071579-69-6	30	
12.99	0.62	Morphinan-6-one, 4,5-epoxy-3,14-di	000465-65-6	9	
13.43	5.14	1,1,1,5,7,7,7-Heptamethyl-3,3-bis(038147-00-1	25	
13.68	2.76	2-Methoxybenzoylformic acid, TMS	000000-00-0	27	
14.16	5.46	Benzoic acid, 2,5-bis(trimethylsil	003618-20-0	38	
14.38	1.73	Trisiloxane, 1,1,1,5,5,5-hexamethy	003555-47-3	38	
14.46	0.89	Tricyclo[3.3.1.13,7]decane, 2-brom	007314-85-4	25	
14.83	5.96	1,1,1,5,7,7,7-Heptamethyl-3,3-bis	038147-00-1	33	
15.03	2.07	9,12,15-Octadecatrienoic acid, 2,3	055521-22-7	38	
15.21	0.39	Silane, (chloromethyl)dimethylphen	001833-51-8	47	
15.44	6.68	3-Isopropoxy-1,1,1,7,7,7-hexamethy	071579-69-6	30	
15.66	2.09	Trisiloxane, 1,1,1,5,5,5-hexamethy	003555-47-3	35	
15.97	0.24	Thieno[2,3-c]pyridine	000272-12-8	49	
16.10	7.10	1,1,1,5,7,7,7-Heptamethyl-3,3-bis	038147-00-1	42	
16.35	1.97	Trisiloxane, 1,1,1,5,5,5-hexamethy	003555-47-3	38	
16.83	7.27	1-Monolinoleoylglycerol trimethyls	054284-45-6	30	
17.13	1.65	Trisiloxane, 1,1,1,5,5,5-hexamethy	003555-47-3	25	
17.47	0.5	Silanol, trimethyl-, pyrophosphate	018395-45-4	47	
17.66	5.96	Ethanedioic acid, bis(trimethylsil	018294-04-7	32	
18.09	1.49	Hexasiloxane, tetradecamethyl-	000107-52-8	47	
18.67	3.92	9,12,15-Octadecatrienoic acid, 2,3	055521-22-7	43	
18.95	0.33	1,2-Benzisothiazole-3-propanoic ac	050565-45-2	38	
19.28	0.62	Mercaptoacetic acid, bis(trimethyl	006398-62-5	38	
19.93	2.52	Trisiloxane, 1,1,1,5,5,5-hexamethy	003555-47-3	38	
20.84	0.43	Mercaptoacetic acid, bis(trimethyl	006398-62-5	40	
21.51	1.56	Silane, [(1-methyl-1,3-propanediyl	056771-47-2	27	
23.56	1.02	2-Propenoic acid, 2,3,3-tris[(trim	040333-10-6	35	
26.20	0.77	Trisiloxane, 1,1,1,5,5,5-hexamethy	003555-47-3	38	

Figure 10 - 15655-1 GC-MS Chromatogram + NIST Library Search Report

LGCNW15655 Page 18 of 42

Abundance

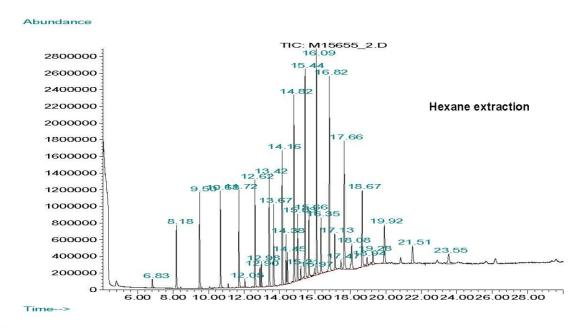


Time-->

Retention Time (Min)	Area %	NIST Library Match	CAS no	% match
6.85	0.62	Cyclotetrasiloxane, octamethyl-	000556-67-2	87
8.19	4.44	Cyclopentasiloxane, decamethyl-	000541-02-6	90
9.50	8.06	Cyclohexasiloxane, dodecamethyl-	000540-97-6	91
10.68	8.29	Trisiloxane, 1,1,1,5,5,5-hexamethy	003555-47-3	38
11.72	7.49	N-(Trifluoroacetyl)-N,O,O',O"-tet	000000-00-0	35
12.05	0.45	Ethanedioic acid, bis(trimethylsil	018294-04-7	27
12.61	7.61	3-Isopropoxy-1,1,1,7,7,7-hexamethy	071579-69-6	53
12.90	0.83	9,12,15-Octadecatrienoic acid, 2,3	071579-69-6	25
12.97	0.70	Silane, dimethyl(octadecyloxy)prop	065597-99-1	9
13.43	7.84	1,1,1,5,7,7,7-Heptamethyl-3,3-bis(038147-00-1	47
13.68	3.37	2-Methoxybenzoylformic acid, TMS	000000-00-0	25
14.16	8.11	Benzoic acid, 2,4-bis[(trimethylsi	010586-16-0	32
14.38	1.37	Trisiloxane, 1,1,1,5,5,5-hexamethy	003555-47-3	38
14.44	1.02	Tricyclo[3.3.1.13,7]decane, 2-brom	007314-85-4	47
14.81	8.19	1,1,1,5,7,7,7-Heptamethyl-3,3-bis	038147-00-1	38
15.02	1.32	9,12,15-Octadecatrienoic acid, 2,3	055521-22-7	27
15.20	0.35	Silane, (chloromethyl)dimethylphen	001833-51-8	38
15.44	8.22	3-Isopropoxy-1,1,1,7,7,7-hexamethy	071579-69-6	37
15.66	1.02	Trisiloxane, 1,1,1,5,5,5-hexamethy	003555-47-3	25
16.09	7.19	1,1,1,5,7,7,7-Heptamethyl-3,3-bis	038147-00-1	36
16.34	0.61	Trisiloxane, 1,1,1,5,5,5-hexamethy	003555-47-3	38
16.81	5.51	1-Monolinoleoylglycerol trimethyls	054284-45-6	25
17.12	0.33	Trisiloxane, 1,1,1,5,5,5-hexamethy	003555-47-3	32
17.64	3.59	Ethanedioic acid, bis(trimethylsil	018294-04-7	32
18.07	0.41	1,2-Benzisothiazole-3-propanoic ac	050565-45-2	27
18.65	1.99	9,12,15-Octadecatrienoic acid, 2,3	055521-22-7	43
19.91	1.05	Trisiloxane, 1,1,1,5,5,5-hexamethy	003555-47-3	43

Figure 11 - 15655-1 GC-MS Chromatogram + NIST Library Search Report

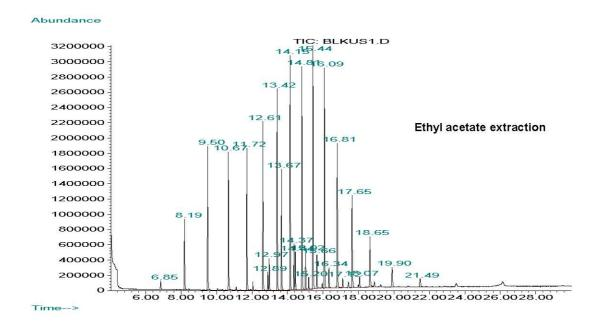
LGCNW15655 Page 19 of 42



Retention Time (Min) Area		NIST Library Match	CAS no	% match	
6.83	0.44	Cyclotetrasiloxane, octamethyl-	000556-67-2	80	
8.18	2.37	Cyclopentasiloxane, decamethyl-	000541-02-6	91	
9.50	3.78	Cyclohexasiloxane, dodecamethyl-	000540-97-6	91	
10.67	3.53	Trisiloxane, 1,1,1,5,5,5-hexamethy	003555-47-3	53	
11.11	0.22	Trisiloxane, octamethyl-	000107-51-7	37	
11.72	3.43	N-(Trifluoroacetyl)-N,O,O',O"-tet	000000-00-0	38	
12.06	0.33	Trisiloxane, 1,1,1,5,5,5-hexamethy	003555-47-3	27	
12.62	3.87	3-Isopropoxy-1,1,1,7,7,7-hexamethy	071579-69-6	43	
12.90	0.70	3-Isopropoxy-1,1,1,7,7,7-hexamethy	071579-69-6	28	
12.99	4.44	Morphinan-6-one, 4,5-epoxy-3,14-di	000465-65-6	9	
13.43	5.14	Trisiloxane, 1,1,1,5,5,5-hexamethy	003555-47-3	38	
13.68	3.21	2-Methoxybenzoylformic acid, TMS	000000-00-0	38	
14.16	5.37	Heptasiloxane, hexadecamethyl-	000541-01-5	32	
14.38	1.74	Trisiloxane, 1,1,1,5,5,5-hexamethy	003555-47-3	27	
14.45	1.25	Adenine	000073-24-5	37	
14.82	6.47	1,1,1,5,7,7,7-Heptamethyl-3,3-bis	038147-00-1	36	
15.02	2.28	3,6-Dioxa-2,4,5,7-tetrasilaoctane	004342-25-0	45	
15.21	0.67	Silane, trichloro(2-tricyclo[3.3.1	037843-11-1	41	
15.44	8.16	3-Isopropoxy-1,1,1,7,7,7-hexamethy	071579-69-6	38	
15.66	2.53	Trisiloxane, 1,1,1,5,5,5-hexamethy	003555-47-3	38	
15.98	0.57	1,2-Benzisothiazole-3-propanoic ac	000272-12-8	38	
16.10	8.92	1,1,1,5,7,7,7-Heptamethyl-3,3-bis	038147-00-1	40	
16.35	2.31	Trisiloxane, 1,1,1,5,5,5-hexamethy	003555-47-3	30	
16.81	8.87	1,1,1,5,7,7,7-Heptamethyl-3,3-bis	038147-00-1	64	
17.13	1.75	Trisiloxane, 1,1,1,5,5,5-hexamethy	003555-47-3	32	
17.47	0.52	Silanol, trimethyl-, pyrophosphate	018395-45-4	25	
17.66	5.96	Ethanedioic acid, bis(trimethylsil	018294-04-7	32	
18.08	2.06	Hexasiloxane, tetradecamethyl-	000107-52-8	35	
18.66	4.83	Ethanedioic acid, bis(trimethylsil	018294-04-7	38	
18.95	0.61	Naphtho[1,2-b]furan-4,5-dione, 2-i	013019-42-6	20	
19.28	1.02	Trisiloxane, 1,1,1,5,5,5-hexamethy	003555-47-3	35	
19.91	3.03	Trisiloxane, 1,1,1,5,5,5-hexamethy	003555-47-3	38	
21.51	1.57	Trisiloxane, 1,1,1,5,5,5-hexamethy	003555-47-3	43	
23.54	1.46	Trisiloxane, 1,1,1,5,5,5-hexamethy	003555-47-3	27	

Figure 12 - 15655-2 GC-MS Chromatogram + NIST Library Search Report

LGCNW15655 Page 20 of 42

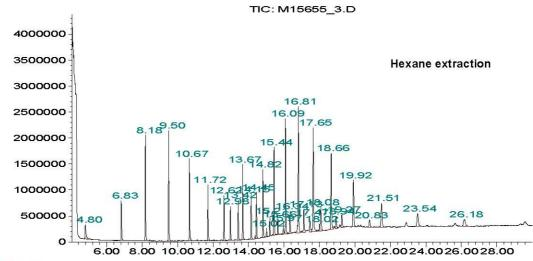


Retention Time (Min)	Area % NIST Library Match		CAS no	% match	
6.85	0.39	Cyclotetrasiloxane, octamethyl-	000556-67-2	80	
8.19	3.16	Cyclopentasiloxane, decamethyl-	000541-02-6	91	
9.50	5.47	Cyclohexasiloxane, dodecamethyl-	000540-97-6	91	
10.67	5.17	Trisiloxane, 1,1,1,5,5,5-hexamethy	003555-47-3	25	
11.72	5.08	N-(Trifluoroacetyl)-N,O,O',O"-tet	000000-00-0	43	
12.61	5.83	Ethanedioic acid, bis(trimethylsil	018294-04-7	43	
12.90	0.63	Tris(trimethylsilyl)borate	004325-85-3	32	
12.97	1.23	2-(4-(Dimethylamino)-1-naphthyl)na	000000-00-0	9	
13.43	6.95	1,1,1,5,7,7,7-Heptamethyl-3,3-bis(038147-00-1	27	
13.66	4.49	2-Methoxybenzoylformic acid, TMS	000000-00-0	43	
14.16	8.04	Benzoic acid, 2,4-bis[(trimethylsi	010586-16-0	32	
14.38	1.45	Trisiloxane, 1,1,1,5,5,5-hexamethy	003555-47-3	32	
14.44	1.02	Thymol	000089-83-8	28	
14.81	8.98	1,1,1,5,7,7,7-Heptamethyl-3,3-bis	038147-00-1	37	
15.02	1.47	9,12,15-Octadecatrienoic acid, 2,3	055521-22-7	38	
15.20	0.51	3,4-Methylenedioxy-N-ethyl-N-methy	000000-00-0	47	
15.44	9.50	3-Isopropoxy-1,1,1,7,7,7-hexamethy	071579-69-6	28	
15.66	1.50	9,12,15-Octadecatrienoic acid, 2,3	055521-22-7	38	
16.09	9.20	1,1,1,5,7,7,7-Heptamethyl-3,3-bis	038147-00-1	40	
16.34	0.86	1-Monolinoleoylglycerol trimethyls	054284-45-6	28	
16.81	7.20	Ethanedioic acid, bis(trimethylsil	018294-04-7	32	
17.13	0.46	1-Monolinoleoylglycerol trimethyls	054284-45-6	64	
17.64	4.72	1,1,1,5,7,7,7-Heptamethyl-3,3-bis(038147-00-1	56	
18.07	0.62	1,2-Benzisothiazole-3-propanoic ac	050565-45-2	16	
18.65	3.18	9,12,15-Octadecatrienoic acid, 2,3	055521-22-7	43	
19.91	1.48	Trisiloxane, 1,1,1,5,5,5-hexamethy	003555-47-3	38	
21.48	0.76	Tetrasiloxane, decamethyl-	000141-62-8	35	

Figure 13 - 15655-2 GC-MS Chromatogram + NIST Library Search Report

LGCNW15655 Page 21 of 42

Abundance



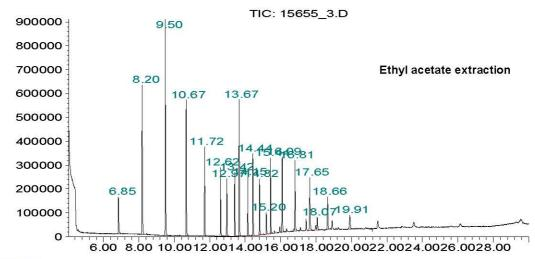
Time-->

Retention Time (Min) Area		NIST Library Match	CAS no	% match	
4.80	1.61	Octane	000111-65-9	86	
6.83	2.46	Cyclotetrasiloxane, octamethyl-	000556-67-2	78	
8.18	5.20	Cyclopentasiloxane, decamethyl-	000541-02-6	91	
9.49	5.61	Cyclohexasiloxane, dodecamethyl-	000540-97-6	91	
10.67	3.96	Trisiloxane, 1,1,1,5,5,5-hexamethy	003555-47-3	43	
11.72	2.72	Benzoic acid, 2,4-bis[(trimethylsi	010586-16-0	37	
12.62	2.26	3-Isopropoxy-1,1,1,7,7,7-hexamethy	071579-69-6	43	
12.98	1.74	Morphinan-6-one, 4,5-epoxy-3,14-di	000465-65-6	9	
13.42	2.11	1,1,1,5,7,7,7-Heptamethyl-3,3-bis(038147-00-1	37	
13.67	3.90	2-Methoxybenzoylformic acid, TMS	000000-00-0	47	
14.16	2.43	Benzoic acid, 2,5-bis(trimethylsil	003618-20-0	32	
14.45	2.55	Adenine	000073-24-5	25	
14.81	3.18	1,1,1,5,7,7,7-Heptamethyl-3,3-bis	038147-00-1	45	
15.02	0.41	Mercaptoacetic acid, bis(trimethyl	006398-62-5	33	
15.21	1.16	Benzene (1-ethoxyethyl)-	003299-05-6	50	
15.44	6.68	1-Monolinoleoylglycerol trimethyls	054284-45-6	42	
15.66	0.80	Trisiloxane, 1,1,1,5,5,5-hexamethy	003555-47-3	35	
15.96	0.76	1,2-Benzisothiazole-3-propanoic ac	050565-45-2	49	
16.10	6.36	1,1,1,5,7,7,7-Heptamethyl-3,3-bis	038147-00-1	42	
16.35	1.45	Trisiloxane, 1,1,1,5,5,5-hexamethy	003555-47-3	38	
16.81	8.48	1-Monolinoleoylglycerol trimethyls	054284-45-6	38	
17.13	2.10	Trisiloxane, 1,1,1,5,5,5-hexamethy	003555-47-3	30	
17.47	1.25	Silanol, trimethyl-, pyrophosphate	018395-45-4	44	
17.65	8.31	Trisiloxane, 1,1,1,5,5,5-hexamethy	003555-47-3	47	
18.02	0.64	Silanol, trimethyl-, pyrophosphate	018395-45-4	10	
18.08	2.46	Hexasiloxane, tetradecamethyl-	000107-52-8	16	
18.66	6.49	9,12,15-Octadecatrienoic acid, 2,3	055521-22-7	49	
18.94	1.11	1,2-Benzisothiazole-3-propanoic ac	050565-45-2	38	
19.28	1.36	Trisiloxane, 1,1,1,5,5,5-hexamethy	003555-47-3	38	
19.91	4.69	Ethanedioic acid, bis(trimethylsil	018294-04-7	38	
20.83	0.89	3,6-Dioxa-2,4,5,7-tetrasilaoctane	004342-25-0	32	
21.50	3.20	1,1,1,5,7,7,7-Heptamethyl-3,3-bis(038147-00-1	56	
23.54	2.23	Trisiloxane, 1,1,1,5,5,5-hexamethy	003555-47-3	43	
26.20	1.59	Trisiloxane, 1,1,1,5,5,5-hexamethy	003555-47-3	37	

Figure 14 - 15655-3 GC-MS Chromatogram + NIST Library Search Report

LGCNW15655 Page 22 of 42

Abundance



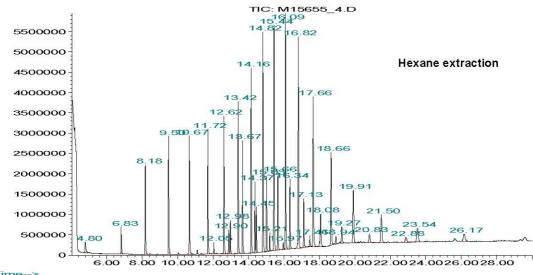
Time-->

Retention Time (Min)	Area %	NIST Library Match	CAS no	% match
6.85	3.14	Cyclotetrasiloxane, octamethyl-	000556-67-2	83
8.19	10.73	Cyclopentasiloxane, decamethyl-	000541-02-6	91
9.50	13.35	Cyclohexasiloxane, dodecamethyl-	000540-97-6	91
10.67	8.51	Trisiloxane, 1,1,1,5,5,5-hexamethy	003555-47-3	42
11.71	5.20	N-(Trifluoroacetyl)-N,O,O',O"-tet	000000-00-0	37
12.61	3.89	Ethanedioic acid, bis(trimethylsil	018294-04-7	32
12.98	3.19	12,13-Dihydro-12-methyl-13,14-diox	059050-19-0	10
13.41	3.37	3-Isopropoxy-1,1,1,7,7,7-hexamethy	071579-69-6	38
13.67	8.96	Benzothiazole	000095-16-9	32
14.15	3.17	9,12,15-Octadecatrienoic acid, 2,3	055521-22-7	38
14.38	1.45	Trisiloxane, 1,1,1,5,5,5-hexamethy	003555-47-3	32
14.44	5.10	Thymol	000089-83-8	38
14.82	3.53	3-Isopropoxy-1,1,1,7,7,7-hexamethy	071579-69-6	40
15.02	1.47	9,12,15-Octadecatrienoic acid, 2,3	055521-22-7	38
15.20	1.50	3,4-Methylenedioxy-N-ethyl-N-methy	000000-00-0	47
15.44	4.47	3-Isopropoxy-1,1,1,7,7,7-hexamethy	071579-69-6	37
15.66	1.50	9,12,15-Octadecatrienoic acid, 2,3	055521-22-7	38
16.09	5.27	3-Isopropoxy-1,1,1,7,7,7-hexamethy	071579-69-6	50
16.34	0.86	1-Monolinoleoylglycerol trimethyls	054284-45-6	28
16.81	5.45	Ethanedioic acid, bis(trimethylsil	018294-04-7	47
17.13	0.46	1-Monolinoleoylglycerol trimethyls	054284-45-6	64
17.65	4.72	3-Isopropoxy-1,1,1,7,7,7-hexamethy	071579-69-6	56
18.07	1.43	1,2-Benzisothiazole-3-propanoic ac	050565-45-2	37
18.66	3.15	Trisiloxane, 1,1,1,5,5,5-hexamethy	003555-47-3	42
19.91	1.88	Trisiloxane, 1,1,1,5,5,5-hexamethy	003555-47-3	32

Figure 15 - 15655-3 GC-MS Chromatogram + NIST Library Search Report

LGCNW15655 Page 23 of 42





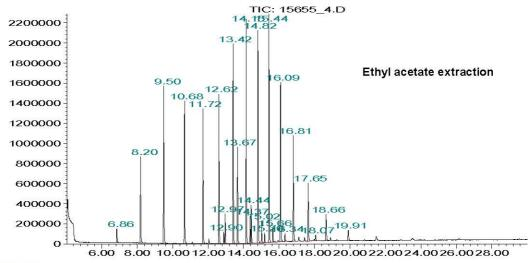
	m		

Retention Time (Min)	Area %	NIST Library Match	CAS no	% match
4.80	0.67	Octane	000111-65-9	86
6.83	0.89	Cyclotetrasiloxane, octamethyl-	000556-67-2	43
8.18	2.92	Cyclopentasiloxane, decamethyl-	000541-02-6	91
9.50	3.92	Cyclohexasiloxane, dodecamethyl-	000540-97-6	91
10.67	3.72	Trisiloxane, 1,1,1,5,5,5-hexamethy	003555-47-3	53
11.72	3.52	Benzoic acid, 2,4-bis[(trimethylsi	010586-16-0	45
12.06	0.30	3,6-Dioxa-2,4,5,7-tetrasilaoctane,	004342-25-0	25
12.62	3.87	1,1,1,5,7,7,7-Heptamethyl-3,3-bis(038147-00-1	43
12.90	0.67	9,12,15-Octadecatrienoic acid, 2,3	071579-69-6	27
12.97	0.95	Morphinan-6-one, 4,5-epoxy-3,14-di	000465-65-6	9
13.43	4.46	Cholestane, 3-thiocyanato-, (3.alp	020997-49-3	90
13.68	3.28	2-Methoxybenzoylformic acid, TMS	000000-00-0	32
14.16	5.38	Benzoic acid, 2,5-bis(trimethylsil	003618-20-0	37
14.38	1.76	Trisiloxane, 1,1,1,5,5,5-hexamethy	003555-47-3	38
14.46	1.27	Glycine, N-(2-methoxybenzoyl)-, me	027796-49-2	23
14.83	6.44	1,1,1,5,7,7,7-Heptamethyl-3,3-bis	038147-00-1	40
15.03	2.27	Hexasiloxane, tetradecamethyl-	000107-52-8	36
15.21	0.52	Benzene, (1-ethoxyethyl)-	003299-05-6	47
15.44	7.41	1,1,1,5,7,7,7-Heptamethyl-3,3-bis	038147-00-1	25
15.66	2.34	Trisiloxane, 1,1,1,5,5,5-hexamethy	003555-47-3	35
15.97	0.28	Thieno[2,3-c]pyridine	000272-12-8	49
16.10	7.90	1,1,1,5,7,7,7-Heptamethyl-3,3-bis	038147-00-1	32
16.35	2.13	3.6-Dioxa-2.4.5.7-tetrasilaoctane	004342-25-0	38
16.83	7.79	1-Monolinoleoylglycerol trimethyls	054284-45-6	25
17.13	1.70	Trisiloxane, 1,1,1,5,5,5-hexamethy	003555-47-3	38
17.47	0.49	Silanol, trimethyl-, pyrophosphate	018395-45-4	47
17.66	6.50	1,1,1,5,7,7,7-Heptamethyl-3,3-bis	038147-00-1	42
18.09	1.96	Trisiloxane, 1,1,1,5,5,5-hexamethy	003555-47-3	35
18.67	4.55	Heptasiloxane, hexadecamethyl-	000541-01-5	27
18.95	0.37	1,2-Benzisothiazole-3-propanoic ac	050565-45-2	35
19.28	0.95	Mercaptoacetic acid, bis(trimethyl	006398-62-5	38
19.93	3.19	Trisiloxane, 1,1,1,5,5,5-hexamethy	003555-47-3	38
20.84	0.66	Mercaptoacetic acid, bis(trimethyl	006398-62-5	22
21.51	2.09	Silane, [(1-methyl-1,3-propanediyl	056771-47-2	35
22.89	0.47	Trisiloxane, 1,1,1,5,5,5-hexamethy	003555-47-3	25
23.56	1.36	1,1,1,5,7,7,7-Heptamethyl-3,3-bis	038147-00-1	56
26.20	1.03	Trisiloxane, 1,1,1,5,5,5-hexamethy	003555-47-3	32

Figure 16 - 15655-4 GC-MS Chromatogram + NIST Library Search Report

LGCNW15655 Page 24 of 42

Abundance



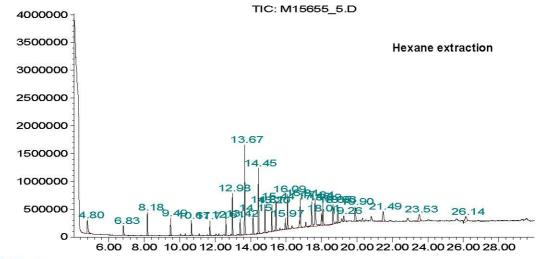
П	m	e	-	-	>

Retention Time (Min)	Area %	NIST Library Match	CAS no	% match
6.86	0.84	Cyclotetrasiloxane, octamethyl-	000556-67-2	86
8.19	4.36	Cyclopentasiloxane, decamethyl-	000541-02-6	90
9.50	7.12	Cyclohexasiloxane, dodecamethyl-	000540-97-6	91
10.67	6.38	Trisiloxane, 1,1,1,5,5,5-hexamethy	003555-47-3	47
11.71	5.73	Benzoic acid, 2,4-bis[(trimethylsi 73975 010586-16-0 40	010586-16-0	40
12.61	6.39	Cyclohexasiloxane, dodecamethyl-	000540-97-6	43
12.90	0.44	Cyclohexasiloxane, dodecamethyl-	000540-97-6	25
12.98	1.25	12,13-Dihydro-12-methyl-13,14-diox	059050-19-0	10
13.41	7.80	Hexasiloxane, tetradecamethyl	000107-52-8	40
13.67	4.71	2-Methoxybenzoylformic acid, TMS	000000-00-0	40
14.15	8.83	1-Monolinoleoylglycerol trimethyls	054284-45-6	40
14.37	1.07	Trisiloxane, 1,1,1,5,5,5-hexamethy	003555-47-3	38
14.44	1.73	Thymol	000089-83-8	38
14.82	9.78	1,1,1,5,7,7,7-Heptamethyl-3,3-bis(038147-00-1	38
15.03	1.04	1-Monolinoleoylglycerol trimethyls	054284-45-6	28
15.20	0.48	Thiocyanic acid, phenyl ester	005285-87-0	38
15.44	9.82	3-Isopropoxy-1,1,1,7,7,7-hexamethy	071579-69-6	38
15.66	0.76	Tris(trimethy/silyl)borate	004325-85-3	25
16.09	8.38	1,1,1,5,7,7,7-Heptamethyl-3,3-bis(038147-00-1	40
16.34	0.43	Tetrasiloxane, decamethyl-	000141-62-8	35
16.81	5.92	Trisiloxane, 1,1,1,5,5,5-hexamethy	003555-47-3	47
17.65	3.43	Trisiloxane, 1,1,1,5,5,5-hexamethy	003555-47-3	47
18.07	0.46	1,2-Benzisothiazole-3-propanoic ac	050565-45-2	38
18.66	1.88	Trisiloxane, 1,1,1,5,5,5-hexamethy	003555-47-3	38
19.91	0.97	Trisiloxane, 1,1,1,5,5,5-hexamethy	003555-47-3	37

Figure 17 - 15655-4 GC-MS Chromatogram + NIST Library Search Report

LGCNW15655 Page 25 of 42



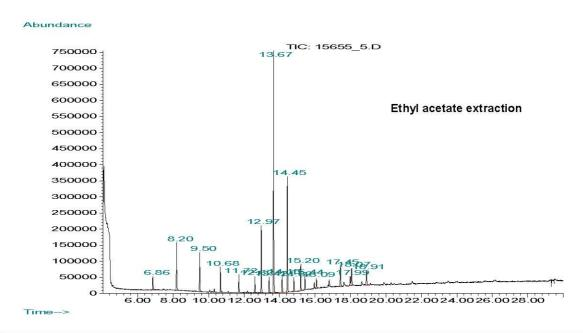


$m\epsilon$	

Retention Time (Min)	Area %	NIST Library Match	CAS no	% match
4.80	3.60	Octane	000111-65-9	78
6.83	1.45	Cyclotetrasiloxane, octamethyl-	000556-67-2	83
8.18	2.66	Cyclopentasiloxane, decamethyl-	000541-02-6	91
9.50	9.49	Cyclohexasiloxane, dodecamethyl-	000540-97-6	91
10.67	1.74	Tetrasiloxane, 3,5-diethoxy-1,1,1,	072439-78-2	35
11.72	1.60	Benzoic acid, 2,4-bis[(trimethylsi	010586-16-0	32
12.62	3.87	1,1,1,5,7,7,7-Heptamethyl-3,3-bis(038147-00-1	56
12.90	0.67	9,12,15-Octadecatrienoic acid, 2,3	071579-69-6	27
12.98	4.55	Morphinan-6-one, 4,5-epoxy-3,14-di	000465-65-6	9
13.43	1.93	Ethanedioic acid, bis(trimethylsil	018294-04-7	43
13.68	11.40	2-Methoxybenzoylformic acid, TMS	000000-00-0	49
14.16	2.42	Benzoic acid, 2,5-bis(trimethylsil	003618-20-0	37
14.38	1.76	Trisiloxane, 1,1,1,5,5,5-hexamethy	003555-47-3	38
14.46	7.29	Glycine, N-(2-methoxybenzoyl)-, me	027796-49-2	23
14.81	3.10	1,1,1,5,7,7,7-Heptamethyl-3,3-bis	038147-00-1	45
15.21	2.93	Benzene, (1-ethoxyethyl)-	003299-05-6	50
15.44	3.75	1,1,1,5,7,7,7-Heptamethyl-3,3-bis	038147-00-1	33
15.96	1.52	Adenine	000073-24-5	47
16.08	4.16	9,12,15-Octadecatrienoic acid, 2,3	055521-22-7	38
16.81	5.30	Trisiloxane, 1,1,1,5,5,5-hexamethy	003555-47-3	38
17.45	4.49	Silanol, trimethyl-, pyrophosphate	018395-45-4	18
17.64	5.91	Trisiloxane, 1,1,1,5,5,5-hexamethy	003555-47-3	38
18.01	2.37	2,2'-Bipyridine	000366-18-7	25
18.09	1.96	Benzene, 1,1',1"-[1-(bromomethyl)	055282-37-6	35
18.65	3.27	Trisiloxane, 1,1,1,5,5,5-hexamethy	003555-47-3	47
18.92	3.23	1H-Pyrazole, 3,4-bis(trimethylsily	016037-45-9	38
19.26	1.15	Trisiloxane, 1,1,1,5,5,5-hexamethy	003555-47-3	22
19.90	3.26	Trisiloxane, 1,1,1,5,5,5-hexamethy	003555-47-3	37
21.49	2.91	1,1,1,5,7,7,7-Heptamethyl-3,3-bis(038147-00-1	42
23.53	3.00	3-Isopropoxy-1,1,1,7,7,7-hexamethy	071579-69-6	32
26.15	2.77	1-Monolinoleoylglycerol trimethyls	054284-45-6	25

Figure 18 - 15655-5 GC-MS Chromatogram + NIST Library Search Report

LGCNW15655 Page 26 of 42

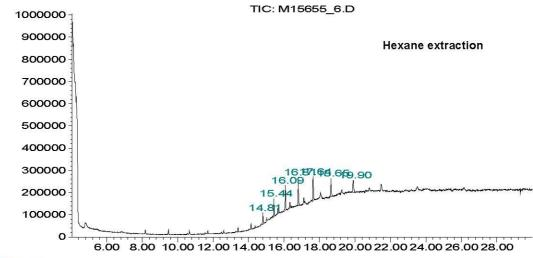


Retention Time (Min)	Area %	NIST Library Match	CAS no	% match
6.86	2.36	Cyclotetrasiloxane, octamethyl-	000556-67-2	59
8.20	6.54	Cyclopentasiloxane, decamethyl-	000541-02-6	83
9.50	4.91	Cyclohexasiloxane, dodecamethyl-	000540-97-6	91
10.68	2.99	Trisiloxane, 1,1,1,5,5,5-hexamethy	003555-47-3	58
11.72	2.09	Benzoic acid, 2,4-bis[(trimethylsi	003618-20-0	43
12.61	1.73	4-Cyclohexene-1,2-dicarboxylic aci	106450-29-7	25
12.97	9.29	1,1'-Bicyclopentyl-2,2'-diol bis(t	073429-75-1	7
13.42	1.89	3-Isopropoxy-1,1,1,7,7,7-hexamethy	071579-69-6	56
13.67	28.83	Thieno[2,3-c]pyridine	000272-12-8	37
14.15	2.08	1-Monolinoleoylglycerol trimethyls	054284-45-6	25
14.44	15.23	Thymol	000089-83-8	38
14.82	2.08	3-Isopropoxy-1,1,1,7,7,7-hexamethy	071579-69-6	50
15.20	0.48	Thiocyanic acid, phenyl ester	005285-87-0	33
15.44	1.97	3-Isopropoxy-1,1,1,7,7,7-hexamethy	071579-69-6	38
16.09	1.74	1-Monolinoleoylglycerol trimethyls	054284-45-6	56
17.45	3.88	Cyclotrisiloxane, hexamethyl-	000541-05-9	11
18.00	1.88	Cyclotrisiloxane, hexamethyl-	000541-05-9	35
18.07	3.58	1,2-Benzisothiazole-3-propanoic ac	050565-45-2	25
19.91	3.21	1,2-Benzisothiazole-3-propanoic ac	050565-45-2	38

Figure 19 - 15655-5 GC-MS Chromatogram + NIST Library Search Report

LGCNW15655 Page 27 of 42

Abundance

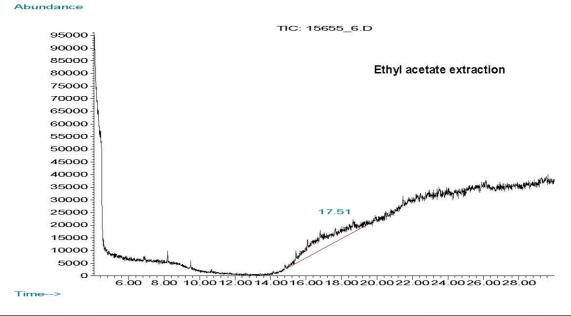


Time	

Retention Time (Min)	Area %	NIST Library Match	CAS no	% match
14.81	5.65	1,1,1,5,7,7,7-Heptamethyl-3,3-bis	038147-00-1	33
15.44	10.06	1,1,1,5,7,7,7-Heptamethyl-3,3-bis	038147-00-1	35
16.08	15.99	1-Monolinoleoylglycerol trimethyls	054284-45-6	28
16.81	18.12	Trisiloxane, 1,1,1,5,5,5-hexamethy	003555-47-3	23
17.64	18.32	1-Monolinoleoylglycerol trimethyls	054284-45-6	33
18.65	16.28	Trisiloxane, 1,1,1,5,5,5-hexamethy	003555-47-3	38
19.90	15.59	Trisiloxane, 1,1,1,5,5,5-hexamethy	003555-47-3	22

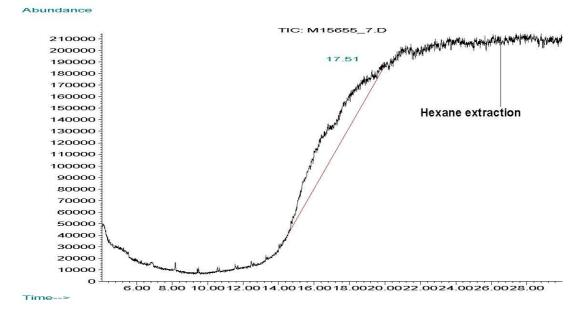
Figure 20 - 15655-6 GC-MS Chromatogram + NIST Library Search Report

LGCNW15655 Page 28 of 42



Retention Time (Min)	Area %	NIST Library Match	CAS no	% match
17.51	100	Cyclotrisiloxane, hexamethyl-	000541-05-9	50

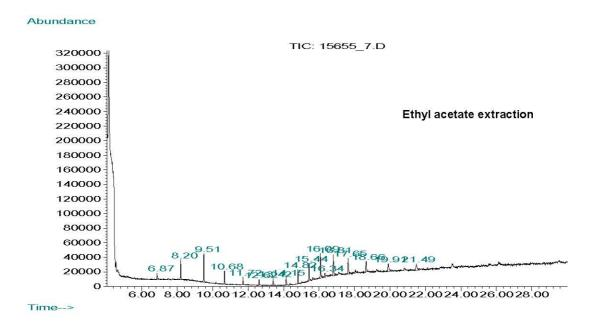
Figure 21 - 15655-6 GC-MS Chromatogram + NIST Library Search Report



Retention Time (Min)	Area %	NIST Library Match	CAS no	% match
17.51	100	Cyclotrisiloxane, hexamethyl-	000541-05-9	35

Figure 22 - 15655-7 GC-MS Chromatogram + NIST Library Search Report

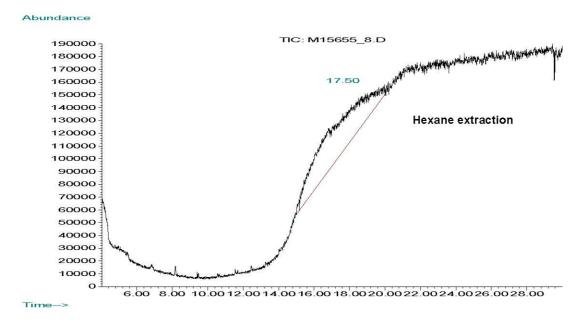
LGCNW15655 Page 29 of 42



Retention Time (Min)	Area %	NIST Library Match	CAS no	% match
6.86	2.84	Cyclotetrasiloxane, octamethyl-	000556-67-2	14
8.20	7.39	Cyclopentasiloxane, decamethyl-	000541-02-6	47
9.50	9.77	Cyclohexasiloxane, dodecamethyl-	000540-97-6	91
10.68	4.77	Trisiloxane, 1,1,1,5,5,5-hexamethy	003555-47-3	13
11.72	2.72	Noradrenaline, tetra-TMS	000000-00-0	16
12.61	2.32	1,6-AnhydrobetaD-glucofuranose	007425-74-3	9
13.42	2.44	2-Hexenedioic acid, bis(trimethyls	055494-10-5	28
14.15	3.31	2-Hexenedioic acid, bis(trimethyls	055494-10-5	10
14.82	4.33	Tetrasiloxane, decamethyl-	000141-62-8	38
15.44	6.38	3-Isopropoxy-1,1,1,7,7,7-hexamethy	071579-69-6	50
16.09	10.61	1-Monolinoleoylglycerol trimethyls	054284-45-6	56
16.35	2.38	Cyclotrisiloxane, hexamethyl-	000541-05-9	47
16.81	11.47	Silane, trimethyl[5-methyl-2-(1-me	055012-80-1	47
17.65	9.21	1,1,1,3,5,5,5-Heptamethyltrisiloxa	001873-88-7	50
18.66	6.88	Tetrasiloxane, decamethyl-	000141-62-8	47
19.91	6.43	Cyclotrisiloxane, hexamethyl-	000541-05-9	50
21.49	3.21	Cyclotrisiloxane, hexamethyl-	000541-05-9	52

Figure 23 - 15655-7 GC-MS Chromatogram + NIST Library Search Report

LGCNW15655 Page 30 of 42

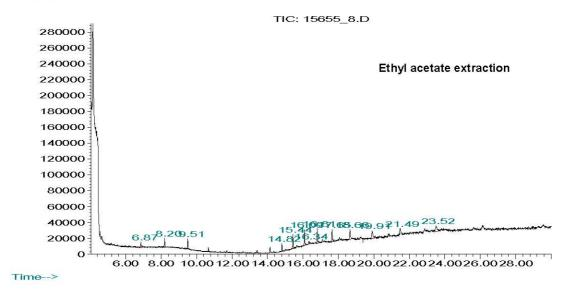


Retention Time (Min)	Area %	NIST Library Match	CAS no	% match
17.51	100	Cyclotrisiloxane, hexamethyl-	000541-05-9	47

Figure 24 - 15655-8 GC-MS Chromatogram + NIST Library Search Report

LGCNW15655 Page 31 of 42

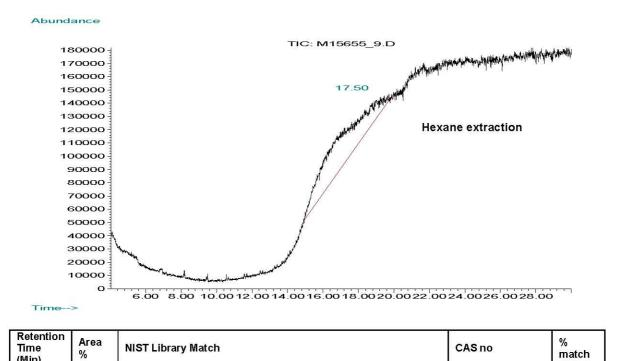




Retention Time (Min)	Area %	NIST Library Match	CAS no	% match
6.86	4.69	Cyclotetrasiloxane, octamethyl-	000556-67-2	22
8.20	4.93	Cyclopentasiloxane, decamethyl-	000541-02-6	35
9.50	5.02	Cyclohexasiloxane, dodecamethyl-	000540-97-6	35
14.82	4.14	Tetrasiloxane, decamethyl-	000141-62-8	37
15.44	7.80	1,1,1,3,5,5,5-Heptamethyltrisiloxa	001873-88-7	28
16.09	10.71	1,1,1,3,5,5,5-Heptamethyltrisiloxa	001873-88-7	40
16.35	2.32	Cyclotrisiloxane, hexamethyl-	000541-05-9	47
16.81	11.84	Tetrasiloxane, decamethyl-	000141-62-8	50
17.65	10.04	Tetrasiloxane, decamethyl-	000141-62-8	47
18.66	9.50	Tetrasiloxane, decamethyl-	000141-62-8	47
19.91	10.07	Cyclotrisiloxane, hexamethyl-	000541-05-9	50
21.48	7.54	Cyclotrisiloxane, hexamethyl-	000541-05-9	
23.51	11.41	Cyclotrisiloxane, hexamethyl-	000541-05-9	58

Figure 25 - 15655-8 GC-MS Chromatogram + NIST Library Search Report

LGCNW15655 Page 32 of 42



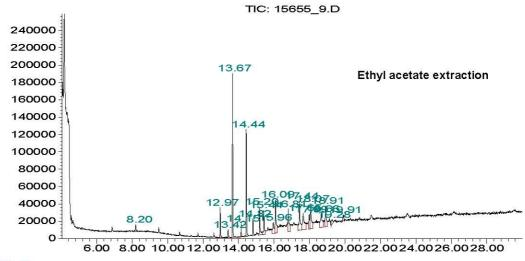
 (Min)
 %
 NIST Elibrary Match
 CASTIO
 match

 17.51
 100
 Cyclotrisiloxane, hexamethyl 000541-05-9
 46

Figure 26 - 15655-9 GC-MS Chromatogram + NIST Library Search Report

LGCNW15655 Page 33 of 42

Abundance

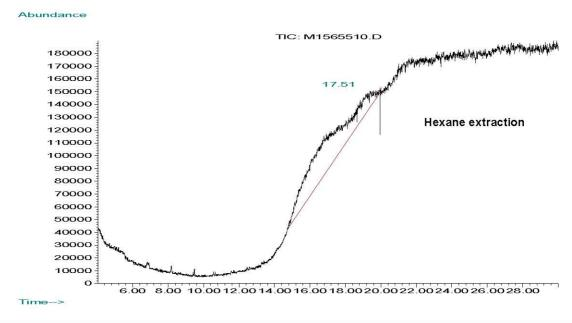


me	

Retention Time (Min)	Area %	NIST Library Match	CAS no	% match
8.20	1.11	Cyclopentasiloxane, decamethyl-	000541-02-6	9
12.98	3.02	2,2'-Bipyridine	000366-18-7	9
13.43	0.77	Benzeneacetic acid, .alphaoxo-,	055517-36-7	9
13.67	16.83	Glycine, N-(2-methoxybenzoyl)-, me	027796-49-2	28
14.15	1.37	Mercaptoacetic acid, bis(trimethyl	006398-62-5	28
14.45	11.65	Thymol	000089-83-8	40
14.82	2.01	3-Isopropoxy-1,1,1,7,7,7-hexamethy	071579-69-6	47
15.20	4.37	Benzamide, N-(1,1-dimethylethyl)-4	019486-73-8	47
15.44	3.83	1,1,1,3,5,5,5-Heptamethyltrisiloxa	001873-88-7	37
15.96	3.62	Silane, trimethyl[5-methyl-2-(1-me	055012-80-1	37
16.09	10.71	Tetrasiloxane, decamethyl-	000141-62-8	43
16.81	5.71	Tetrasiloxane, decamethyl-	000141-62-8	47
17.45	7.27	1H-Indole, 5-methyl-2-phenyl-	013228-36-9	35
17.65	7.52	Tetrasiloxane, decamethyl-	000141-62-8	47
17.99	3.31	Tetrasiloxane, decamethyl-	000141-62-8	46
18.08	6.82	1,2-Benzisothiazole-3-propanoic ac	050565-45-2	43
18.66	6.18	Tetrasiloxane, decamethyl-	000141-62-8	43
18.91	5.26	1,2-Benzisothiazole-3-propanoic ac	050565-45-2	47
19.28	1.93	Cyclotrisiloxane, hexamethyl-	000541-05-9	53
19.91	10.07	Cyclotrisiloxane, hexamethyl-	000541-05-9	52

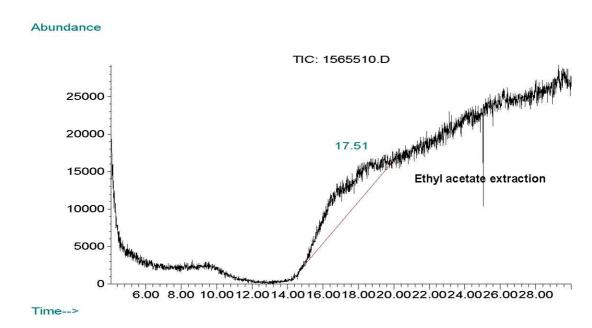
Figure 27 - 15655-9 GC-MS Chromatogram + NIST Library Search Report

LGCNW15655 Page 34 of 42



Retention Time (Min)	Area %	NIST Library Match	CAS no	% match
17.51	100	Cyclotrisiloxane, hexamethyl-	000541-05-9	49

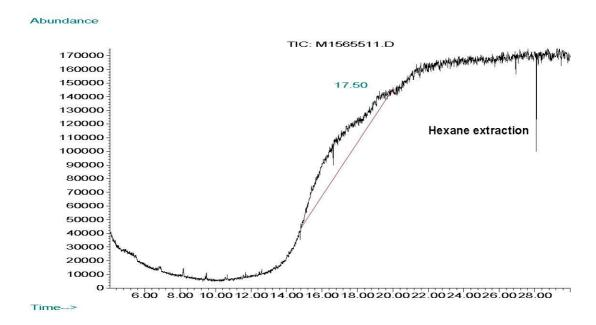
Figure 28 - 15655-10 GC-MS Chromatogram + NIST Library Search Report



Retention Time (Min)	Area %	NIST Library Match	CAS no	% match
17.51	100	Cyclotrisiloxane, hexamethyl-	000541-05-9	53

Figure 29 - 15655-10 GC-MS Chromatogram + NIST Library Search Report

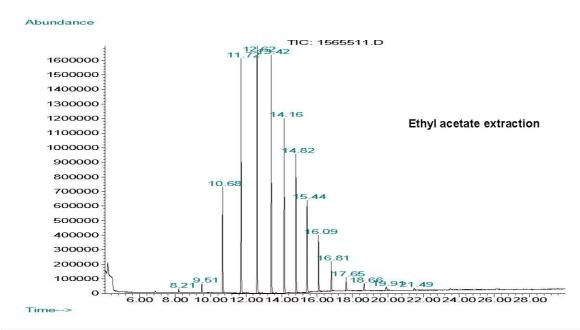
LGCNW15655 Page 35 of 42



Retention Time (Min)	Area %	NIST Library Match	CAS no	% match
17.51	100	Cyclotrisiloxane, hexamethyl-	000541-05-9	49

Figure 30 - 15655-11 GC-MS Chromatogram+ NIST Library Search Report

LGCNW15655 Page 36 of 42



Retention Time (Min)	Area %	NIST Library Match	CAS no	% match
8.21	0.31	Cyclopentasiloxane, decamethyl-	000541-02-6	47
9.51	0.65	Cyclohexasiloxane, dodecamethyl-	000540-97-6	91
10.68	7.68	Trisiloxane, 1,1,1,5,5,5-hexamethy	003555-47-3	47
11.72	16.58	Tris(trimethylsilyl)borate	004325-85-3	22
12.61	18.18	1,1,1,5,7,7,7-Heptamethyl-3,3-bis(038147-00-1	50
13.42	16.28	3-Isopropoxy-1,1,1,7,7,7-hexamethy	071579-69-6	40
14.15	12.79	1-Monolinoleoylglycerol trimethyls	054284-45-6	30
14.82	9.39	1,1,1,5,7,7,7-Heptamethyl-3,3-bis(038147-00-1	64
15.44	1.97	3-Isopropoxy-1,1,1,7,7,7-hexamethy	071579-69-6	45
16.09	4.78	9,12,15-Octadecatrienoic acid, 2,3	055521-22-7	43
16.81	2.51	3-Isopropoxy-1,1,1,7,7,7-hexamethy	071579-69-6	45
17.65	1.49	1-Monolinoleoylglycerol trimethyls	054284-45-6	64
18.66	1.814	Tetrasiloxane, decamethyl-	000141-62-8	35
19.91	0.71	Tetrasiloxane, decamethyl-	000141-62-8	43
21.49	3.21	Tetrasiloxane, decamethyl-	000141-62-8	50

Figure 31 - 15655-11 GC-MS Chromatogram+ NIST Library Search Report

LGCNW15655 Page 37 of 42

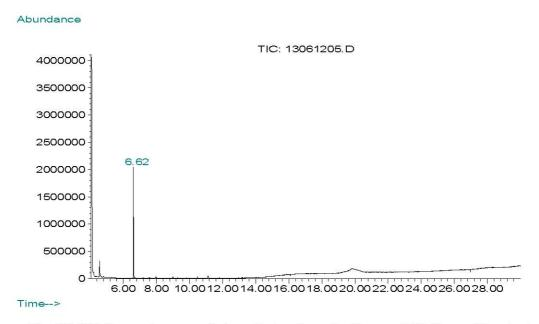


Figure 32 - GC-MS Chromatogram - Octamethylcyclopentasiloxane [D4] 20ppm Standard

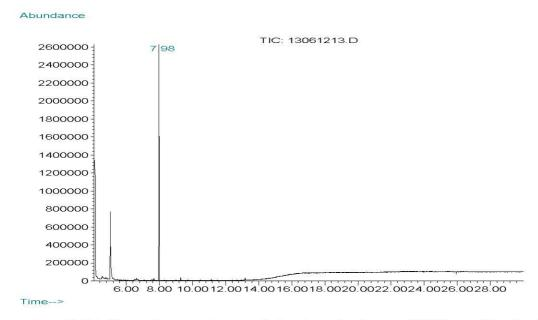


Figure 33 - GC-MS Chromatogram - Decamethylcyclopentasiloxane [D5] 20ppm Standard

LGCNW15655 Page 38 of 42

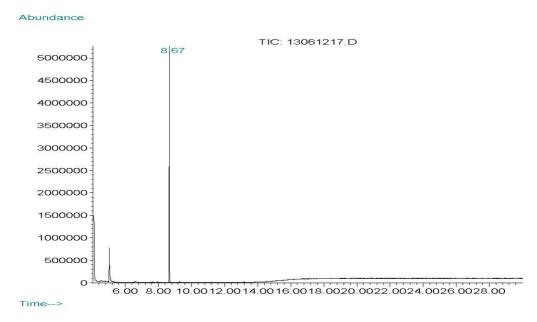


Figure 34 - GC-MS Chromatogram - Dodecamethylpentasiloxane [D6] 20ppm Standard

LGCNW15655 Page 39 of 42

Summary of Results (ppm)

results<0.05ppm not reported

>1ppm in bold

Sample:	15655-1A	15656-1B	15657-2A	15658-2B	15659-3A	15660-3B	15661-4A	15662-4B	15663-5A	15664-5B
	PIP_IMGHC- TX-H-270	PIP_IMGHC- TX-H-270	PIP_IMGHC- TX-H-130	PIP_IMGHC- TX-H-130	PIP_IMGHC- TX-S-225	PIP_IMGHC- TX-S-225	PIP_IMGHC- TX-H-270	PIP_IMGHC- TX-H-270	PIP_IMGHC- TX-H-130	PIP_IMGH(TX-H-130
Mg										1.31
K										2.36
Ti					0.11	0.08				0.16
Cr				0.18	1.50	1.64	0.26		0.13	0.27
Mn					0.18					
Fe				10.08	52.56	15.71	5.05		14.86	8.24
Co					0.13	0.05	0.10			0.05
Ni	0.09			0.17	1.16	0.62	0.24		0.17	0.31
Cu				0.06	0.15	0.10	0.13			0.06
Ga				0.06						
Se							0.11			
Sn				0.68	0.5	0.35	0.66		0.14	0.45
Cs	0.39	0.37	0.20	0.22	0.11	0.11	0.36			
Ва				0.56	0.30	0.12	0.07			
Pt	0.15	0.16	0.18	0.2	0.07	0.1	0.12	0.13	0.25	0.25
Au	2.16	3.03	2.69	2.02	2.41	1.99	1.82	1.25	2.00	1.61
Pb					0.97		0.06			

Table 4 – ICP-MS Results Summary [Note: All other elements <0.05ppm]

LGCNW15655 Page 40 of 42

Sample:	15665-6A	15666-7A	15667-8A	15668-9A	15669-10A	15670-11A
U-sorth					Section (Proposition Inc.)	
Mg					0.90	
K			3.51	1.40	0.09	14.81
Ti						
Cr	0.42	0.42	0.41	1.10	0.28	0.84
Mn	0.15					0.12
Fe	10.54	11.15	9.71	18.19	10.54	25.20
Co	0.04	0.06		0.05		0.07
Ni	0.08	0.49	0.90	0.38	0.09	1.50
Cu	0.20			4	0.07	0.21
Ga						
Se						
Sn	1.25	0.45	0.39	0.32	0.27	1.6
Cs						
Ва	0.41	0.16		0.09		0.29
Pt	3.49	3.67	3.76	2.51	0.39	0.79
Au	1.29	1.01	1.01	0.93	0.38	0.58
Pb				0.91		4.29

Table 4 (cont)
[Note: All other elements <0.05ppm]

Page 41 of 42 LGCNW15655

6.4 Standard Operating Procedures Used

LGC/SOP/VS/NW/10 - Infrared Spectroscopy General Procedures and Interpretation LGC/SOP/VS/NW/12 - Operation of Nicolet Fourier Transform Infrared Spectrometers LGC/SOP/VS/NW/18 - Use of Attenuated Total Reflection Units

SOP/CHROM/NW/73 - Operation and use of Hewlett Packard GC/MS

LGC/SOP/EA/NW/80 v6 - Operation of the Agilent 7500ce ICP-MS
LGC/SOP/EA/NW/85 v3 - Semi-Quantitative Analysis using the Agilent 7500ce ICP-MSINS/A1-0014 Procedure for Acid Digestion using Microwave Energy

6.5 Records

Analyst name:	Record book:	Technique:
	LGCNW/576	FTIR
	LGCNW/546	GC-MS
	LGCNW/634	ICP-MS

LGCNW15655 Page 42 of 42