

# State of the Nation 2014: Social Mobility and Child Poverty in Great Britain

Report Summary

October 2014



#### The Social Mobility & Child Poverty Commission

#### What is the Commission?

The Social Mobility and Child Poverty Commission is an advisory non-departmental public body established under the Child Poverty Act 2010 (as amended by the Welfare Reform Act 2012) with a remit to monitor the progress of the Government and others on child poverty and social mobility. It is made up of ten Commissioners and is supported by a small secretariat.

#### Who is in the Commission?



Chair The Rt Hon Alan Milburn



Deputy Chair The Rt Hon Baroness Gillian Shephard

**Commissioner** Tom Attwood **Commissioner**Paul Cleal

**Commissioner** *Anne Marie Carrie* 

**Commissioner** Christian Guy

**Commissioner**David Johnston

Commissioner Catriona Williams OBE (Wales) Commissioner
Douglas Hamilton
(Scotland)

**Commissioner**Paul Gregg

#### What is the role of the Commission?

#### Monitoring

Progress on tackling child poverty and improving scoial mobility, including implementation of the 2020 child poverty

#### Describing

The implementation of the Scotland & Welsh strategies

#### **Advice**

Providing published advice to ministers on matters relating to social mobility & child poverty

#### Advocacy

Undertaking social mobility advocacy

#### **The 2014 Annual Report**

This is a summary of the second State of the Nation report for the Commission. Each year the Commission sets out its views on the progress made towards improving social mobility and tackling child poverty. To see the full 2014 report, please visit www.gov.uk/smcpc

# 2015 marks a cross roads...

# ... We see three roads open to the next government:

#### Continue...

... with the current confusion where noble ambitions are not complemented by consist or clear policies

Accept defeat...
... progress will not be made,
poverty will rise and mobility will fall

Reset ambitions...
... as a whole nation in light of the current circumstances


# The Commission favours this option

- ✓ Define clear objectives and timescales
- ✓ Align resources and policies
- ✓ Mobilise the whole nation



# What is the 2020 challenge?

"... to prevent Britain becoming a permanently divided society and ensure there is a social recovery alongside the economic recovery.."



# The Commission makes 12 key recommendations...

- 1. Supplement the existing **child poverty targets** with new measures to give a more rounded picture of poverty and publish a new timescale for achieving them;
- 2. Ensure that welfare reforms and fiscal policies **protect the working poor from the impact of austerity**, including by empowering the Office for Budget Responsibility to report on each Budget's impact on poverty and mobility;

#### The Early Years

- 3. New focus in the early years on ensuring children are **school ready at age five**, with 85 per cent of children school ready by 2020 and all by 2025;
- 4. A **national parenting campaign** to be launched to help more parents become excellent parents, funded by removing childcare tax breaks from families where at least one parent earns over £100,000 per year

#### **The School Years**

- **5. Higher pay to get the best teachers into the worst schools** in deprived areas of the county through a new Teachers' Pay Premium and new pay grades commissioned from the Teachers Pay Review Body
- **6. End illiteracy and innumeracy** among primary school leavers by 2025 and a new focus on quality careers advice, character development & extra curricular activity in secondary
- 7. Closing the attainment gap between poorer and better-off children to be a priority for all schools so that by 2020 more than half of children entitled to free school meals are achieving five good GCSEs rising to two-thirds by 2025;



# Moving into the World of Work

8. Long-term youth unemployment to be ended by 2020 through a package of measures including half of all larger workplaces providing apprenticeships and a new Day One support service to help unemployed young people straight back into work or education;



## Moving up the income ladder

- 9. Britain to become **a Living Wage country** by 2025 at the latest, underpinned by a new national pay progression strategy and an expanded role for the Low Pay Commission;
- 10. More shared ownership options for young people to get on the **housing** ladder and longer-term tenancies to become the norm for families with children in the private rented sector;



## Accessing the top universities and jobs

- 11. Universities to use the removal of the student numbers cap to significantly **close the**access gap so that by 2020 they are aiming to admit 5,000 more students from a free schools meals background, with Russell Group universities aiming to admit 3,000 more state school students who have the grades but currently do not get the places;
- **12.Unpaid internships to be ended** through legislation if necessary by 2020.

... to help the whole of society rise to the 2020 challenge...



# How are we faring against the 2020 challenge?



# Despite the return of economic growth, Britain still faces becoming a permanently divided nation

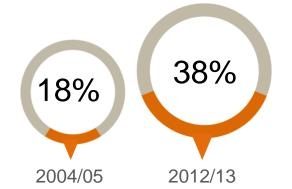


Relative poverty was at a 30 year low in 2012/13

Austerity is halfway through

GDP growth of 3.2 per cent in last year

Overall GCSE attainment improving for children eligible for free school meals (FSM):



Unemployment is now 6.2%

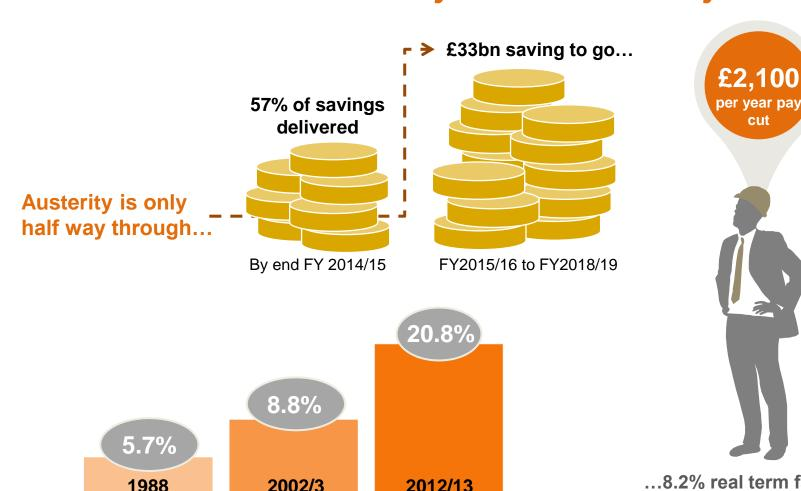


Falling unemployment rates



# But there's still a long way to go...

## Economic recovery ≠ social recovery



Proportion of families with children renting private accommodation in England

...8.2% real term fall in average weekly earnings since April





1 in 6 children are still in relative poverty...

...Even world beating performance on employment levels, hours and wages won't enable the child poverty targets to be hit....



# The Commission makes two recommendations to set the right conditions for a social recovery

# 1. Supplement existing child poverty targets

It's time for the UK Government to come clean, reset its ambitions and develop a credible plan to achieve them

#### The Commission expects to see:

- New measures to supplement current targets
- ✓ Clear objectives and new timescales
- ✓ A step-by-step plan to achieve the targets
- ✓ Align resources and policies accordingly
- ✓ Mobilise society government can't do it alone



# 2. Protect the working poor from the impact of austerity

Austerity is only half way through and there's not a plan in place to ensure the working poor are not adversely affected by future cuts

#### The Commission expects to see...

- ✓ All political parties to come forward with a clear set of plans before the election next year for what they will cut and how they will avoid negative impacts on social mobility and child poverty
- ✓ UK Government give the Office for Budget Responsibility a new role to report on the poverty and social mobility impacts of Budgets and stop protecting wealthy pensioners from austerity



Closing the gap in 'school readiness' is crucial given its strong impact on future life chances...

# Despite some progress...

Universal credit supporting eligible families with childcare costs UC 85% support on childcare costs for 'Two year old offer' being eligible families 40% of poorest 2 year rolled out in England olds to receive funded childcare places

Early Years Pupil Premium extended to all disadvantaged three- and fouryear-olds from April 2015



# The Early Years

## Challenges remain...

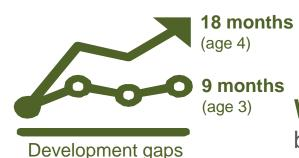


2 in 3
Proportion of 5 year olds eligible for FSM not school ready



**Parenting** has a bigger influence on a child's life chances in the early years than education, wealth or class





Wide development gaps remain between the most and least disadvantaged pupils

... This matters because school readiness at age five has a strong impact on future educational attainment and life chances



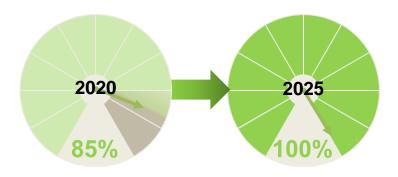
# The Early Years



The Commission expects to see progress on ensuring all children are school ready at the age of 5...

#### We recommend

A new focus on ensuring all children are school ready at age 5



**Targets:** 85% of children school ready by 2020 and *all* by 2025



Launching a national parenting campaign funded by removing childcare tax breaks from families where at least one parent earns over £100,000



Raising the attainment of disadvantaged children and closing the gap between them and other children must be a priority for the whole of society


## Despite some progress...

**Improving GCSE attainment** for children eligible for FSM between 2005 and 2013



Twice as many poor children are achieving the basics at GCSEs as in 2005.

Equivalent to the cost of 5 full time teachers



£200,000/year more funding for secondary schools with an average number of pupils eligible for FSM

The Pupil Premium - greater freedoms for head teachers and targeted funding for deprived children from poorer backgrounds

**School quality improving** in deprived areas (Ofsted 2014)

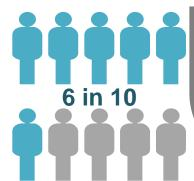


## The School Years



## Challenges remain...

The most disadvantaged are still far more likely to fail to achieve 5 good GCSEs than other children



A majority of poor children don't achieve the basics at GCSE

# Our analysis shows...

Attainment gaps are closing very slowly down only 1.6 percentage points (since 2005)

**Teacher quality variations -** The impact of good teaching for disadvantaged pupils is the equivalent to 1 years learning



Average-ability children from wealthy families on average overtake high-ability children from poor families by the time they sit their GCSEs

... This matters because those with a low level of educational attainment are 4x as likely to be in poverty than those with a high level....




The Commission expects to see progress on improving the attainment of disadvantaged pupils...

#### We recommend

Higher pay to get the best teachers into the most challenging schools in deprived areas, including through piloting a new Teachers' Pay Premium for 2,000 teachers



95% of 11 year olds to be achieving good enough grades in English and maths to put them on track for achieving 5 good GCSEs



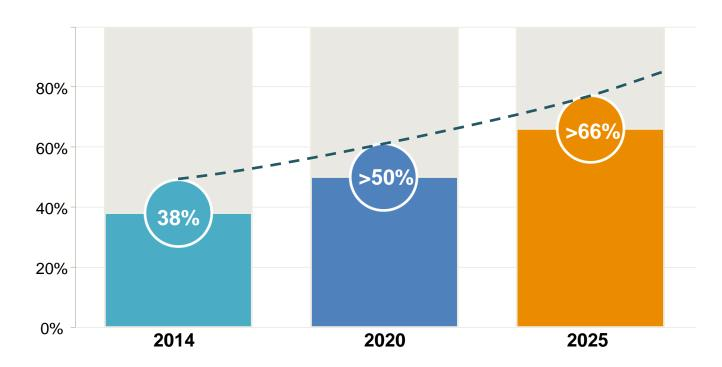
End illiteracy and innumeracy by 2025 for primary schools leavers and a new focus on careers advice, character development and extra curricular activity in secondary schools



... and also on closing the attainment gap

# We recommend

7 Setting a target to close half the attainment gap between poor children and others by 2025, with two thirds of poor children getting good GCSEs





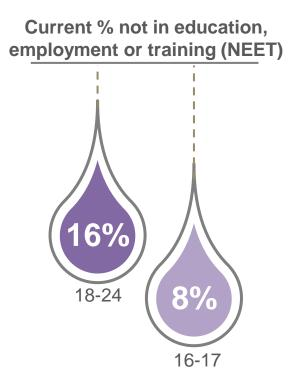
There's a lack of a plan to prepare our young people for the world of work and support to help them through this complex transition

#### Despite some progress...

7% increase in 'Good' or 'Outstanding' (2011/12 – 12/13)

Improving quality of further education colleges

Fallen 200,000 to Sept 2014 (16-24 year olds) Unemployment has fallen for young people



Fewer young people not in education or work



# Moving to the World of Work





Our young people leave school unprepared for work. Disadvantaged young people are over twice as likely to be unemployed or inactive



## Our analysis shows...

**Long-term youth unemployment (>1 years)** is still double the level before the recession



**Enough long term youth** unemployed to fill Wembley two and a half times



**Apprenticeships** are not widely offered by employers



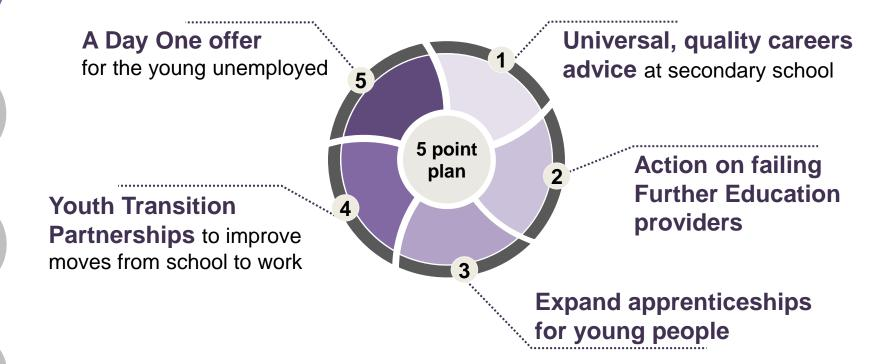
impacted by the recession and are not faring as well in the economic recovery.



The Commission expects to see a plan to end youth unemployment by devolving responsibility to local areas and providing school leavers with more options...

#### We recommend

**8** Long term youth unemployment to be ended by 2020 through a package of measures:





# Moving up the income ladder



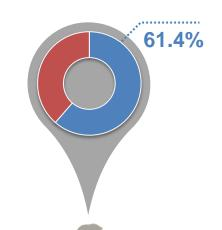
Radical action is required to stop Britain becoming a permanently divided country as low income families begin to be affected by welfare cuts and earnings continue to fall in real terms

# Despite some progress...

1.3 per cent real terms increase in National Minimum Wage in 2014

Still 3.5 per cent lower in real terms than 2009 and far behind the Living Wage (£7.65)







Increased parental employment especially for lone parents

At an all time low

Fewer children in workless households

Lone parent employment at record high



# Moving up the income ladder



2010 – 2020 is set to be the first decade with a rise in absolute poverty since records began in the early 1960s

Despite the fall in relative poverty...



...children still live in absolute poverty (an increase since 2010/11)

Our analysis shows...



5 Million Britons are stuck in low pay

(<£7.50 an hour)

£40/week

fall in average weekly earnings since April 2009

1/4 in low pay are stuck for >decade

# Fiscal consolidation & social security

**cuts** will reduce incomes for low income families, including those that work



... This matters because the ability of the state to do the heavy lifting of raising incomes via tax credits has come to an end. However, chronic low pay makes it hard for parents to work their own way out of poverty...



#### Living Wage: who's missing out? Of those earning below the Living Wage... 74% of these 56% are in work in elementary elementary work occupations, sales and 61% are customer services or personal services women 100 59% 50 14% work part time 86% work in work in 0 **Public Private Sector Sector**



The Commission expects to see progress on helping more parents move into work to raise their earnings. The tax and benefits system should maximise poverty reduction...

#### We recommend

Britain to become a Living Wage country by 2025 at the latest, underpinned by a new national pay progression strategy and an expanded role for the Low Pay Commission

900 companies

are currently
accredited Living
Wage employers

**7**.65/hour

Home ownership for <25 year olds has halved in past 20 years



10 More housing options to help young people get on the housing ladder and longer-term tenancies to become the norm for families with children in the private rented sector





Britain is still deeply elitist: the opportunity to attend university and progress into a professional job is itself still too exclusive

# Despite some progress...

40% of young English people entering higher education –a record number

Entry rates for poor children up 8% in 2012, from 11.6% to 12.5%

£735 million invested in widening participation

By 2020, there will be...

100,000 more university places
2 million more professional jobs

An opportunity for social mobility?





# Accessing the top universities & jobs



Access to the top universities and jobs, regardless of ability, is still the reserve of the few

Most advantaged
6 x more likely to go to university...



# Our analysis shows...


**Access to university** – particularly the elite institutions is still too exclusive

Non-graduate routes are limited - only 2% of apprenticeships are Higher Level

Top employers recruit from a too-narrow a talent pool

#### ...This matters because

the most talented in our society are not getting equal opportunities to access the top, which is disproportionately dominated by the most advantaged Top employers recruit from an average of only 20 out of >115 universities







The Commission expect to see progress in ensuring the brightest and best from every background can progress to the top jobs and universities

#### We recommend:

1 1 End unpaid internships by 2020 through legislation if necessary

Over a quarter of employers use unpaid interns

82% of these think interns' contributions to the workplace are "essential"

- 12 Close the university access gap by using the removal of the student numbers
  - ➤By 2020 all universities should aim to admit 5,000 more students from a FSM backgrounds
  - ➤ And Russell Group universities should aim to admit 3,000 more state school students and 1,400 more working class students

# Focus on: Scotland

Scotland has lost its place as the country with the lowest levels of child poverty...



19%

of Scottish children are in **relative poverty**.

That's 180,000 children, 30,000 more than the year before

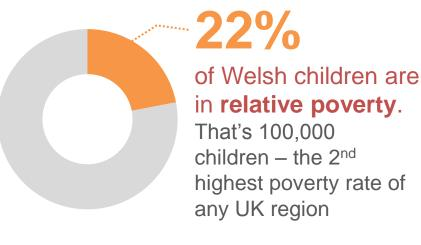
20%

of Scottish children in **absolute poverty**. That's 200,000 children, a jump up from 170,000 the year before

...the outlook for poverty is not encouraging, with the Institute for Fiscal Studies projecting significant increases of an additional 50,000 children in relative poverty by 2020

# Focus on: Wales Wales has some of child poverty...

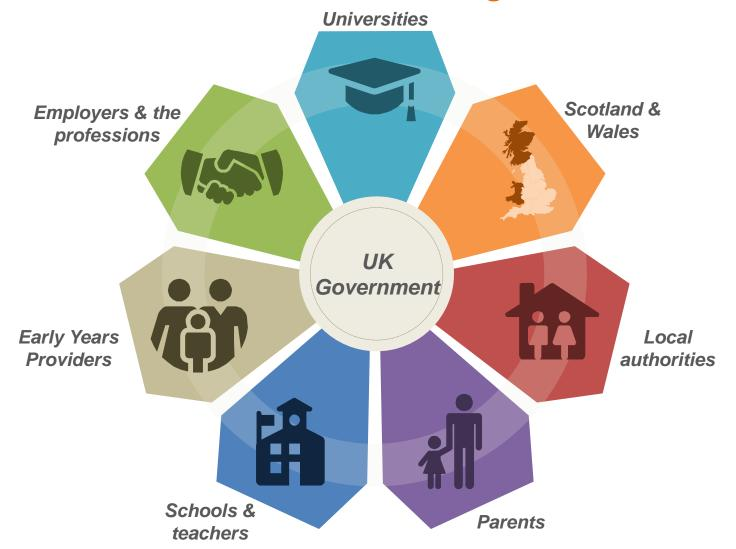
Wales has some of the local areas with the highest levels of child poverty...



of Welsh children are in absolute poverty

...and as with Scotland, the outlook for poverty is not encouraging, with the Institute of Fiscal Studies projecting significant increases by 2020 - perhaps as much as 15%

# The next UK Government should break from the approaches of the past in order to meet the 2020 challenge...



...and mobilise employers, educators, councils charities and parents to action

#### References

#### Slide 7

- Department for Work and Pensions, HBAI 1994/95 2012/13, 2014
- · Institute for Fiscal Studies, Green Budget, 2014
- · Department for Education, GCSE results by pupil characteristics, 2014
- Office for National Statistics, Labour Market Statistics, 2014

#### Slide 8

- Institute for Fiscal Studies, Green Budget, 2014
- · Department for Communities and Local Government, English Housing Survey Table FT1241, 2014
- Office for National Statistics, Labour Market Statistics, August 2014

#### Slide 9

- Department for Work and Pensions, HBAI 1994/95 2012/13, 2014
- SMCPC, Understanding the parental employment scenarios necessary to meet the 2020 child poverty targets, 2014

#### Slide 12

- HM Treasury, Budget 2014, Improving the Quality and Range of Education and the Childcare form Birth to Five years (https://www.gov.uk/government/news/millions-of-parents-to-get-help-with-childcare-costs)
- · https://www.gov.uk/free-early-education
- DfE, Early Years Pupils Premium and Funding for two-year-olds, 2014 (https://www.gov.uk/government/consultations/early-years-pupil-premium-and-funding-for-2-year-olds)

#### Slide 13

- DfE, Early Years Foundation Stage Profile by Pupils Characteristics, England 2013 (https://www.gov.uk/government/statistics/eyfsp-attainment-by-pupil-characteristics-2013)
- · Sutton Trust, Baby Bonds, 2014
- The Sutton Trust, Sound Foundations: A Review of the research evidence on Quality if Early Childhood Education Care for Children Under three, 2014
- The Sutton Trust, Poorer Toddlers need well Educated Nursery Teachers, 2012

#### Slide 14

- Department of Education, Sylva, K, The Effective Provision of pre-school (EPPE) project: findings from preschool to end of KS1, 2004 (Based upon Five to thrive: Kate Cairns
  Associates)
- DfE, Early Years Foundation Stage Profile by Pupils Characteristics, England 2013 (SMCPC analysis)

#### Slide 15

- · Department for Education, GCSE and Equivalent Attainment by Pupil Characteristics, various years
- · Ofsted, The Pupil Premium: An Update, 2014
- Ofsted, Data View, March 2014

#### Slide 17

- Department for Education, GCSE and Equivalent Attainment by Pupil Characteristics, 2014
- DfE, Key Stage 4 data releases, various years
- Social Mobility and Child Poverty Commission, Progress Made by High Achieving Children from Disadvantaged Backgrounds, 2014
- Sutton Trust, Improving the impact of teachers on pupil attainment in the UK, 2011 p2
- ONS, Intergenerational transmission of disadvantage in the UK & EU, 2014

#### References

#### Slide 19

- Ofsted, The report of Her Majesty's Chief Inspector of Education, Children's Services and Skills: Further education and skills, 2014)
- Office for National Statistics, Labour Market Statistics, 2014
- Department for Education, NEET Quarterly Brief, April to June 2014, 2014

#### Slide 20

- Department for Business Innovation and Skills, BIS performance indicators. Participation in employment % of 18-24 year olds not in full-time education who are inactive or unemployed, by social background using father's occupational group, 2014
- · Office for National Statistics, Labour Market Statistics, 2014
- UKCES, Employer Perspectives Survey 2012, 2013

#### Slide 22

Reference: Office for National Statistics, Working and Workless Households, 4th Quarter, 2004 to 2013: Table K

#### Slide 23

- Department for Work and Pensions, Households Below Average Income 2012/13, 2014
- Resolution Foundation, Low Pay Britain 2013, 2013
- Office for National Statistics, Labour Market Statistics, August 2014

#### Slide 24

Resolution Foundation, Low Pay Britain 2013, 2013

#### Slide 25

- · The Low Pay Commission, National Minimum Wage Report, 2014
- Department for Communities and Local Government, English Housing Survey, 2014

#### Slide 26

- UCAS, 2013 Application Cycle End of Year Report,: UCAS Analysis and Research, 2013
- HEFCE and OFFA, National strategy for access and student success in higher education, 2014
- Coleman, R., and Bekhradnia, B., Higher Education Supply and Demand to 2020, 2011
- UKCES, Working Futures 2012–2022, Evidence Report 83, 2014

#### Slide 27

- OFFA, Trends in young participation by student background and selectivity of institution, 2014
- BIS, FE data library: apprenticeships Apprenticeship Programme Starts by Region, Level and Age (2005/06 to 2013/14 in-year estimates), 2014
- · High Fliers Research, The Graduate Market in 2014, 2014

#### Slide 28

Intern Aware, Call for Evidence Submission, 2014

#### Slide 30

- The Scottish Government, Poverty and Income Inequality in Scotland: 2012/13, 2014
- Institute for Fiscal Studies, Child and working-age poverty in Northern Ireland over the next decade: an update, 2014

#### Slide 31

- Commission calculation based on IFS figures relative poverty in 2013 20.5% vs 23.4% in 2020; absolute 23.1% vs 27% in 2020
- Institute for Fiscal Studies, Child and Working-Age Poverty in Northern Ireland from 2010 to 2020, 2013

Commission Child Poverty Social Mobility &

